

Product Catalog 2021

Table of Contents

New Items4-5	Lances continued	Hoses continued
_	Temperature Gauge32	3/8" 3000 PSI6
About Us6-8	Lance Bender32	3/8" 4000 PSI6
	Nozzle Holder32	3/8" 4000 PSI Smooth6
Spray Guns	ST-2 Lance Insulator 32	3/8" 4000 PSI "Jumper".6
ST-60113	ST-009 Lance Handles32	3/8" Super Tuff Cover6
ST-601C13	ST-9 & 9H Vented Grips33	3/8" 6000 PSI "Jumper".6
ST-601 Weep13	Lance Holder Mount33	3/8" 6000 PSI6
Lance Bracket Kit13	Lance Holder33 Flex Wand33	3/8" 7200 PSI
ST-81014	ST-85 Push/Pull34	1/2" 4000 PSI6 1/2" 6000 PSI6
ST-810 P.O.M14	ST-357 Twin Turbo 34	Suttner Superballs6
ST-810 Weep14	ST-456 Twin Turbo 35	Hose Bend Protectors 6
ST-110014	ST-450 Twin Turbo 35	Protective Hose Sleeve6
ST-1100 Weep15	ST-53 Dual36	Hose Hanger6
ST-1200B Wash Down15 ST-1200S Wash Down15	ST-53.2 Dual36	Private Label Hose6
ST-12003 Wash Down15	ST-54 Dual37	
ST-1500C16	ST-54.2 Dual38	Foam Chart70-7
ST-1500C10 ST-1500H16	ST-154 Dual38	Foaming Injectors
ST-1500110 ST-1500 Stainless16	S.S. Longcast39	ST-160 Chemical7
ST-1500 Staffless10 ST-1500 Weep16	Underbody Lance39	ST-160M Chemical7
ST-200017	,	Universal Foam Kit7
ST-201217	Nozzles	ST-160.2 Chemical7
ST-2300 Weep17	Quick Connect42	ST-160.3 Chemical7
ST-230518	Econ. Quick Connect 42	ST-160.3A Chemical7
ST-2305 Kew Coupler18	QC Nozzle Set43	ST-164 Chemical7
ST-231519	1/8" MPT43	ST-164A Chemical7
ST-260519	1/4" MPT44	ST-166 Dual Chemical8
ST-2605F19	1/4" FPT44	ST-166M Dual Chemical.8
ST-262020	1/4" MPT Veejet45	ST-167 Chemical8
ST-2620F20	ST-004 Nozzle Protect45	ST-167M Chemical8
ST-2635 Industrial20	ST-10 Nozzle Protectors46	ST-168 Chemical8
ST-270021	ST-11 Nozzle Protectors46	ST-168M Chemical8
ST-271521	ST-330 Adjust. Nozzles46	Dosing Nozzles8
ST-272022	Turbo Nozz. Strainers 47	Foamers
ST-2720F22	ST-415 Turbo	
ST-275022	ST-357 Turbo	ST-73 Foamer8 ST-73H Foamer8
ST-3225 Inline23	ST-358 SS Turbo49 ST-456 Turbo50	ST-75 Foam Nozzle8
ST-3240 Hydro-Ex 23	ST-456 Turbo50	ST-175 Foam Lance8
ST-330023	ST-457 Turbo	ST-75S Foam Nozzle8
ST-350023	1/2" No Cover Turbo51	ST-75 Long Range Noz9
ST-360024	Turbo Nozzle Covers51	Turbo Foam Brush9
ST-4000 Steam24	ST-458 Turba52	ST-76 Foam Blaster9
ST-510 Soft Wash24 ST-860D Steam25	ST-458 Hydro-Ex52	ST-176 Foam Lance9
SA-3240 Hydro-Ex25	ST-458H Turbo53	ST-72 Foam Lance9
Kew Adapter25	ST-559 Turbo53	ST-72F Foam Lance9
Shoulder Support26	Static Hydro-Ex 54	
Gun/Lance Assemblies26	ST-51N Adjustable54	Foam Spray Guns
	ST-52 Pressure Reg55	ST-2605F9
Lances	ST-56 Roll-Over55	ST-2620F9
ST-00128	ST-58 CHG Over Valve55	ST-2620F w/ Lance9
ST-002 Molded Grip28	Adjustable Washjet 55	ST-2720F9
ST-00329	Multi-Reg56	ST-3225 Inline9
ST-007 Molded Grip29	110000	Forming Accessorie
ST-009L Vented Grip 30	Hoses	Foaming Accessorie ST-3100 Coup. & Plugs9
ST-29 Molded Grip30	Water Supply58	Reducing Bushing9
ST-129 Molded Grip30	Consumer	
ST-360031	1/4" 3000 PSI Blue59	Double Nipples9 Reducing Nipple9
Coated Hydro-Ex 31	5/16" 4000 PSI60	ST-32 Strainer9
1/2" Hydro Excavation31	5/16" 5800 PSI60	ST-161 Metering Valve9
1/2" Lance Side Handle31	5/16" 6000 PSI61	ST-161 Stop Nut


Table of Contents

Foam Access, continued	Connections continued	Accessories continued
Two Component Inlet98	ST-740 Screw Coup126	Adjustable Boom 147
Nylon Hose98	ST-741 Screw Nipples126	Washer Parts Display 148
Try terr treserming	Break Away Fittings126	Washer Fares Bispia, 110
Sanitizing &	Adapter Bushings127	Higher PSI
Disinfecting	Bayonet Adapter 1/4"F127	ST-2750 Spray Gun 150
		ST-3600 Spray Gun 150
ST-78 Fogging Nozzle100	Bayonet Plug 1/4"F127	ST-001 Lance 150
ST-83 Fogger100	Flow Switches	ST-002 Molded Grip 151
Sewer Hoses	ST-5 Flow Switches129	ST-3600 Lances 151
1/8" 4800 PSI Black102	ST-505 Flow Switch129	ST-154 Dual Lances 151
3/16" 4800 PSI Black102	ST-6 Flow Switch130	ST-559 Turbo Nozzles 152
Wire Braid Rubber103	ST-7 Flow Switch130	
Textile Braid Thermo 103	31-7 FIOW SWILCH130	ST-40 Screw Coupling 152
	Pressure Switch	ST-41 Screw Coupling 152
3/8" 4000 PSI Black104	ST-7.1 Pressure Switch130	ST-740 Screw Coupling153
1/2" 4000 PSI Green104	31-7.1 Flessure Switch130	ST-741 Screw Nipples 153
Cower Non-les	Unloaders	QC Plugs 153
Sewer Nozzles		QC SS Sockets154
Mini Sewer Nozzle105	ST-261132	Econ. QC SS Plugs154
"Compressor"105	ST-261C	Econ. QC SS Sockets 154
"Predator"105	ST-261T132	ST-505 Flow Switch 155
"Root Ram"106	ST-261I132	ST-49 Rotating Sewer 155
"Grease Ball"106	ST-261S133	ST-550 Foot Valve 155
"Hydro Mole"106	ST-261SI133	
"Negotiator"106	Replacement Switch 133	Hydro Excavation
"Ball Type"107	Panel Mount Nut133	SA-3240 Hydro-Ex 157
"Bullet"108	ST-280134	ST-3240 Hydro-Ex 157
Warhead Radial110	ST-280.2134	ST-3500 Spray Gun 157
Warhead110	ST-291134	ST-3600 Spray Gun 157
Vibrating111	ST-291S134	Coated Hydro-Ex158
ST-49 Rotating111	** *	1/2" Hydro Excavation 158
"Milling"113	Valves	1/2" Lance Side Handle158
Turbo Jetting114	ST-61 Metering136	Temperature Gauge 158
Dual Turbo Driver114	ST-66 Dual Metering136	1/2" Turbo Strainer159
Dual Meg Driver115	ST-230 Safety Relief136	1/2" No Cover Turbo 159
Single Turbo Driver115	ST-264 Check Valves 137	ST-358 SS Turbo 159
Turbo Drivers115	Pressure Relief137	ST-457H Turbo Nozzle160
Foot Valves116	Thermal Relief138	ST-458 Hydro-Ex160
	Easy Start138	ST-458H Turbo Nozzle161
Connections	Charles and O. Tario at any	Static Hydro-Ex161
Econ. QC BR Sockets118	Strainers & Injectors	1/2" 4000 PSI Hose 162
Econ. QC BR Plugs118	ST-31 & ST-31R Filter140	1/2" 6000 PSI Hose 162
Econ. QC PS Plugs118	ST-32 Filter140	
Econ. QC SS Sockets118	ST-33 Inlet Filter140	HACCP
QC Brass Sockets119	ST-35 & ST-35R Filter140	ST-1200S Wash Down 164
QC Brass Plugs119	ST-60 Chemical INJ141	ST-2305 Spray Guns164
QC Plated Steel Plugs119	ST-62 ADJ. Chem. INJ141	ST-2700 Spray Guns165
SS QC Sockets120	ST-64 Upstream141	ST-29 Molded Grip165
QC Plugs120		ST-11 Noz. Protector165
Socket O-Rings120	Accessories	Turbo Nozzle Covers 166
Two-Way Check Valve121	ST-8 Float Valve143	QC SS Sockets166
ST-301 Swivel121	ST-10 Float Tank143	QC Plugs 166
	ST-11 Float Tank Lid143	1/4" MPT Nozzles 167
ST-310 Swivel Coup122	ST-20 Rotating Brush143	Hose Hanger 167
ST-311 Swivel Coup122	ST-21 ADJ ROT Brush 144	3/8" 4000 PSI Hoses 168
ST-320 Elbow Swivel 122	ST-36 Sludge Pump144	3/8 4000 PSI Huses 108
ST-321 Elbow Swivel123	Lance Holder145	Notes 150
ST-322 Elbow Swivel123	Lance Holder Mount145	Notes169
ST-340 Swivels123	Underbody Lance HLD145	
Easywash Swivels123	ST-55 Sandblasting146	ST-Index170-171
ST-40 Screw Coupling 124	ST-55 Sandblaster146	
ST-41 Screw Nipples125		
ST-44 Swivel Coupling125	Plastic Feet & Ring147	





New Items




























New Items

ST-160.3 Chemical Injector, page 77



ST-166M Dual Chemical Injector, page 81











Underbody Lance Holder page 145





Switch, page 130





5

Terms & Conditions

Payment:

Standard terms are net 30 days from date of invoice for accounts with approved credit. A service charge of 1.5% per month may be assessed on invoices over 30 days.

Shipping:

F.O.B. Dubuque, IA. All others orders shipped by United Parcel Service (UPS) unless specified. There is a \$10.00 charge per order for drop shipments. Drop ship invoices are faxed/emailed, providing immediate freight cost information.

Pricina:

Suttner America Company reserves the right to change discounts and/or pricing without notice. Trade discounts are based upon unit and dollar volume and are inclusive of warranty allowance. A surcharge may be added to individual orders in response to foreign currency exchange rate fluctuations.

Minimum Order:

\$100 minimum required for all orders. Minimum quantities may apply for some items as noted with an asterisk and/or text.

Returns:

Returned goods are subject to a 15% restocking fee. Only goods returned with a Return Goods Authorization Number with be accepted at our warehouse. Obtain a RETURN GOODS AUTHORIZATION NUMBER (RGA#) from Suttner America Company before returning any goods.

Shipping Discrepancies:

Discrepancies must be submitted within 24 hours of receipt of goods.

Stocking Orders:

Stocking orders can be ordered in multiple shipments; within the time-frame noted. To maintain the stocking order discounts levels; 45% of the minimum annual volume for that discount level must be delivered within that six month period. Suttner America Company reserves the right to periodically review and adjust discount levels based upon actual or estimated annual purchase volume.

The preceding use of the term "delivered" distinguishes between product ordered and product shipped. Maintaining a discount is determined by volume of product shipped.

Suttner America Company is dedicated to shipping all orders no later than the day specified. It is necessary that Suttner America Company be kept advised of high volume customer needs. Placed orders with scheduled releases assures that product is in-house and ready for just-in-time delivery. Suttner America Company customers do not have to contend with manufacturing lead times or international shipping. Suttner America Company maintains a high volume production run inventory providing customers with cost effective manufacturing and shipping processes.

Possession of this catalog or any other Suttner America Company material should not be construed as an offer to sell.

Disclaimer:

Product information and specifications are subject to change and Suttner reserves the right to make changes to the catalog at any time without notice. All reasonable efforts have been made to ensure the accuracy of the information.

Water Ouality:

Water should be clean water and have no floating particles (these particles reduce product life). Under no circumstances should your machine be supplied with water from a pond, sea or fully demineralized water. To ensure, you are using clean water, put a sample of water in a glass, let it stand for a few hours and then check to see if any floating particles have settled at the bottom of the glass.

Over 55 Years: The SUTTNER brand is recognized for many of the modern innovations in the high pressure cleaning applications today.

- 375 employees world wide.
- 430,000 square foot factory space worldwide.
- Suttner supplies components to more than 75 countries.
- In-house production of 95% of **ALL** products sold.

Training: We are committed to training, we believe the more knowledge the customer has, the easier the selling process.

Innovation: 20% of the total sales per year are generated by new products. Suttner develops 2.5 new products each month.

Reliability: We strive to fill orders in a timely manner.

Integrity: Is a concept of consistency of actions, values, methods, measures, principles, expectations and outcomes.

Consistency: Our integrity guides us to supply our customers with the parts and accessories in a manner that they request.

Quality: Product branded with the SUTTNER name is designed and manufactured with quality products that features comfortable and easy function use that customers have come to expect for over 55 years.

Discipline: Our management team has the business acumen to stay true to business strategies that partner with like-minded customers.

Loyalty: A shared business loyalty model combining quality of product and service leads to mutually satisfying and profitable relationships.

Partnership: Development of successful, long term, strategic relationships based on achieving best practice and sustainable competitive advantages.

Knowledge: Our North American staff average 18 years of industry experience.

Location: Central USA warehouse for quick shipping direct to all locations.





About US

Suttner, the leading manufacturer of industrial components, has been producing German engineered components for over 55 years. Suttner has a well-known reputation for quality products and knowledgeable employees. With world wide manufacturing capabilities to our North American distribution center in Iowa, we supply customers with timely shipping from our fully stocked warehouse. We strive to fill orders in a timely manner. Suttner America Company is dedicated to supplying top quality products throughout North America.

Over the recent years, we have added new product lines and expanded popular product lines.

New product lines include:

- Sanitizing and Disinfecting Products
- Hazard Analysis and Critical Control Point (HACCP) Products

Expanded product lines include:

- Hydro Excavation Products
- Foaming Components
- High Pressure Hoses
- Sewer Nozzles and Hoses
- Carpet Cleaning Products
- LFT Trigger Technology
- Private Label Guns
- Private Label Hoses
- Economy Nozzles

Our management team is driven by a true commitment to customer's needs. The Suttner team has extensive experience and provides the technical support needed. We specialize in personal service, spending time with customers over the phone or in person to diligently understand customer's needs and markets.







Producing quality pressure washer spray guns for over 55 years

Spray Gun C	hart								
		NEW	7	\$T-810	0			D	5
Page	ST-601	ST-601C	ST-810	P.O.M. 14	ST-1100	ST-1200B	ST-1200S 15	ST-1500 15	ST-1500C
Number Pressure	4000 PSI	4000 PSI	3050 PSI	2000 PSI	3050 PSI	350 PSI	350 PSI	5000 PSI	4000 PSI
Rating Gallons Per	12 GPM	12 GPM	8 GPM	12 GPM	7 GPM	27 GPM	12 GPM	10.4 GPM	12 GPM
Minute Temperature	300° F	320° F	300° F	300° F	300° F	190° F	190° F	300° F	300° F
Rating Inlet Size	3/8" F	3/8" F	3/8" F	1/4" F	3/8″ F	1/2″ F	1/2″ F	3/8" F	3/8" F
	1/4" F			& 3/8" F		1/2 1	1/2 1		-
Outlet Size	,	1/4" F	1/4" F	1/4" F	1/4" F	_	 Stainless	1/4" F	1/4" F Stainless
Valve Housing Stainless Steel	Brass	Brass	Brass	Brass	Brass	Brass	Steel	Brass	Steel
Component	✓	√	✓	√	✓	✓	✓	✓	√
Resistant Easy-Pull	_	✓	_	\checkmark	_	_		_	\checkmark
Trigger	_	_	_	_	_	_	_	_	_
Relax Action Trigger	_	_	_	_	_	_	_	_	_
Food Grade	_	_	_	_	_	_	\checkmark	_	_
Private Label Availability	_	_	-	_	-	_	_	_	
Weep Available	ST-601 Weep	_	ST-810 Weep	_	_	-	-	ST-1500 Weep	_
Available in Multiple Colors	_	_	_	_	_	\checkmark	\checkmark	_	_
	8	ST-1500	D		ST-2305	ST-2305	B	B	
Page Number	ST-1500H	S.S. 16	ST-2000	ST-2012 17	18	KEW Coupler 18	ST-2315	ST-2605	ST-2605F
Pressure Rating	_	5000 PSI	5000 PSI	5000 PSI	5000 PSI	5000 PSI	5000 PSI	5000 PSI	5000 PSI
Gallons Per	_	10.4 GPM	10.4 GPM	10.4 GPM	12 GPM	12 GPM	12 GPM	12 GPM	12 GPM
Minute Temperature Rating	300° F	300° F	300° F	300° F	300° F	300° F	300° F	300° F	100° F
Inlet Size	3/8" F	3/8" F	3/8" F	3/8" F	3/8" F	3/8″ F	3/8" F	3/8″ F	3/8" F
Outlet Size	1/4" F	1/4" F	1/4" F	1/4" F	1/4" F	1/4″ F	1/4" F	1/4″ F	1/4" F
Valve Housing	_	Stainless Steel	Brass	Brass	Brass	Brass	Brass	Brass	Brass
Stainless Steel Component	\checkmark	√	\checkmark	\checkmark	\checkmark	\checkmark	\checkmark	_	_
Chemical Resistant	_	_	_	_	_	_	\checkmark	_	_
Easy-Pull Trigger	_	_	_	_	√	_	√	_	_
Relax Action Trigger	_	_	_	_	<i></i>	_	<i></i>	√	\checkmark
Food Grade	_	_	_	_	_	_	_		_
Private Label Availability	_	_	_	_	√	√	√	√	✓
Weep Available	_	_	_	_	ST-2300 Weep		_		_
Available in Multiple Colors	_	_	_	_	vveep	_	_	_	_
multiple Colors					Y				

Spray Gun Chart

									opiay u	iun Gnart
		ST-2620	ST-2620F	NEW. ST-2635	ST-2700 S.S.	ST-2715	ST-2720 S.S.	ST-2720F	ST-2750	ST-3225
Page Numbe		20	20	20	21	21	22	22	22	23
Pressu Ratin	re	1800 PSI	4000 PSI	6000 PSI	5000 PSI	4000 PSI	4000 PSI	4000 PSI	7300 PSI	870 PSI
Gallons Minut	Per	21 GPM	18 GPM	9 GPM	12 GPM	12 GPM	12 GPM	12 GPM	12 GPM	12 GPM
Tempera Ratin	ture	300° F	100° F	302° F	300° F	300° F	300° F	100° F	300° F	212º F
Inlet Si	ize	3/8" F	3/8" F	3/8" F Swivel	3/8" F	3/8" F	3/8" F	3/8" F	3/8" F	1/2" F
Outlet S	Size	1/4" F	1/4" F	1/4" F	1/4" F	1/4" F	1/4" F	1/4" F	1/4" F	1/2" F
Valve Hou	using	Brass	Brass	Stainless Steel	Stainless Steel	Stainless Steel	Stainless Steel	Stainless Steel	Stainless Steel	Stainless Steel
Stainless Compon		_	_	_	\checkmark	\checkmark	\checkmark	\checkmark	\checkmark	\checkmark
Chemic Resista		_	_	_	_	\checkmark	\checkmark	\checkmark	_	\checkmark
Easy-P Trigge		_	_	_	_	_	_	_	_	_
Relax Ac Trigge		\checkmark	\checkmark	\checkmark	\checkmark	\checkmark	\checkmark	\checkmark	\checkmark	_
Food Gr		-	-	1	\checkmark	\checkmark	-	\checkmark	1	\checkmark
Private L Availabi		\checkmark	\checkmark	\checkmark	\checkmark	\checkmark	\checkmark	\checkmark	\checkmark	\checkmark
Weep Availab		_	_	_	_	_	_	-	_	_
Available Multiple C		_	_	_	√	_	_	_	_	_
Multiple	201013									
мапрес	COLOTS			D	D	D	P	9		
матре		Page	ST-3240	ST-3300	ST-3500	ST-3600	ST-4000	ST-510	ST-860D	SA-3240
матре	1	Page Number Pressure	23	23	23	24	24	24	25	25
матре	P	Number	23 4500 PSI	23 4000 PSI	23 4000 PSI	24 4000 PSI	24 4000 PSI	24 362 PSI	25 290 PSI	25 3200 PSI
матре	P Ga	Pressure Rating Illons Per Minute nperature	23 4500 PSI 32 GPM	23 4000 PSI 27 GPM	23 4000 PSI 53 GPM	24 4000 PSI 21 GPM	24 4000 PSI 13 GPM	24 362 PSI 18 GPM	25 290 PSI 12 GPM	25 3200 PSI 12 GPM
матре	Ga Ter	Number Pressure Rating Illons Per Minute mperature Rating	23 4500 PSI 32 GPM 212° F	23 4000 PSI 27 GPM 300° F	23 4000 PSI 53 GPM 300° F	24 4000 PSI 21 GPM 300° F	24 4000 PSI 13 GPM 392° F	24 362 PSI 18 GPM 122° F	25 290 PSI 12 GPM 392° F	25 3200 PSI 12 GPM 300° F
матре	Ga Ter	Number Pressure Rating Illons Per Minute Inperature Rating Inlet Size	23 4500 PSI 32 GPM 212° F 1/2″ F	23 4000 PSI 27 GPM 300° F 1/2″ F	23 4000 PSI 53 GPM 300° F 1/2" F Swivel	24 4000 PSI 21 GPM 300° F 1/2" & 3/8" FPT 1/4" & 1/2"	24 4000 PSI 13 GPM 392° F 3/4" F Steam	24 362 PSI 18 GPM 122° F 1/2" F	25 290 PSI 12 GPM 392° F 1/4″ F	25 3200 PSI 12 GPM 300° F 3/8″ F
матре	Ga Ter II	Number Pressure Rating Illons Per Minute mperature Rating Illet Size	23 4500 PSI 32 GPM 212° F 1/2" F 1/2" F Stainless	23 4000 PSI 27 GPM 300° F 1/2" F 1/2" F Stainless	23 4000 PSI 53 GPM 300° F 1/2" F Swivel 1/4" F Stainless	24 4000 PSI 21 GPM 300° F 1/2" & 3/8" FPT 1/4" & 1/2" FPT Stainless	24 4000 PSI 13 GPM 392° F 3/4" F Steam Nozzle	24 362 PSI 18 GPM 122° F 1/2" F	25 290 PSI 12 GPM 392° F 1/4" F	25 3200 PSI 12 GPM 300° F
матре	F Ga Ter II Ou Valv	Number Pressure Rating Illons Per Minute Inperature Rating Inlet Size Intel Size	23 4500 PSI 32 GPM 212° F 1/2″ F	23 4000 PSI 27 GPM 300° F 1/2" F	23 4000 PSI 53 GPM 300° F 1/2" F Swivel 1/4" F	24 4000 PSI 21 GPM 300° F 1/2" & 3/8" FPT 1/4" & 1/2" FPT	24 4000 PSI 13 GPM 392° F 3/4" F Steam	24 362 PSI 18 GPM 122° F 1/2" F 1/2" F	25 290 PSI 12 GPM 392° F 1/4″ F	25 3200 PSI 12 GPM 300° F 3/8″ F
матре	Ga Ter II Ou Valv Stai	Number Pressure Rating Illons Per Minute Inperature Rating Inlet Size Inlet Size Inlet Size Inless Steel Index Ste	23 4500 PSI 32 GPM 212° F 1/2" F 1/2" F Stainless	23 4000 PSI 27 GPM 300° F 1/2" F 1/2" F Stainless	23 4000 PSI 53 GPM 300° F 1/2" F Swivel 1/4" F Stainless	24 4000 PSI 21 GPM 300° F 1/2" & 3/8" FPT 1/4" & 1/2" FPT Stainless	24 4000 PSI 13 GPM 392° F 3/4" F Steam Nozzle	24 362 PSI 18 GPM 122° F 1/2" F	25 290 PSI 12 GPM 392° F 1/4" F	25 3200 PSI 12 GPM 300° F 3/8″ F
матре с	Ga Ter II Ou Valv Stai Co	Pressure Rating Illons Per Minute Imperature Rating Inlet Size Inlet Size Inless Steel Imponent Indemical Indesistant	23 4500 PSI 32 GPM 212° F 1/2" F 1/2" F Stainless Steel	23 4000 PSI 27 GPM 300° F 1/2" F 1/2" F Stainless Steel	23 4000 PSI 53 GPM 300° F 1/2" F Swivel 1/4" F Stainless Steel	24 4000 PSI 21 GPM 300° F 1/2" & 3/8" FPT 1/4" & 1/2" FPT Stainless Steel	24 4000 PSI 13 GPM 392° F 3/4" F Steam Nozzle	24 362 PSI 18 GPM 122° F 1/2" F 1/2" F -	25 290 PSI 12 GPM 392° F 1/4" F	25 3200 PSI 12 GPM 300° F 3/8″ F 1/4″ F — — —
матре с	Ga Ter II Ou Valv Stai Co C R	Pressure Rating Illons Per Minute Inperature Rating Inlet Size Itlet Size Itlet Size Inless Steel Imponent Inemical Inesistant Inessy-Pull Irrigger	23 4500 PSI 32 GPM 212° F 1/2" F 1/2" F Stainless	23 4000 PSI 27 GPM 300° F 1/2" F 1/2" F Stainless	23 4000 PSI 53 GPM 300° F 1/2" F Swivel 1/4" F Stainless	24 4000 PSI 21 GPM 300° F 1/2" & 3/8" FPT 1/4" & 1/2" FPT Stainless	24 4000 PSI 13 GPM 392° F 3/4" F Steam Nozzle	24 362 PSI 18 GPM 122° F 1/2" F 1/2" F	25 290 PSI 12 GPM 392° F 1/4" F	25 3200 PSI 12 GPM 300° F 3/8″ F
напре с	Ga Ter II Ou Valv Stai Co C R Rei	Pressure Rating Illons Per Minute Inperature Rating Inlet Size Inlet Size Inless Steel Imponent Inemical Inesistant Inigger Illax Action Irrigger	23 4500 PSI 32 GPM 212° F 1/2" F 1/2" F Stainless Steel	23 4000 PSI 27 GPM 300° F 1/2" F 1/2" F Stainless Steel	23 4000 PSI 53 GPM 300° F 1/2" F Swivel 1/4" F Stainless Steel	24 4000 PSI 21 GPM 300° F 1/2" & 3/8" FPT 1/4" & 1/2" FPT Stainless Steel	24 4000 PSI 13 GPM 392° F 3/4″ F Steam Nozzle Aluminum — — — —	24 362 PSI 18 GPM 122° F 1/2" F	25 290 PSI 12 GPM 392° F 1/4" F 1/4" F Brass	25 3200 PSI 12 GPM 300° F 3/8″ F 1/4″ F — — —
напре с	Ter II Ou Valv Stai Co C R Fo	Number Pressure Rating Illons Per Minute Inperature Rating Inlet Size Inlet Size Inlet Size Inless Steel Imponent Inhemical Inless Steel Interpretation Inte	23 4500 PSI 32 GPM 212° F 1/2" F 1/2" F Stainless Steel	23 4000 PSI 27 GPM 300° F 1/2" F 1/2" F Stainless Steel	23 4000 PSI 53 GPM 300° F 1/2" F Swivel 1/4" F Stainless Steel	24 4000 PSI 21 GPM 300° F 1/2" & 3/8" FPT 1/4" & 1/2" FPT Stainless Steel	24 4000 PSI 13 GPM 392° F 3/4" F Steam Nozzle Aluminum	24 362 PSI 18 GPM 122° F 1/2" F 1/2" F -	25 290 PSI 12 GPM 392° F 1/4" F 1/4" F Brass	25 3200 PSI 12 GPM 300° F 3/8″ F 1/4″ F — — —
напре с	Ter Ou Valv Stai Co C R Rel Fo	Number Pressure Rating Illons Per Minute Imperature Rating Inlet Size Inlet Size Inlet Size Inlet Size Inless Steel Imponent Inlemical Inlessistant	23 4500 PSI 32 GPM 212° F 1/2" F 1/2" F Stainless Steel	23 4000 PSI 27 GPM 300° F 1/2″ F 1/2″ F Stainless Steel	23 4000 PSI 53 GPM 300° F 1/2" F Swivel 1/4" F Stainless Steel	24 4000 PSI 21 GPM 300° F 1/2" & 3/8" FPT 1/4" & 1/2" FPT Stainless Steel	24 4000 PSI 13 GPM 392° F 3/4″ F Steam Nozzle Aluminum — — — —	24 362 PSI 18 GPM 122° F 1/2" F	25 290 PSI 12 GPM 392° F 1/4" F 1/4" F Brass	25 3200 PSI 12 GPM 300° F 3/8" F 1/4" F
напре с	Ga Ter II Ou Stai Co C R Rei Fo Prix Av	Number Pressure Rating Illons Per Minute Inperature Rating Inlet Size Inlet S	23 4500 PSI 32 GPM 212° F 1/2" F 1/2" F Stainless Steel	23 4000 PSI 27 GPM 300° F 1/2″ F 1/2″ F Stainless Steel	23 4000 PSI 53 GPM 300° F 1/2" F Swivel 1/4" F Stainless Steel	24 4000 PSI 21 GPM 300° F 1/2" & 3/8" FPT 1/4" & 1/2" FPT Stainless Steel	24 4000 PSI 13 GPM 392° F 3/4" F Steam Nozzle Aluminum	24 362 PSI 18 GPM 122° F 1/2″ F 1/2″ F	25 290 PSI 12 GPM 392° F 1/4" F 1/4" F Brass	25 3200 PSI 12 GPM 300° F 3/8" F 1/4" F

Private Label Spray Guns

Promote your company name or logo HERE **Printed** Molded Company noticed!

Spray Guns:

- ST-2012, ST-2300 series, ST-2600 series, ST-2700 series, ST-3500, and ST-3600
- Labels are customized to fit with YOUR company's colors and branding
- Customizing the color of the shell is also available, excluding ST-3500 and ST-3600
- Contact us for minimum quantities required

ST-601 SPRAY GUN (inline applications)

Ideal for cleaning vertical and overhead surfaces. Perfect for washing tractors, trailers, siding, windows, eaves, etc. Heavy duty, impact resistant trigger quard has made the ST-601 an industry standard for manufacturers of telescoping wands.

ORDER #	PRESSURE	TEMP.	FLOW RATE	INLET	OUTLET	WEIGHT
200601610	4000 PSI	300° F	12 GPM	3/8" FPT	1/4" FPT	1.16 lb
• Horizonta	l flow-throug	h design	n	Re	pair Kit: #	202000044

- Horizontal flow-through design
- Forged brass housing for maximum strength
- Unitized valve for easy repair
- Stainless steel spring, needle, ball and seat



*Box quantity 50

ST-601C SPRAY GUN (ceramic ball)

ORDER # | PRESSURE | TEMP. | FLOW RATE | INLET | OUTLET | WEIGHT 200601611 4000 PSI 300° F 12 GPM 3/8" FPT 1/4" FPT 1.16 lb

- Horizontal flow-through design
- Forged brass housing for maximum strength
- Unitized valve allows for higher temps and longer life
- Chemical resistant



*Box quantity 50

ST-601 WEEP SPRAY GUN (inline applications, car wash)

Ideal for car washes because of constant weep action to prevent freeze ups. The inline style makes it easier for cleaning vertical and overhead surfaces.

ORDER #	PRESSURE	TEMP.	FLOW RATE	INLET	OUTLET	WEIGHT
200601615	4000 PSI	300° F	12 GPM	3/8" FPT	1/4" FPT	1.16 lb

- Horizontal flow-through design
- Forged brass housing for maximum strength
- Unitized valve for easy repair
- Stainless steel spring, needle, ball and seat

Repair Kit: #202000046





*Box quantity 50

TELESCOPING LANCE BRACKET KIT

(pre-drilled mounting holes)

(/	- · · · · · · · · · · · · · · · · · · ·	- /
ORDER #	DESCRIPTION	MATERIAL
030000720	ST-601 Mounting Plate	Aluminum
020000150	ST-601 Mounting Bracket	Durable Plastic
999000005	Complete Kit (2 plates and bracket)	1

ST-601 shown with mounting bracket & telescoping lance





#030000720 #020000150

#999000005 Complete Kit



*Box quantity 50

ST-810 SPRAY GUN (front entry)

Ideal for car wash, fleet wash and truck wash operations.

			FLOW RATE	INLET	OUTLET	WEIGHT
200810510	3050 PSI	320° F	8 GPM	3/8" FPT	1/4" FPT	.82 lb

Repair Kit: #200810400

- Front inlet design keeps dirty hose just far enough away, keeping the operator clean
- Most economical light to medium duty spray gun ever
- Forged brass housing for maximum strength

ST-810 P.O.M. SPRAY GUN (chemical resistant)

*Box quantity 50

ST-810 P.O.M. is the perfect chemical application gun with a stainless steel spring, needle, ball and a poly seat for the best chemical resistance.

ORDER #	PRESSURE	TEMP.	FLOW RATE	INLET	OUTLET	WEIGHT
200810511	2000 PSI	320° F	8 GPM	3/8" FPT	1/4" FPT	.82 lb
200810525	2000 PSI	320° F	8 GPM	1/4" FPT	1/4" FPT	.82 lb

- Repair Kit: #200810492 Front inlet design keeps dirty hose just far enough away, keeping the operator clean
- Most economical light to medium duty spray gun ever
- Forged brass housing for maximum strength
- Chemical resistant

ST-810 WEEP SPRAY GUN (front entry)

Ideal for car washes, fleet wash and truck wash operations because of constant weep action to prevent freeze ups.



*Box quantity 50

ORDER # | PRESSURE | TEMP. | FLOW RATE | INLET | OUTLET | WEIGHT 200810515 3050 PSI 320° F 8 GPM 3/8" FPT 1/4" FPT .82 lb

- Front inlet design keeps dirty hose just far enough away, keeping the operator clean
- Most economical light to medium duty spray gun ever
- Forged brass housing for maximum strength



ST-1100 SPRAY GUN (light weight)

Perfect for cold water units in factories, plants or smaller hot water units.



*Box quantity 50

ORDER # | PRESSURE | TEMP. | FLOW RATE | INLET | OUTLET | WEIGHT 201100510 | 3050 PSI | 300° F | 7 GPM 3/8" FPT 1/4" FPT .94 lb

Repair Kit: #201100401

- Ergonomically designed spray angle and easy to squeeze, even for small hands
- Stainless steel spring, needle, ball and seat
- Forged brass housing for maximum strength

ST-1100 WEEP SPRAY GUN (light weight, car wash)

Ideal for car washes, fleet wash and truck wash operations, because of constant weep action to prevent freeze ups.

ORDER # | PRESSURE | TEMP. | FLOW RATE | INLET OUTLET WEIGHT 201100525 3050 PSI 300° F 3/8" FPT 1/4" FPT .94 lb 7 GPM

- Ergonomically designed spray angle and easy to squeeze, even for small hands
- Stainless steel spring, needle, ball and seat
- Forged brass housing for maximum strength





*Box quantity 50

ST-1200B WASH DOWN GUN (brass)

ORDER # | PRESSURE | TEMP. | FLOW RATE | INLET | WEIGHT 201200500 350 PSI 122° F 27 GPM 1/2" FPT 1.86 lb

- Durable spray gun with rubber sheathing protects against cold, heat and impact
- Adjusting screw retains desired spray pattern
- Fixing clamp holds back trigger allowing comfort and steady parts



ST-1200S WASH DOWN GUN (stainless steel)

ORDER #	PRESSURE	TEMP.	FLOW RATE	INLET	WEIGHT
201200520	350 PSI	122° F	27 GPM	1/2" FPT	1.86 lb

- Comes with trigger guard
- Stainless steel housing
- Fixing clamp holds back trigger allowing comfort and steady spray
- Durable spray gun with rubber sheathing protects against cold, heat and impact
- High volume
- Adjusting screw retains desired spray pattern



*Box quantity 10



*See HACCP section, pages 163-168 for additional information & available products



FOOD TRADE

ST-1500 SPRAY GUN (most popular gun)

Industry standard, the ST-1500 is well-suited for a variety of industrial pressure washing applications.

ORDER # | PRESSURE | TEMP. | FLOW RATE | INLET | OUTLET | WEIGHT 5000 PSI | 300° F | 10.4 GPM | 3/8" FPT | 1/4" FPT | 1.24 lb 201500910

Repair Kit: #201500496

- Designed to be "universally" comfortable, even for small hands
- Forged brass housing for maximum strength
- Unitized valve for easy repair
- Stainless steel spring, needle, ball and seat
- Fully rebuild-able. Convenient seven screw access to cartridge-type valve assembly makes this gun easy to rebuild and a wise long-term investment.

LFT (Low Friction Trigger)



*Box quantity 50



OR 201

ST-1500C SPRAY GUN (ceramic ball)

ORDER # PRESSURE TEMP. FLOW RATE INLET OUTLET WEIGHT

 Designed from the "industry standard" ST-1500 Spray Gun



Stainless steel inlet and outlet

• LFT (Low Friction Trigger)



Inner Valves:

High quality materials for the best chemical resistance.

ST-1500H OPEN SPRAY GUN (manual start machines)

Ideal when unloader is unavailable or for manual start pressure washers.



- Flow through design offers less downtime for repairs
- Heavy duty molded handle



*Box quantity 50

ST-1500 STAINLESS STEEL SPRAY GUN

Industry standard, the ST-1500 is well-suited for a variety of industrial pressure washing applications.

ORDER #	PRESSURE	TEMP.	FLOW RATE	INLET	OUTLET	WEIGHT
201500911	5000 PSI	300° F	10.4 GPM	3/8" FPT	1/4" FPT	1.24 lb

Repair Kit: #201500496

- Industry Standard well-suited for a variety of industrial pressure washing applications
- Unitized valve for easy repair
- Stainless steel spring, needle, ball and seat
- Stainless steel outlet, inlet connection, including inlet pipe
- LFT (Low Friction Trigger)
- Fully rebuild-able



ST-1500 WEEP SPRAY GUN

Ideal for car washes, fleet wash and truck wash operations because of constant weep action to prevent freeze ups. The most popular gun for self-service car wash applications.



Repair Kit: #202000046

Ideal for car washes, fleet and truck wash operation

• LFT (Low Friction Trigger)



*Box quantity 50



ST-2000 SPRAY GUN (extreme duty)

Our most popular industrial production gun, the ST-2000 is designed for heavy-duty durability. The strongest made gun in it's class takes the abuse.



Repair Kit: #201500496

- Stainless steel spring, needle, ball and seat
- Forged brass housing for maximum strength
- Unitized valve for easy repair
- Suttner's "Big Hand" spray gun
- LFT (Low Friction Trigger)



*Box quantity 35

ST-2012 SPRAY GUN (ergonomic design)

This unique design also reduces wear to a minimum on the internal components

ORDER #	PRESSURE	TEMP.	FLOW RATE	INLET	OUTLET	WEIGHT
202012605	5000 PSI	302° F	10.5 GPM	3/8" FPT	1/4" FPT	1.25 lb

Repair Kit: #201500496

- Same inlet and outlet angles as our ST-1500 & ST-2000 spray guns
- Great choice for hot and cold pressure washer use
- Ideal gun for residential or commercial users
- Private Label Availability
- LFT (Low Friction Trigger)



*Box quantity 45

with

Trigger

ST-2300 WEEP SPRAY GUN (car wash)

Ideal for car washes because of constant weep action to prevent freeze ups. Comfort technology designed "Easy-Pull Trigger" and comfortable grip provide ease when working long hours.

ORDER # | PRESSURE | TEMP. | FLOW RATE | INLET | OUTLET | WEIGHT 202300615 4500 PSI 300° F 12 GPM 3/8" FPT 1/4" FPT 1.24 lb

Repair Kit: #202300491

- Easiest opening and holding trigger, requires nearly half the effort of the other rear-entry spray guns
- Proper spray angle for optimal positioning of pressure points
- Unitized valve for easy repair
- Forged brass housing for maximum strength
- Easy-Pull is designed for operators and applications with high-volume of trigger cycling
- The Easy-Pull, German Engineered Technology reduces trigger pulling force by 60% compared to standard spray guns
- Private label availability







ST-2305 SPRAY GUNS

Comfort technology designed "Easy-Pull Trigger" and comfortable grip provide ease when working long hours. If you have extreme abuse applications, the ST-2305 is up for the challenge with it's handle constructed of impact resistant plastic.

ORDER #	PRESSURE	TEMP.	FLOW RATE	INLET	OUTLET	WEIGHT
202305600	5000 PSI	300° F	12 GPM	3/8" FPT	1/4" FPT	1.22 lb
202305616 with swivel	5000 PSI	300° F	12 GPM	3/8" FPT	1/4" FPT	1.22 lb
202305605	5000 PSI	300° F	12 GPM	3/8" FPT	1/4" FPT	1.22 lb

Repair Kit: #202300490

- Easy-Pull is designed for operators and applications with high-volume of trigger cycling
- The Easy-Pull, German Engineered Technology reduces trigger pulling force by 60% compared to standard spray guns
- Available in Gray or Safety Orange
- Easiest opening and holding trigger, requires nearly half the effort of the other rear-entry guns
- Proper spray angle for optimal positioning of pressure points
- Forged brass housing for maximum strength
- Private Label Availability



*See HACCP section, pages 163-168 for additional information & available products









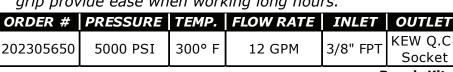
WEIGHT

1.22 lb

ST-2305 KEW COUPLER SPRAY GUN

(w/ swivel & coupling)

Ideal for quick connecting different lances and accessories. **Trigger** Comfort technology designed "Easy Pull Trigger" and comfort grip provide ease when working long hours.



Repair Kit: #202300490

- Swivel inlet for hose positioning
- Proper spray angle for optimal positioning of pressure points
- Forged brass housing for maximum strength
- Easy-Pull is designed for operators and applications with high-volume of trigger cycling
- The Easy-Pull, German Engineered Technology reduces trigger pulling force by 60% compared to standard spray guns
- Private Label Availability







with

*Box quantity 35

KEW

Coupler

ST-2315 SPRAY GUN (ceramic ball valve)

Ceramic ball in valve is highly resistant against nearly all soaps and acids. Comfort technology designed "Easy Pull Trigger" and comfort grip provide ease when working long hours.

 ORDER #
 PRESSURE
 TEMP.
 FLOW RATE
 INLET
 OUTLET
 WEIGHT

 202315510
 5000 PSI
 300° F
 12 GPM
 3/8" FPT
 1/4" FPT
 1.30 lb

Repair Kit: #202315490

- Easiest opening and holding trigger, requires nearly half the effort of the other rear-entry spray guns
- Proper spray angle for optimal positioning of pressure points
- Forged brass housing for maximum strength
- Chemical resistant
- Easy-Pull is designed for operators and applications with high-volume of trigger cycling
- The Easy-Pull, German Engineered Technology reduces trigger pulling force by 60% compared to standard spray guns
- Private Label Availability



ST-2605 SPRAY GUN (over center cam)
A commercial cleaner's dream, comfort technology designed trigger system actually helps the operator keep the trigger open. Fatigue is reduced, allowing longer work periods. If you have

extreme abuse applications, the ST-2605 is up for the challenge with it's handle constructed of impact plastic.

ORDER #	PRESSURE	TEMP.	FLOW RATE	INLET	OUTLET	WEIGHT
202605600	5000 PSI	300° F	12 GPM	3/8" FPT	1/4" FPT	1.28 lb

Repair Kit: #202300490

• The Relax-Action™, German Engineered Technology reduces trigger pulling force by 40% and holding force up to 90% compared to standard spray guns

- Easiest opening and holding trigger in its class
- The Relax-Action™ is designed for operators and applications with longer periods of cleaning time
- Forged brass housing for maximum strength
- Proper spray angle for optimal positioning of pressure points
- Private Label Availability







*Box quantity 50

ST-2605F SPRAY GUN

Comfort design trigger system

ORDER #	PRESSURE	TEMP.	FLOW RATE	INLET	OUTLET	WEIGHT
202605601	5000 PSI	300° F	12 GPM	3/8" FPT	1/4" FPT	1.28 lb

- Easiest opening and holding trigger in its class
- Proper spray angle for optimal positioning of pressure points
- Orange trigger lock identifies foam spray gun
- Private Label Availability
- Optimum foam created 130°F or less





ST-2620 SPRAY GUN (high volume)

For high volume, low pressure machines. The comfort technology designed "relax-action trigger" assists when working long hours by reducing hand fatigue. If you have extreme abuse applications, the ST-2620 is up for the challenge with it's handle constructed of impact resistant plastic.



ORDER # | PRESSURE | TEMP. | FLOW RATE | INLET | OUTLET | WEIGHT 202620510 1800 PSI 300° F 21 GPM

3/8" FPT 1/4" FPT 1.30 lb **Repair Kit:** #202710490

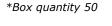
 Relax-Action™ is designed for operators and applications with longer periods of cleaning time

Forged brass housing for maximum strength

Proper spray angle for optimal positioning of pressure points

The Relax-Action™, German Engineered Technology reduces trigger pulling force by 40% and holding force up to 90% compared to standard spray guns

Easiest opening and holding trigger in its class



Private Label Availability

SUTTNER EXCLUSIVE relax-action trigger

ST-2620F SPRAY GUN (high volume)

ORDER # | PRESSURE | TEMP. | FLOW RATE | INLET | OUTLET | WEIGHT 202620511 4000 PSI 300° F 18 GPM 3/8" FPT 1/4" FPT 1.30 lb

Repair Kit: #202710490

- The Relax-Action[™], German Engineered Technology reduces trigger pulling force by 40% and holding force up to 90%
- Proper spray angle for optimal positioning of pressure points
- Orange trigger lock identifies foam spray gun
- Private Label Availability
- Optimum foam created 130°F or less







NEW L

ST-2635 INDUSTRIAL SPRAY GUN (high PSI)

ORDER # | PRESSURE | TEMP. | FLOW RATE | **OUTLET** | WEIGHT INLET 202635600 **6000 PSI** 302° F 9 GPM **3/8" F Swivel** 1/4" FPT 1.30 lb



- The Relax-Action[™], German Engineered Technology reduces trigger pulling force by 40% and holding force up to 90% compared to standard spray guns
- Easiest opening and holding trigger in its class
- The Relax-Action[™] is designed for operators and applications with longer periods of cleaning time
- Wear resistant carbide ball
- Forged brass housing for maximum strength
- Proper spray angle for optimal positioning of pressure points
- Stainless steel swivel
- Private Label Availability

SUTTNER BOOD

ST-2700 SPRAY GUN

Stainless steel components create a durable long lasting trigger gun, especially suitable when using alkaline. Comfort technology designed trigger system actually helps the operator keep the trigger open. Fatigue is reduced, allowing longer work periods.

			FLOW RATE		•				
202700600	5000 PSI	300° F	12 GPM	3/8" FPT	1/4" FPT	1.24 lb			
Repair Kit: #202700490									

- Relax-Action[™], is designed for operators and applications with longer periods of cleaning time
- Stainless steel components
- 304 Stainless steel housing
- The Relax-Action[™], German Engineered Technology reduces trigger pulling force by 40% and holding force up to 90% compared to standard spray guns
- Easiest opening and holding trigger in its class
- Private Label Availability

*See HACCP section, pages 163-168 for additional information & available products









*Box quantity 50

ST-2715 SPRAY GUN (ceramic ball valve)

A professional gun with Relax-Action™ trigger design. Stainless steel, ceramic ball, chemically resistant valve and acid resistant stainless steel seat. Perfect for industrial cleaning applications.

ORDER # | PRESSURE | TEMP. | FLOW RATE | INLET | OUTLET | WEIGHT 12 GPM 202715600 5000 PSI | 300° F 3/8" FPT 1/4" FPT 1.25 lb

Repair Kit: #202715490 Relax-Action[™] is designed for operators and applications with longer periods of cleaning time

- Stainless steel housing
- Stainless steel valve components
- Chemical resistant
- Private Label Availability







*Box quantity 50

ST-2720 SPRAY GUN (high volume)

Stainless steel valve components create a durable long lasting trigger gun, especially suitable when using corrosive chemicals. The comfort technology designed trigger system actually helps the operator keep the trigger open. Fatigue is reduced, allowing longer work periods.

ORDER # | PRESSURE | TEMP. | FLOW RATE | INLET | OUTLET | WEIGHT 1800 PSI 202720510 300° F 21 GPM 3/8" FPT 1/4" FPT 1.25 lb

Repair Kit: #202710490

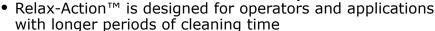
- Relax-Action™ is designed for operators and applications with longer periods of cleaning time
- Proper spray angle for optimal positioning of pressure points
- The Relax-Action™, German Engineered Technology reduces trigger pulling force by 40% and holding force up to 90% compared to standard spray guns
- Easiest opening and holding trigger in its class
- Stainless steel housing and valve components
- Chemical resistant
- Private Label Availability

SUTTNER EXCLUSIVE FOOD

ST-2720F SPRAY GUN

ORDER # | PRESSURE | TEMP. | FLOW RATE | INLET | OUTLET | WEIGHT 202720511 4000 PSI 300° F 18 GPM 3/8" FPT 1/4" FPT 1.30 lb

Repair Kit: #202710490



- Professional model with patented technology
- Orange trigger lock identifies foam spray gun
- Stainless steel housing and valve components
- Chemical resistant
- Private Label Availability
- Optimum foam created 130°F or less

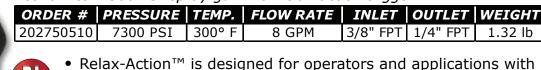
*Box quantity 50

Above

6 GPM

ST-2750 SPRAY GUN (tungsten carbide ball valve)

New patented valve kit and tungsten carbide ball with special valve seat. Economical 7300 PSI spray gun with relax action trigger.



- Relax-Action™ is designed for operators and applications with longer periods of cleaning time
- The Relax-Action™, German Engineered Technology reduces trigger pulling force by 40% and holding force up to 90% compared to standard spray guns
- Stainless steel housing and valve components
- Private Label Availability



SUTTNER

*Box quantity 50

ST-3225 INLINE SPRAY GUN

The ergonomic design of the ST-3225 helps reduce fatigue. Chemical resistant also makes this gun ideal for the food industry.



- LTF "Low Trigger Force" reduces pulling force by 40% and holding force by 90%
- Close trigger design
- Lightweight
- Chemical Resistant
- Stainless steel
- Private Label Availability
- Optimum foam created 130°F or less





ORDER # | PRESSURE | TEMP. | FLOW RATE | INLET | OUTLET | WEIGHT 203240510 4500 PSI 212° F 32 GPM 1/2" FPT 1/2" FPT

- Stainless steel industrial grade
- Comfortable ergonomic hand grip design and reduces fatigue
- LTF "Low Trigger Force" reduces pulling force by 40% and holding force by 90%
- Chemical Resistant
- Private Label Availability



ST-3300 SPRAY GUN (high volume)

Our highest volume rated industrial gun, the ST-3300 is designed for maximum performance and best chemical resistance. An economical solution for high volume industrial applications.

ORDER #	PRESSURE	TEMP.	FLOW RATE	INLET	OUTLET	WEIGHT
203300600	2170 PSI	300° F	27 GPM	1/2" FPT	1/2" FPT	2.58 lb

Repair Kit: #203300490

- Forged stainless steel housing, piston and malleable seat
- Special heat and chemical resistant seals
- Chemical resistant



*Box quantity 10

ST-3500 SPRAY GUN (high flow)

ORDER #	PRESSURE	TEMP.	FLOW RATE	INLET	OUTLET	WEIGHT
203500550	5000 PSI	300° F	53 GPM	1/2" Swivel FPT	1/2" FPT	2.58 lb

Repair Kit: #203500490

- Stainless steel components
- Harden stainless steel valve piston
- Private Label Availability



ST-3600 SPRAY GUN (high pressure, high volume)

Our highest pressure rated industrial spray gun.

ORDER #	PRESSURE	TEMP.	FLOW RATE	INLET	OUTLET	WEIGHT
203600600	8700 PSI	300° F	21 GPM	1/2" FPT	1/2" FPT	2.58 lb
203600610	8700 PSI	300° F	21 GPM	3/8" FPT	1/4" FPT	2.58 lb

Repair Kit: #203600490 Without Valve Cone: #203600491

Forged stainless steel housing, piston and malleable seat

Special heat and chemical resistant seals

Private Label Availability

*Box quantity 10

ST-4000 STEAM GUN (true steam)

Steam is ideal for removing grease and oil, sterilizing surfaces, melting ice, plus using where little water is available like oil fields. Hose connection is positioned in the front of the gun for better handling and keeping the heat away from the operators hand and body.

ORDER #	PRESSURE	TEMP.	LENGTH	FLOW RATE	INLET	OUTLET	WEIGHT
204000600	290 PSI	392° F	30 in	13 GPM	3/4" FPT	Steam Nozzle	2.25 lb



- Designed like regular spray gun with pressure control trigger
- Designed with operator safety in mind
- Stainless steel steam nozzle included. 3/8"-m-NOTm 65° and size is #25.0
- Lightweight



ST-510 SOFT WASH SPRAY GUN (low psi)

ORDER #	PRESSURE	TEMP.	FLOW RATE	INLET	OUTLET	WEIGHT
200510500	362 PSI	122° F	18 GPM	1/2" FPT	1/2" FPT	.3 lb

- Designed for low pressure and high flow applications
- Chemical resistant
- Ideal for use with soft wash systems
- Viton (synthetic rubber) seal
- Rear fluid entry
- Stainless steel ball and pin
- Reinforced fibre glass plastic body and seat

ALSO AVAILABLE: ST-510 with Lance



ORDER # | PRESSURE | TEMP. | FLOW RATE | INLET | OUTLET .75 lb 200510550 362 PSI 122° F 8 GPM 1/2" FPT 1/2" FPT



Additional Accessories Sold Separately

36 inches long



ST-860D STEAM GUN (wet steam)

Made from aluminum and stainless steel, the ST-860D is highly resistant to high temps and chemicals. Hose connection is positioned in the front of the gun for better handling and keeping the heat away from the operators hand and body. Economical version of the ST-4000.

ORDER #	PRESSURE	ТЕМР.	FLOW RATE	INLET	OUTLET	WEIGHT
200860550	290 PSI	392° F	7.8 GPM	1/4" FPT	1/4" FPT	1.25 lb
 Designed 	with operato	r safety	in mind			

- Designed with operator safety in mind
- Lightweight
- Wet steam application
- Chemical resistant



www.youtube.com/wa tch?v=-y-z7ikKJh8

ALSO AVAILABLE: ST-860D with Lance



SA-3240 INLINE HYDRO EXCAVATION SPRAY GUN

FLOW ORDER # PRESSURE TEMP. INLET **OUTLET** WEIGHT RATE 403240510 3200 PSI 300° F | 16 GPM | 1/2" FPT | 1/2" FPT 1.85 lb

- Impact resistant trigger guard
- Horizontal flow-through design
- Safer than a ball valve

KEW ADAPTER

ORDER # 202300350

- Easily convert any SUTTNER 1/4" trigger gun to the KEW Female Quick Release coupling
- Requires a 14mm Allen wrench
- Ideal for quick connecting/releasing lances and accessories
- Made from durable brass with a thick plastic outer shell
- Max Temperature: 300°F
- Max Pressure: 3600 PSI

ALSO AVAILABLE & Sold Separately





#040001258







SHOULDER SUPPORT

ORDER # DESCRIPTION 202705590 Use for ST-2700 spray guns

 Helps reduce fatigue when used in high pressure applications

COMPLETE SPRAY GUN/LANCE ASSEMBLY

Just attach assembly to your pressure washer hose and you are ready to go. Complete assembly includes gun, lance, quick connect socket and plug and 5 spray nozzles.

ORDER # DESCRIPTION Q99950xx1 Gun/Lance Assembly

XX = Specify Nozzle Size: 3.0, 3.5, 4.0, 4.5, 5.0, 5.5, 6.0





- rated at 5000 PSI
- 36" molded grip nickle chrome plated lance with adjustable handle
- 3/8" M Q.C. plug & 1/4" FPT socket allows guick attachment of nozzle and accessories
- 5 quick nozzles (0°,15°, 25°, 40° & soap) in attached nozzle holder

COMPLETE SPRAY GUN/LANCE ASSEMBLY

Just attach assembly to your pressure washer hose and you are ready to go. Complete assembly includes gun, lance, side handle, quick connect socket and plug and 5 spray nozzles.

ORDER # DESCRIPTION 9991500xx | Gun/Lance Assembly

XX = Specify Nozzle Size:







- The ST-1500 is Suttner's most popular spray gun
- 36" nickle plated lance to resist corrosion
- 1/4" FPT socket allows quick attachment of nozzle and accessories
- Adjustable side handle for comfort and control
- 5 guick connect nozzles
- Nozzle holder fits 1/4 lance



All Suttner lances threads are rolled on providing consistent sealing that are four times the strength than regular cut threads

SHIPPING LANCES

Lances 48 inches and longer will be assessed with an additional handling charge by UPS.

ST-001 LANCES (stainless steel)

	•						
ORDER #	PRESSURE	TEMP.	LENGTH	INLET	OUTLET	WEIGHT	BOX QTY
070002008	6000 PSI	300° F	8 in.	1/4" MPT	1/4" MPT	.18 lb	60
070003048	6000 PSI	300° F	12 in.	1/4" MPT	1/4" MPT	.27 lb	50
070004572	6000 PSI	300° F	18 in.	1/4" MPT	1/4" MPT	.40 lb	50
070005001	6000 PSI	300° F	20 in.	1/8" MPT	1/8" MPT	.50 lb	50
070006008	6000 PSI	300° F	24 in.	1/4" MPT	1/4" MPT	.54 lb	50
070009004	7300 PSI	300° F	36 in.	1/4" MPT	1/4" MPT	.80 lb	50
070009008	6000 PSI	300° F	36 in.	1/4" MPT	1/4" MPT	.80 lb	40
070012008	6000 PSI	300° F	47 in.	1/4" MPT	1/4" MPT	1.04 lb	50

- Threads are rolled on providing consistent sealing and four times the strength than cut threads
- Chemical resistant

ST-001 LANCE (stainless steel) w/ ST-2 LANCE INSULATOR

Insulator adjusts anywhere on lance for desired ergonomic position and can be removed

ORDER #	PRESSURE	TEMP.	LENGTH	INLET	OUTLET	WEIGHT	BOX QTY
999072510	6000 PSI	300° F	36 in.	1/4" MPT	1/4" MPT	1.10 lb	25

- Threads are rolled on providing consistent sealing and four times the strength than cut threads
- Chemical resistant

ST-002 MOLDED GRIP LANCES (stainless steel)

ORDER #	PRESSURE	TEMP.	LENGTH	INLET	OUTLET	WEIGHT	BOX QTY
070009009	6000 PSI	300° F	36 in.	1/4" MPT	1/4" MPT	1.10 lb	20
070012002	7300 PSI	300° F	47 in.	1/4" MPT	1/4" MPT	1.88 lb	20
070012009	6000 PSI	300° F	47 in.	1/4" MPT	1/4" MPT	1.58 lb	20

- Comfort technology designed molded grip conforms to the curvature of the hand, allowing to comfortably change positions
- Linear aeration provides continuous air flow between hand and exclusive
- Suttner "star shaped" grip
- Grip is directly molded on the lance providing protection and strength
- Favorite molded grip lance design in the industry
- Threads are rolled on providing consistent sealing and four times the strength than cut threads
- Chemical resistant

ST-003 LANCES (nickel chrome plated steel)

Suitable when using corrosive chemicals. Our most popular lances for cold or hot water applications.

ORDER #	PRESSURE	ТЕМР.	LENGTH	INLET	OUTLET	WEIGHT	BOX QTY
070000025	6000 PSI	300° F	12 in	1/4" MPT	1/4" MPT	.34 lb	100
070000026	6000 PSI	300° F	18 in	1/4" MPT	1/4" MPT	.46 lb	100
070000040	6000 PSI	300° F	24 in	1/4" MPT	1/4" MPT	.64 lb	50
070000055	6000 PSI	300° F	36 in	1/4" MPT	1/4" MPT	.96 lb	50
070000070	6000 PSI	300° F	47 in	1/4" MPT	1/4" MPT	1.28 lb	40
070000080	6000 PSI	300° F	60 in	1/4" MPT	1/4" MPT	1.58 lb	40
070000090	6000 PSI	300° F	79 in	1/4" MPT	1/4" MPT	2.17 lb	40

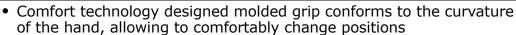
- Nickel chrome plated steel to prevent rusting
- Threads are rolled on providing consistent sealing and four times the strength than cut threads

ST-007 MOLDED GRIP LANCES

(nickel chrome plated steel)

Our most popular lances for cold or hot water applications.

ORDER #	PRESSURE	TEMP.	LENGTH	INLET	OUTLET	WEIGHT	BOX QTY
070000330	6000 PSI	300° F	12 in	1/4" MPT	1/4" MPT	.65 lb	40
070000240	6000 PSI	300° F	18 in	1/4" MPT	1/4" MPT	.90 lb	40
070000260	6000 PSI	300° F	18 in	1/4" MPT	1/8" FPT	.88 lb	40
070000180	6000 PSI	300° F	24 in	1/4" MPT	1/4" MPT	.95 lb	30
070000470	6000 PSI	300° F	36 in	1/4" MPT	1/4" MPT	1.28 lb	30
070000210	6000 PSI	300° F	47 in	1/4" MPT	1/4" MPT	1.84 lb	20
070000220	6000 PSI	300° F	60 in	1/4" MPT	1/4" MPT	2.14 lb	20
070000230	6000 PSI	300° F	79 in	1/4" MPT	1/4" MPT	2.70 lb	20
079600470	6000 PSI	300° F	36 in	1/4" MPT	1/4" MPT	1.60 lb	



- Linear aeration provides continuous air flow between hand and exclusive
- Suttner "star shaped" grip
- Grip is directly molded on the lance providing protection and strength
- Threads are rolled on providing consistent sealing and four times the strength than cut threads
- Chemical resistant



#079600470 (comes with side handle)



#070000260 1/8" female outlet ideal for car washes



ST-009L VENTED GRIP LANCES

(nickel chrome plated steel)

Suitable when using corrosive chemicals. Our most popular lances for cold or hot water applications.

ORDER #	PRESSURE	TEMP.	LENGTH	INLET	OUTLET		BOX QTY
200009506	6000 PSI	300° F	24 in	1/4" MPT	1/4" MPT	1.08 lb	10
200009509	6000 PSI	300° F	36 in	1/4" MPT	1/4" MPT	1.46 lb	10
200009512	6000 PSI	300° F	47 in	1/4" MPT	1/4" MPT	2.20 lb	10
200009515	6000 PSI	300° F	60 in	1/4" MPT	1/4" MPT	2.42 lb	10
200009519	6000 PSI	300° F	79 in	1/4" MPT	1/4" MPT	2.94 lb	10

- Vented grip easily adjusts anywhere on lance for anyone's desired ergonomic position
- Comes with ST-004 nozzle protector (page 45)
- Vented grip allows heat to dissipate providing a cooler handle
- Threads are rolled on providing consistent sealing and four times the strength than cut threads

NEW!

ST-29 MOLDED GRIP LANCES (stainless steel)

ORDER #	PRESSURE	TEMP.	LENGTH	INLET	OUTLET	WEIGHT	COLOR
200029315	6000 PSI	300° F	36 in.	1/4" FPT	1/4" FPT	1.10 lb.	Blue
200029316	6000 PSI	300° F	36 in.	1/4" FPT	1/4" FPT	1.10 lb.	Yellow
200029317	6000 PSI	300° F	36 in.	1/4" FPT	1/4" FPT	1.10 lb.	Green
200029318	6000 PSI	300° F	36 in.	1/4" FPT	1/4" FPT	1.10 lb.	Red



- Comfortable grip
- Ergonomic shape
- Heat-proof insulation
- Chemical resistant
- See HACCP section for additional products, pages 163-168

ST-129 MOLDED GRIP LANCES (stainless steel)

ORDER #	PRESSURE	TEMP.	LENGTH	INLET	OUTLET	WEIGHT
200129140	5800 PSI	302° F	20 in.	1/4" MPT	1/4" FPT	.9 lb
200129145	5800 PSI	302° F	28 in.	1/4" MPT	1/4" FPT	1.25 lb

- Threads are rolled on providing consistent sealing and four times the strength than cut threads
- Female outlet
- 300 MM insulation
- Grip is directly molded on the lance providing protection and strength
- Ergonomic shape
- Chemical resistant

ST-3600 LANCES (stainless steel)

This **8700 PSI** rated stainless steel lance is the perfect fit for the ST-3600 spray gun. The stainless steel construction is ideal for chemical applications.

ORDER #	PRESSURE	TEMP.	LENGTH	INLET	OUTLET	WEIGHT
203600400	8700 PSI	300° F	20 in	1/2" MPT	1/4" FPT	2.35 lb
203600402	8700 PSI	300° F	40 in	1/2" MPT	1/4" FPT	3.00 lb

- Threads are rolled on providing consistent sealing and four times the strength than cut threads
- Adjustable handle
- Chemical resistant
- Two different lengths available

1/2" HYDRO EXCAVATION COATED LANCES

ORDER #	PRESSURE	TEMP.	LENGTH	INLET	OUTLET
203600424	8700 PSI	300° F	48 in	1/2" MPT	1/2" MPT
203600421	8700 PSI	300° F	72 in	1/2" MPT	1/2" MPT

- Coated durable stainless steel lance
- 1/2" male threads
- Spark resistant coating
- Resistance to UV, chemical exposure and mechanical stresses, oil, fuels, salts and thinned acids


1/2" HYDRO EXCAVATION LANCES

Aluminum Sch. 80

ORDER #	PRESSURE	TEMP.	LENGTH	INLET	OUTLET
071220003	4000 PSI	300° F	36 in	1/2" MPT	1/2" MPT
071220004	4000 PSI	300° F	48 in	1/2" MPT	1/2" MPT
071220005	4000 PSI	300° F	60 in	1/2" MPT	1/2" MPT
071220006	4000 PSI	300° F	72 in	1/2" MPT	1/2" MPT

Plated Steel Sch. 40

ORDER #	PRESSURE	TEMP.	LENGTH	INLET	OUTLET
071210003	4000 PSI	300° F	36 in	1/2" MPT	1/2" MPT
071210004	4000 PSI	300° F	48 in	1/2" MPT	1/2" MPT
071210005	4000 PSI	300° F	60 in	1/2" MPT	1/2" MPT
071210006	4000 PSI	300° F	72 in	1/2" MPT	1/2" MPT



*ALSO AVAILABLE: 1/2" LANCE SIDE HANDLE

• For 1/2" Hydro Excavation Lances





TEMPERATURE GAUGE

- Mounts easily to any spray lance
- Available for 1/4" (200097425) & 1/2" (200097420) Lances
- Simple way to monitor water temperature
- Great tool for service technicians



Shown on 1/4" Lance as an example. Assembly not included.





LANCE BENDER (stainless steel)

Stainless steel lance bender for 1/4" lances.

ORDER #MATERIALSIZEWEIGHT040003600Stainless Steel1/4" Lances.60 lb

- Saves time and money
- Great for service trucks
- Add 15° to your own lances





15° Bend Available On All Lances

- Added charge for bend
- When placing order to bend, add "B" to end of part number (example: 070000470B)





NOZZLE HOLDER (for 1/4" lance)

Easy access to nozzles.

ORDER #	MATERIAL	TEMP.	WEIGHT
020002515	Soft durable polymer	150° F	.10 lb

Holds (4) of your most commonly used 1/4"
 Quick Connect nozzles for quick and easy access



Slides over 1/4" lance

ST-2 LANCE INSULATOR

Insulates a bare lance and conforms to the curvature of the hand allowing for longer working hours.

ORDER #			WEIGHT	BOX QTY
200002510	300° F	12 in	.28 lb	50

- Easily adjusts anywhere on lance for anyone's desired ergonomic position
- Durable hardened plastic



ST-009 LANCE HANDLES

Helps manage the lance with ease and work longer hours.

respectively and the same with case and work tonger mounts										
ORDER #	DESCRIPTION	WEIGHT	BOX QTY							
200009600	Secures to any 1/4" lance	.28 lb	200							
200009700	Secures to molded grip	.28 lb								

- #200009600 easily adjusts anywhere on a 1/4" metal lance for anyone's desired position
- Hand fits comfortably and secure around "star shaped" grip
- #200009700 easily adjusts anywhere on a Suttner molded grip lance for anyone's desired ergonomic position

ST-9 & ST-9H VENTED LANCE GRIPS

ORDER #	DESCRIPTION	LENGTH	WEIGHT	BOX QTY
200009510	Vented grip	15 in	.38 lb	100
200009520	Vented grip w/ side handle	15 in	.62 lb	100

 Vented grip allows heat to dissipate providing a cooler handle Easily adjusts anywhere on lance for anyone's desired ergonomic position



LANCE HOLDER MOUNT

ORDER #	DESCRIPTION	(HXWXD)	WEIGHT
040002055	Mounting bracket for spray guns / lances	2.25 x 8.81 x 2.31 inches	.85 lb

- Mounting bracket for spray guns / lances
- Perfect for mounting Suttner's ST-175 foam to rinse lance
- Stainless steel



LANCE HOLDER

ORDER #	LENGTH	DIAMETER	WEIGHT
105630	21.65 in.	2.36 in	3.8 lb

- Easily store lances when not in use
- Stainless steel

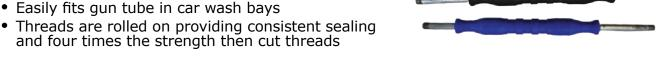


FLEX WAND (galvanized)

Popular car wash choice and for hard to reach applications.

ORDER #	PRESSURE	TEMP.	LENGTH	INLET	OUTLET	WEIGHT	COLOR
90000080	2500 PSI	200° F	18 in	1/4" MPT	1/4" MPT x 1/8" FPT	.89 lb	Black
900000081	2500 PSI	200° F	18 in	1/4" MPT	1/4" MPT x 1/4" MPT	.89 lb	Blue

- Flexes 180° and returns if pulled or driven over
- Prevents broken lances
- Threads are rolled on providing consistent sealing and four times the strength then cut threads





#200085712 (w/ side handle attaches to either side)

ST-85 PUSH/PULL LANCES (hard to reach areas)

Hard to reach applications, such as gutters, underneath fender walls, truck bellies and heavy equipment. Lance angles from 20° to 90°.

ORDER #	PRESSURE	TEMP.	LENGTH	INLET	OUTLET	WEIGHT
200085710 (no handle)	3050 PSI	300° F	33 in	1/4" FPT	1/4" FPT	2.22 lb
200085712 (with handle)	3050 PSI	300° F	33 in	1/4" FPT	1/4" FPT	2.42 lb

- Side handle can be mounted on the left or right side of the lance
- Great for hard to reach applications such as gutters, decks, underneath fender walls, truck bellies and heavy equipment
- Cleans hard to reach areas easier; saving time and money
- Vented grip can be adjusted to make the lance angle from 20° up to 90°







https://www.youtube.com /watch?time_continue=1& v=CAIBIbQB3Uk&feature= emb_logo







ST-357 TWIN TURBO NOZZLE LANCES

The increased tearing action of the rotating spray is ideal for hard surface applications, such as concrete graffiti cleaning or caked mud on heavy equipment.

ORDER #	PRESSURE	ТЕМР.	LENGTH	INLET	ORIFICE	WEIGHT	NOZZLE REPAIR KIT
999357530	3625 PSI	190° F	42 in	1/4" MPT	2 x 3.0	2.68 lb	200357130
999357535	3625 PSI	190° F	42 in	1/4" MPT	2 x 3.5	2.68 lb	200357135
999357540	3625 PSI	190° F	42 in	1/4" MPT	2 x 4.0	2.68 lb	200357140
999357545	3625 PSI	190° F	42 in	1/4" MPT	2 x 4.5	2.68 lb	200357145
999357550	3625 PSI	190° F	42 in	1/4" MPT	2 x 5.0	2.68 lb	200357150
999357555	3625 PSI	190° F	42 in	1/4" MPT	2 x 5.5	2.68 lb	200357155
999357560	3625 PSI	190° F	42 in	1/4" MPT	2 x 6.0	2.68 lb	200357160
999357570	3625 PSI	190° F	42 in	1/4" MPT	2 x 7.0	2.68 lb	200357170
999357580	3625 PSI	190° F	42 in	1/4" MPT	2 x 8.0	2.68 lb	200357180
999357590	3625 PSI	190° F	42 in	1/4" MPT	2 x 9.0	2.68 lb	200357190
999357510	3625 PSI	190° F	42 in	1/4" MPT	2 x 10.0	2.68 lb	200357110

- Increases cleaning efficiency by as much as 375%
- The 0° rotation creates a cleaning and tearing action
- The two turbo nozzles cover twice the amount of surface are resulting in saving time and money



ST-456 TWIN TURBO NOZZLE LANCES

5070 PSI The increased tearing action of the rotating spray is ideal for hard surface applications, such as concrete graffiti cleaning or caked mud on heavy equipment.

ORDER #	PRESSURE	TEMP.	LENGTH	INLET	ORIFICE	WEIGHT	NOZZLE REPAIR KIT
999456530	5070 PSI	200° F	42 in	1/4" MPT	2 x 3.0	3.2 lb	200456130
999456535	5070 PSI	200° F	42 in	1/4" MPT	2 x 3.5	3.2 lb	200456135
999456540	5070 PSI	200° F	42 in	1/4" MPT	2 x 4.0	3.2 lb	200456140
999456545	5070 PSI	200° F	42 in	1/4" MPT	2 x 4.5	3.2 lb	200456145
999456550	5070 PSI	200° F	42 in	1/4" MPT	2 x 5.0	3.2 lb	200456150
999456555	5070 PSI	200° F	42 in	1/4" MPT	2 x 5.5	3.2 lb	200456155
999456560	5070 PSI	200° F	42 in	1/4" MPT	2 x 6.0	3.2 lb	200456160
999456570	5070 PSI	200° F	42 in	1/4" MPT	2 x 7.0	3.2 lb	200456170
999456580	5070 PSI	200° F	42 in	1/4" MPT	2 x 8.0	3.2 lb	200456180

- Increases cleaning efficiency by as much as 375%
- The 0° rotation creates a cleaning and tearing action
- The two turbo nozzles cover twice the amount of surface are resulting in saving time and money



* Lances not sold separately

6000 PSI

ST-457 TWIN TURBO NOZZLE LANCES

The increased tearing action of the rotating spray is ideal for hard surface applications, such as concrete graffiti cleaning or caked mud on heavy equipment.

ORDER #	PRESSURE	ТЕМР.	LENGTH	INLET	ORIFICE	WEIGHT	NOZZLE REPAIR KIT
999457530	6000 PSI	212° F	42 in	1/4" MPT	2 x 3.0	4.28 lb	200457130
999457535	6000 PSI	212° F	42 in	1/4" MPT	2 x 3.5	4.28 lb	200457135
999457540	6000 PSI	212° F	42 in	1/4" MPT	2 x 4.0	4.28 lb	200457140
999457545	6000 PSI	212° F	42 in	1/4" MPT	2 x 4.5	4.28 lb	200457145
999457550	6000 PSI	212° F	42 in	1/4" MPT	2 x 5.0	4.28 lb	200457150
999457555	6000 PSI	212° F	42 in	1/4" MPT	2 x 5.5	4.28 lb	200457155
999457560	6000 PSI	212° F	42 in	1/4" MPT	2 x 6.0	4.28 lb	200457160
999457570	6000 PSI	212° F	42 in	1/4" MPT	2 x 7.0	4.28 lb	200457170
999457580	6000 PSI	212° F	42 in	1/4" MPT	2 x 8.0	4.28 lb	200457180
999457590	6000 PSI	212° F	42 in	1/4" MPT	2 x 9.0	4.28 lb	200457190
999457510	6000 PSI	212° F	42 in	1/4" MPT	2 x 10.0	4.28 lb	200457110

- Increases cleaning efficiency by as much as 375%
- The 0° rotation creates a cleaning and tearing action
- The two turbo nozzles cover twice the amount of surface are resulting in saving time and money



* Lances not sold separately

ST-53 DUAL LANCES (plated steel)

For use when high and low pressures are needed. For example, spraying cleaning agents with low pressure through an injector valve and then cleaning with high pressure.

ORDER #	PRESSURE	TEMP.	LENGTH	INLET	PRESSURE OUTLET	NOZZLE	WEIGHT	BOX QTY
200053500	3625 PSI	300° F	38 in	1/4" MPT	1/4" F x 1/4" Soap	65° x 30.0	2.72 lb	30
200053565	3625 PSI	300° F	72 in	1/4" MPT	1/4" F x 1/4" Soap	65° x 30.0	5.50 lb	30



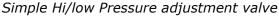
Repair Kits: Knob Assembly #120000005 Complete Valve Kit #120000010

- High or low pressure operation is controlled by twisting the valve knob
- Threads are rolled on providing consistent sealing and four times the strength than cut threads
- **NOTE: No bend in the 72 inch dual lance

ST-53.2 DUAL LANCE (stainless steel)

Perfect for all heavy industrial high pressure spray application.

ORDER #	PRESSURE	ТЕМР.	LENGTH	INLET	PRESSURE OUTLET	NOZZLE	WEIGHT	BOX QTY
517053600	5800 PSI	302° F	38.5 in	1/4" MPT	1/4" F x 1/4" Soap	65° x 30.0	2.75 lb	12





- For the serious high pressure spray contractors choice
- Features our comfortable ergonomic shaped cool & compact molded grip resistant to heat
- Chemical resistant
- Soap nozzle included
- Easy Hi/Low pressure adjustment handling
- Premium dual-purpose lance that adds extreme versatility to your tools and accessories
- * Stainless steel soap nozzle available



All stainless steel valve

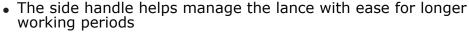
ST-54 DUAL LANCES (plated steel)

For use when high and low pressures are needed. For example, spraying cleaning agents with low pressure through an injector valve and then cleaning with high pressure.

ORDER #	PRESSURE	ТЕМР.	LENGTH	INLET	PRESSURE OUTLET	NOZZLE	WEIGHT	BOX QTY
200054500	4500 PSI	300° F	38 in	1/4" MPT	1/4" F x 1/4" Soap	65° x 30.0	2.72 lb	12
200054501	4500 PSI	300° F	38 in	1/4" MPT	1/4" F x 1/4" Soap	65° × 40.0	2.72 lb	12
200054530	4500 PSI	300° F	47 in	1/4" MPT	1/4" F x 1/4" Soap	65° x 30.0	3.40 lb	12
200054531	4500 PSI	300° F	47 in	1/4" MPT	1/4" F x 1/4" Soap	40° × 40.0	3.40 lb	12
200054565	4500 PSI	300° F	72 in	1/4" MPT	1/4" F x 1/4" Soap	65° x 30.0	5.50 lb	12

Repair Kits: Handle Assembly #200054450 Complete Valve Kit #200054492

 High or low pressure operation is controlled by twisting the side of the handle



• Threads are rolled on providing consistent sealing and four times the strength than cut threads

Soap nozzle included

**NOTE: No bend in the 72 inch dual lance

#200054531



ST-54 DUAL LANCE (plated steel)

For use when high and low pressures are needed. For example, spraying cleaning agents with low pressure through an injector valve and then cleaning with high pressure.

ORD	ER#	PRESSURE	ТЕМР.	LENGTH	INLET	PRESSURE OUTLET	NOZZLE	WEIGHT	BOX QTY
20005	54800	4500 PSI	300° F	38 in	1/4" MPT	1/4" F x 1/4" Soap	65° x 30.0	2.72 lb	30

Repair Kits: Handle Assembly #200054450 Complete Valve Kit #200054492

 High or low pressure operation is controlled by twisting the side of the handle

 The side handle helps manage the lance with ease for longer working periods

 Threads are rolled on providing consistent sealing and four times the strength than cut threads

No bend in this lance

Soap nozzle included



Lances

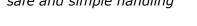
ST-54.2 DUAL LANCE (stainless steel)

Perfect for all heavy industrial high pressure spray application.

ORDER #	PRESSURE	ТЕМР.	LENGTH	INLET	PRESSURE OUTLET	NOZZLE	WEIGHT	BOX QTY
517054600	5800 PSI	302° F	38.5 in	1/4" MPT	1/4" F x 1/4" Soap	65° x 30.0	3.20 lb	12



Ergonomic side handle for safe and simple handling



- For the serious high pressure spray contractors choice
- Features our comfortable ergonomic shaped cool & compact molded grip resistant to heat
- Chemical resistant
- Easy Hi/Low pressure adjustment handling
- Premium dual-purpose lance that adds extreme versatility to your tools and accessories
- * Stainless steel soap nozzle available



All stainless steel valve

ST-154 DUAL LANCES (high psi, stainless steel)

The side handle grip makes an effortless adjustment of the water jet during operation possible. A long casting point jet or a progressive cone like spray jet can be set.

ORDER #	PRESSURE	ТЕМР.	LENGTH	INLET	PRESSURE OUTLET	NOZZLE	WEIGHT
200154500	7250 PSI	300° F	38 in	1/4" MPT	1/4" F x 1/4" Soap	65° x 30.0	2.62 lb
200154550	7250 PSI	300° F	50 in	1/4" MPT	1/4" F x 1/4" Soap	65° x 30.0	3.46 lb

Repair Kits: Handle Assembly #200154400 Complete Valve Kit #200154490



- High or low pressure operation is controlled by twisting the side handle
- Side handle helps manage the lance with ease for longer working periods
- Lance is equipped with a 65° x 30.0 brass soap nozzle
- Threads are rolled on providing consistent sealing and four times the strength than cut threads

STAINLESS STEEL LONGCAST LANCE

Works great for cleaning heavy mud equipment

ORDER #	PRESSURE	TEMP.	LENGTH	INLET	FLOW RATE	WEIGHT
200078520	2200 PSI	300° F	38 in	1/2" FPT	21 GPM	2.82 lb

Repair Kits: Handle Kit #200078301 Piston Kit #200078300

• The side handle grip makes an effortless adjustment of the water jet during operation possible

Easily change from full jet to conical spray jet spraying

Works well with low and high pressure pumps

Vented grip lance



Longcast Stainless Steel Nozzle

SOLD SEPARATELY

ORDER #	DESCRIPTION
200078412	Nozzle ST-78 longcast 1.2 mm
200078415	Nozzle ST-78 longcast 1.5 mm
200078418	Nozzle ST-78 longcast 1.8 mm
200078420	Nozzle ST-78 longcast 2.0 mm
200078423	Nozzle ST-78 longcast 2.3 mm
200078425	Nozzle ST-78 longcast 2.5 mm
200078430	Nozzle ST-78 longcast 3.0 mm
200078435	Nozzle ST-78 longcast 3.5 mm
200078440	Nozzle ST-78 longcast 4.0 mm
200078445	Nozzle ST-78 longcast 4.5 mm
200078450	Nozzle ST-78 longcast 5.0 mm
200078470	Nozzle ST-78 longcast 7.0 mm





Long casting full jet.



Progressive, conical spray jet.



Scan QR code to watch a short demo

https://www.youtube.c om/watch?v=phLF4Z00 YSk&feature=emb_logo

Nozzle needs to be sized to customer's machine

UNDERBODY LANCE

Ideal for rinsing mud, dirt, snow or salt from under your car/truck underbody. Comes with our ST-601 Inline Spray Gun or ST-601 Weep Inline Spray Gun. Connects to your existing pressure washer. Light in weight and rolls easy with a long reach.

ORDER #	SPRAY GUN	PRESSURE	TEMP.	INLET	LENGTH	WEIGHT
200097810	ST-601	3000 PSI	300° F	3/8" F	67 in	6 lb
200097813	ST-601 Weep	3000 PSI	300° F	3/8" F	67 in	6 lb

- Lightweight and rolls easily for a long reach
- Remove mud, dirt, snow or salt from the underbody of your vehicle.
- Stainless steel lance
- Comes with the ST-601 Inline Spray Gun and connects to existing pressure washer hose
- The ergonomic lance reduces fatigue
- Uses (3) threaded MEG nozzles



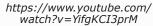


















*Sold Separately see page 145



Whether its Quick Connect, Threaded or Turbo, Suttner America's nozzles are made from high quality material and built to last

CHOOSING THE RIGHT NOZZLE ORIFICE SIZE FOR YOUR MACHINE

The orifice size of the nozzle determines the operating pressure of your machine. As a rule of thumb, the smaller the orifice, the greater the restriction of water flowing through the machine. This causes the pressure to increase.

- Choosing a nozzle with too large an orifice will reduce operating pressure.
- Choosing a nozzle with too small an orifice will limit water flow and possibly create an excessive load on the machine.

Nozzle								Poi	unds	Per S	Squar	e Inc	ch (P	SI)						
Orifice Size		500 PSI	600 PSI	700 PSI	800 PSI	1000 PSI	1500 PSI	2000 PSI	2500 PSI	3000 PSI	3500 PSI	4000 PSI	4500 PSI	5000 PSI	5500 PSI	6000 PSI	6500 PSI	7000 PSI	7500 PSI	8000 PSI
2		.71	.77	.84	.89	1.0	1.2	1.4	1.6	1.7	1.9	2.0	2.1	2.2	2.3	2.4	2.5	2.6	2.7	2.8
2.5		.9	1.0	1.0	1.1	1.3	1.6	1.8	2.0	2.2	2.3	2.5	2.7	2.8	2.9	3.1	3.2	3.3	3.4	3.5
3.0		1.1	1.2	1.3	1.4	1.5	1.8	2.1	2.4	2.6	2.8	3.0	3.2	3.4	3.5	3.7	3.8	4.0	4.1	4.2
3.5		1.3	1.4	1.5	1.6	1.8	2.2	2.5	2.8	3.1	3.3	3.5	3.7	3.9	4.1	4.3	4.5	4.6	4.8	4.9
4.0	(GPM)	1.4	1.6	1.7	1.8	2.0	2.5	2.8	3.2	3.5	3.7	4.0	4.2	4.5	4.7	4.9	5.1	5.3	5.5	5.7
4.5		1.6	1.7	1.9	2.0	2.3	2.8	3.2	3.6	3.9	4.2	4.5	4.8	5.0	5.3	5.5	5.7	6.0	6.2	6.4
5.0	Minute	1.8	1.9	2.1	2.2	2.5	3.1	3.5	4.0	4.3	4.7	5.0	5.3	5.6	5.9	6.1	6.4	6.6	6.8	7.1
5.5	Min	1.9	2.1	2.3	2.5	2.8	3.4	3.9	4.3	4.8	5.1	5.5	5.8	6.2	6.4	6.7	7.0	7.3	7.5	7.8
6.0		2.1	2.3	2.5	2.7	3.0	3.7	4.2	4.7	5.2	5.6	6.0	6.4	6.7	7.0	7.3	7.6	7.9	8.2	8.5
6.5	Gallons Per	2.3	2.5	2.7	2.9	3.3	4.0	4.6	5.1	5.6	6.1	6.5	6.9	7.3	7.6	8.0	8.3	8.6	8.9	9.2
7.0	llon	2.5	2.7	2.9	3.1	3.5	4.3	4.9	5.5	6.1	6.5	7.0	7.4	7.8	8.2	8.6	8.9	9.3	9.6	9.9
7.5	Gal	2.7	2.9	3.1	3.4	3.8	4.6	5.3	5.9	6.5	7.0	7.5	8.0	8.4	8.8	9.2	9.6	9.9	10.3	10.6
8.0		2.8	3.1	3.4	3.6	4.0	4.9	5.7	6.3	6.9	7.5	8.0	8.5	8.9	9.4	9.8	10.2	10.6	11.0	11.3
9.0		3.2	3.5	3.8	4.0	4.5	5.5	6.4	7.1	7.8	8.4	9.0	9.6	10.1	10.6	11.0	11.5	11.9	12.3	12.7
10		3.5	3.9	4.2	4.5	5.0	6.1	7.1	7.9	8.7	9.4	10.0	10.6	11.2	11.7	12.2	12.7	13.2	13.7	14.1
12		4.2	4.6	5.0	5.4	6.0	7.3	8.5	9.5	10.4	11.2	12.0	12.7	13.4	14.1	14.7	15.3	15.9	16.4	17.0
15		5.3	5.8	6.3	6.7	7.5	9.2	10.6	11.9	13.0	14.1	15.0	15.9	16.8	17.6	18.4	19.1	19.8	20.5	21.2

Use the table to select the properly sized nozzle for your machine. Determine the nozzle size by matching the operating pressure (PSI) of your machine to the gallons per minute (GPM).

RED 0° NOZZLE



USES: Removing weeds from sidewalk cracks, stubborn stains and chewing gum from concrete, masonry, aluminum, steel, caked mud and cleaning under lawn mowers.

This is a blasting nozzle. It delivers a very concentrated stream of water. Care should be used to avoid gouging wood or damaging fragile surfaces.

YELLOW 15° NOZZLE



USES: Surface preparation (removing peeling paint and mildew stains), cleaning gutters, downspouts, removing bugs and grime from cars and trucks.

This is a chiseling nozzle. The spray should be directed at a 45° angle to the surface and used like a scraper to remove paint, grease and dirt.

GREEN 25° NOZZLE



USES: Wet-sweeping leaves from walks, curbs and driveways, cleaning stable floors, washing swimming pools and cleaning barbecue grills.

This is a flushing nozzle. With a more narrow spray pattern than the 40° nozzle and with more concentrated spray pressure, this nozzle is best suited for flushing dirt, mud and grime.

WHITE 40° NOZZLE



USES: Washing down siding on homes, cleaning windows, washing vehicles, spraying sidewalks, driveways and patios.

This is a wash nozzle. Its wide spray pattern disperses the water pressure over a large area and is recommended for rinsing and moderate washing.

BLACK 65° NOZZLE



USES: For applications using soaps and chemicals. Wide spray angle allows for even and broad applications for use on cars, siding and patios.

This is a soap nozzle. Its wide angle spray pattern disperses soaps or chemicals over a large area.

Spraying Systems Co.°

QUICK CONNECT NOZZLESFor applications requiring quick exchange of different degree nozzles



Available in Sets of 5 #999504000



Scan QR code to watch a short demo

www.youtube.com/watc h?v=GRvP8CQBDas

- 1/4" quick connect or disconnect design
- Spray angles range from high impact solid stream to 0° to 40° flat spray
- · QCMEG include color coded protective nozzle guards identify nozzle degree

or applications rec	juiring quici	k excriariye o	i unierent de	gree mozzies
ORIFICE SIZE	0° (Red)	15° (Yellow)	25° (Green)	40° (White)
2.0	_	900001520	900002520	_
2.5	_	_	900002525	_
3.0	90000D30	900001530	900002530	900004030
3.5	900000D35	900001535	900002535	900004035
4.0	900000D40	900001540	900002540	900004040
4.5	900000D45	900001545	900002545	900004045
5.0	900000D50	900001550	900002550	900004050
5.5	900000D55	900001555	900002555	900004055
6.0	900000D60	900001560	900002560	900004060
6.5	900000D65	900001565	900002565	900004065
7.0	900000D70	900001570	900002570	900004070
7.5	900000D75	900001575	900002575	900004075
8.0	900000D80	900001580	900002580	900004080
9.0	900000D90	900001590	900002590	900004090
10.0	900000D10	900001510	900002510	900004010
12.0	900000D12	900001512	900002512	900004012
15.0	900000D15	900001515	900002515	900004015
20.0	90000D20	900015D20		_
30.0 Special Order	_	900015D30	_	_
35.0 Special Order	_	900015D35	_	_

ALSO AVAILABLE: Quick Connect Soap Nozzle

ORIFICE SIZE	25° SOAP (Black)	65° SOAP (Black)
40.0	9000S2540	1
40.0	I	839006540





For applications requiring quick exchange of different degree nozzles



#999544000





- 1/4" quick connect or disconnect design
- Spray angles range from high impact solid stream to 0° to 40° flat spray
- QCMEG include color coded protective nozzle guards identify nozzle degree

	аррисаціонз ге	quiring quic	K CXCHarige of	annerent de	gree mozzies
	ORIFICE SIZE	0° (Red)	15° (Yellow)	25° (Green)	40° (White)
	2.0	_	400001520	400002520	400004020
	2.5	_	400001525	400002525	_
	3.0	400000D30	400001530	400002530	400004030
	3.5	400000D35	400001535	400002535	400004035
	4.0	400000D40	400001540	400002540	400004040
	4.5	400000D45	400001545	400002545	400004045
ř	5.0	400000D50	400001550	400002550	400004050
	5.5	400000D55	400001555	400002555	400004055
r	6.0	400000D60	400001560	400002560	400004060
	6.5	400000D65	400001565	400002565	400004065
	7.0	40000D70	400001570	400002570	400004070
	7.5	400000D75	400001575	400002575	400004075
	8.0	400000D80	400001580	400002580	400004080
	8.5	400000D85	400001585	400002585	400004085
	9.0	400000D90	400001590	400002590	400004090
	10.0	400000D10	400001510	400002510	400004010
ָ	12.0	40000D12	400001512	400002512	400004012
	15.0	400000D15	400001515	400002515	_
	20.0	40000D20	_	_	_

QUICK CONNECT NOZZLE SETS

ORDER #	PRESSURE	TEMP.	NOZZLE SIZE	COLOR
125852040	5800 PSI	300° F	4.0	Brown
125852045	5800 PSI	300° F	4.5	Green
125852050	5800 PSI	300° F	5.0	Black
125852070	5800 PSI	300° F	7.0	Orange

- Easily change from one nozzle to another
- Nozzle spray angles: 0°, 15°, 40° and soap nozzle
- Professional stainless steel nozzle inserts
- Different color for different nozzle sizes











1/8" MPT NOZZLES (hardened stainless steel)

Ideal for one nozzle applications and quick exchange is not needed

ORIFICE SIZE	15°	25°	40°	50°	65°
1.0	828001501			1	-
1.5	828015015	l	_	ı	ı
2.0	1	828025020		ı	828506520
2.5	828015025	1	_	1	1
3.0	828201530	1	828404030	1	1
3.5	828015035	1	-	-	1
4.0	828401540	828402540	828404040	_	_
4.5	828401545	828402545	_	1	1
5.0	828601550	l		828505050	828506550
5.5	828601555	1	-	-	1
6.0	1	828602560		1	
6.5	828601565	828602565	-	1	1
7.0	1	828702570	1	828505070	1
8.0			_		82506580
10.0	_		828104010		_
15.0	828501515	_	_	_	_



- Spray angles range from high impact solid stream 15° to 65° flat spray
- Produce a uniform distribution of small to medium sized drops

ALSO AVAILABLE: 15° Soap (brass)

ORIFICE SIZE	15° (Soap)
15.0	828BR1515
50.0	828BR5050



*Minimal quantities required for special order nozzles

1/4" MPT NOZZLES (hardened stainless steel)

Ideal for one nozzle applications and quick exchange is not needed

- Spray angles range from high impact solid stream 0° to 65° flat spray
- Produce an uniform distribution of small to medium sized drops

ORIFICE SIZE	o°	5 °	15°	25°	40°	50°	65°
1.0	1		1	820202501	820204010	1	_
1.5	1	-	-	820202515	1	I	_
2.0	820200020	_	820201520	820202520	820204020		820206502
3.0	820200003	_	820201530	820202530	820204030	1	820306530
3.5	820200035	_	820201535	820202535	820204035		_
4.0	820300004	820300504	820301540	820302540	820304040	1	820306540
4.5	820400045	_	820401545	820402545	820404045		820406545
5.0	820500005		820501550	820502550	820504050	I	820506550
5.5	820600055		820601555	820602555	820604055	ı	820606555
6.0	820700006	_	820701560	820702560	820704060	820705060	820706560
6.5	820700065		820701565	820702565	820704065		_
7.0	820800007		820801570	820802570	820804070	I	_
7.5	-		820801575			ı	_
8.0	820900008		820901580	820902580	820904080	ı	820906508
9.0	1		820901509		820904090	820905090	820906509
10.0	821000010		821001510	821002510	821004010	ı	821006510
11.0	1		821001511			ı	_
12.0	821000012	821500512	821001512	821002512	821004012	ı	_
15.0	821000015	821500515	821001515	821002515	821504015	ı	821006515
20.0	821000020	821500520	821501520	821002520	821504020	821005020	821006520
25.0	821500025	_	821501525	821502525	821004025		_
30.0	821000030	821500530	821601530	821002530	821604030	1	821006530
35.0	821000035	_	821001535		_	_	
40.0	821000040	_		821002540	821004040		_
50.0	821000050	_	_	_	821004050	_	_
60.0	821000060	821500560		821002560	_	_	



1/4" FPT NOZZLES (hardened stainless steel)

Ideal for one nozzle applications and when quick exchange is not needed



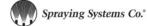
ORIFICE SIZE	0 °	15°	25°	40°
4.0	9WEG0D040	1	9WEG25040	_
4.5	1	9WEG15045	9WEG25045	9WEG40045
5.0	9WEG0D005	9WEG15050	9WEG25050	9WEG40050
5.5	9WEG0D055	9WEG15055	9WEG25055	9WEG40055
6.0	9WEG0D006	1	1	9WEG40060
7.0	1	9WEG15070	9WEG25070	9WEG40070
8.0	9WEG0D008	9WEG15080	9WEG25080	9WEG40080
9.0		9WEG15090	9WEG25090	9WEG40090
10.0	9WEG00D10	9WEG01510	9WEG02510	9WEG04010

• Spray angles range from high impact solid stream 0° to a 40°

1/4" MPT VEEJET NOZZLES (brass)

Ideal for one nozzle applications and when quick exchange is not needed

ORIFICE SIZE	o °	15°	25°	40°	50°	65°	80°
10.0	_	_	8110S2510	8110S4010	_	1	_
15.0		1	8110S2515	1		1	_
20.0	8110S0020	8110S1520	8110S2520	8110S4020	_	1	8110S8020
30.0	8110S0030	820051530	8110S2530	8110S4030		I	_
40.0	_		8110S2540			8110S6540	_
50.0	8110S0050	1	8110S2550	8110S4050	8120S5050	ı	_
60.0	8110S0060	_	8110S2560	8110S4060	_		_
70.0	_	_	8110S2570	_	_		_



ALSO AVAILABLE:

ORIFICE SIZE	25°	65°	110°
1.0	ı	_	811S11001 (S.S)
10.0	812SS2510 (S.S)	8110S6510 (B.R)	_

• High impact spray pattern



ST-004 NOZZLE PROTECTORS w/ BUSHING (protects the cleaning surface)

ORDER #	INLET	OUTLET	WEIGHT
200000003	1/4" FPT	1/4" FPT	.10 lb
200000004	1/4" FPT	1/8" FPT	.10 lb

- Nozzle protection for 1/4" or 1/8" threaded nozzles
- Easy access to your nozzle



Sewer Nozzles see pages 105 - 115





Red/Black #200010520 Zinc Plated #200010720 Stainless Steel

ST-10 NOZZLE PROTECTORS

(soft edge, hard body)

Nozzle protection for 1/4" threaded nozzles. Ideal for protecting sensitive surfaces against damage, such as car washing.

ORDER #	MATERIAL	TEMP.	INLET	OUTLET	WEIGHT
200010520	Zinc Plated	300° F	1/4" FPT	1/4" FPT	.10 lb
200010530	Zinc Plated	300° F	1/4" FPT	1/4" FPT	.10 lb
200010720	Stainless Steel	300° F	1/4" FPT	1/4" FPT	.10 lb

 Damage is prevented since nozzle is surrounded by protector and provides additional protection with its soft edge

ALSO AVAILABLE:

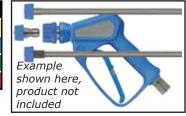
Multiple colors: Special order, minimum quantities Zinc





NOZZLE PROTECTORS ST-11

ORDER #	TEMP.	WEIGHT	COLOR
020001123	300° F	0.2 lb	Yellow
020001149		0.2 lb	Blue
020001122	300° F	0.2 lb	Green
020001121	300° F	0.2 lb	Red

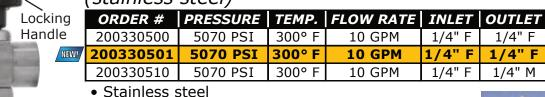


•The nozzle protector ST-11 is suitable for nozzles 1/4" M

*See HACCP section for additional products, pages 163-168

ST-330 ADJUSTABLE NOZZLE HOLDERS

(stainless steel)



#200330501

Perfect for hard to reach areas

Adjustable 270° (+/-135°)

cleaning gutters



WEIGHT

.30 lb

.40 lb

.30 lb







watch?v=maMfWp6up2g

TURBO NOZZLE STRAINERS (protects turbo nozzle)

Protects from dirt or other damaging particles from entering turbo nozzles.

ORDER #	PRESSURE	ТЕМР.	FLOW RATE	INLET	OUTLET	WEIGHT
90000009	6000 PSI	300° F	8 GPM	1/4" QC Plug	1/4" MPT	.26 lb
900000019	6000 PSI	300° F	8 GPM	1/4" FPT	1/4" MPT	.26 lb

Repair Kit: #900000919

- Extends the life of your turbo nozzle
- #900000009 threads into turbo nozzle inlet and quick connects to lance with socket
- #900000019 threads into turbo nozzle inlet and lance outlet
- Cleanable screen





1/2" TURBO NOZZLE STRAINER (stainless steel)

ORDER # | PRESSURE | TEMP. | FLOW RATE | INLET | OUTLET 16 GPM 200033870 5000 PSI 300° F 1/2" FPT 1/2" MPT

Replacement screen: #710100005

- Perfect for 1/2" turbo nozzles
- 1/2" M x F connection
- Protect your turbo nozzle investment



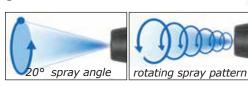


ST-415 TURBO NOZZLE (rotating spray pattern)

Ideal for hard surface cleaning such as decks and concrete. Perfect for residential machines.

ORDER # | PRESSURE | TEMP. | ORIFICE | INLET | WEIGHT 200415505 1750 PSI 140° F 3.5 1/4" FPT .10 lb

- Increases cleaning efficiency as much as 200%
- The 0° rotation creates a cleaning and tearing action
- Improved materials for longer life
- Ideal for hard surfaces





POSITION. THE USE OF A TURBO STRAINER IS RECOMMENDED FOR ALL TURBO NOZZLES.

Turbo Nozzle Chart

	0				
- · ·	ST-357	ST-358	ST-456	ST-457	ST-457H
Page Number Pressure	49	49	50	50	51
Rating	3625 PSI	4000 PSI	5070 PSI	6000 PSI	6000 PSI
Temp. Rating	190° F	300° F	212° F	212° F	212° F
Available Orifice Sizes	3.0 - 10.0	6.0	3.0 - 10.0	3.0 - 10.0	3.0 - 10.0
Inlet Size	1/4" FPT	1/2" FPT	1/4" FPT	1/4" FPT	1/2" FPT
Hydro	_	√	√	_	/
Excavating Cover		. y ,			
Rotor & Seat	V	 Tungsten	v	V	V
Materials	Ceramic	Carbide	Ceramic	Ceramic	Ceramic
Housing	Brass	Stainless	Brass	Brass	Brass
Materials	Brass	Steel	Brass	Brass	Brass
	1/2" No Cover	ST-458	ST-458 Hydro Excavating	ST-458H	ST-559
Page Number	· ·	ST-458 52	ST-458 Hydro	ST-458H 53	ST-559 53
Page Number Pressure Rating	Cover		ST-458 Hydro Excavating		
Pressure Rating Temp. Rating	Cover 51	52	ST-458 Hydro Excavating	53	53
Pressure Rating	Cover 51 6000 PSI 212° F 10.0 - 12.0	52 6000 PSI 212° F 11.0 - 30.0	ST-458 Hydro Excavating 52 6000 PSI 190° F 3.0 - 12.0	53 6000 PSI 212° F 12.0 - 25.0	53 8700 PSI 190° F 2.0 - 6.0
Pressure Rating Temp. Rating Available Orifice Sizes Inlet Size	51 6000 PSI 212° F	52 6000 PSI 212° F	ST-458 Hydro Excavating 52 6000 PSI 190° F	53 6000 PSI 212° F	53 8700 PSI 190° F
Pressure Rating Temp. Rating Available Orifice Sizes	Cover 51 6000 PSI 212° F 10.0 - 12.0	52 6000 PSI 212° F 11.0 - 30.0	ST-458 Hydro Excavating 52 6000 PSI 190° F 3.0 - 12.0	53 6000 PSI 212° F 12.0 - 25.0	53 8700 PSI 190° F 2.0 - 6.0
Pressure Rating Temp. Rating Available Orifice Sizes Inlet Size Hydro	Cover 51 6000 PSI 212° F 10.0 - 12.0	52 6000 PSI 212° F 11.0 - 30.0	ST-458 Hydro Excavating 52 6000 PSI 190° F 3.0 - 12.0	53 6000 PSI 212° F 12.0 - 25.0	53 8700 PSI 190° F 2.0 - 6.0
Pressure Rating Temp. Rating Available Orifice Sizes Inlet Size Hydro Excavating	Cover 51 6000 PSI 212° F 10.0 - 12.0	52 6000 PSI 212° F 11.0 - 30.0	ST-458 Hydro Excavating 52 6000 PSI 190° F 3.0 - 12.0	53 6000 PSI 212° F 12.0 - 25.0	53 8700 PSI 190° F 2.0 - 6.0

*Box quantity 50

3625 PSI

ST-357 TURBO NOZZLES

The increased tearing action of the rotating spray is ideal for hard surface applications, such as concrete graffiti cleaning or caked on mud on heavy equipment.

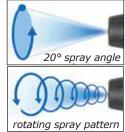
or carted or	or carea on mad on nearly equipment							
ORDER #	PRESSURE	TEMP.	ORIFICE	INLET	WEIGHT	REPAIR KIT		
200357530	3625 PSI	190° F	3.0	1/4" FPT	.68 lb	200357130		
200357535	3625 PSI	190° F	3.5	1/4" FPT	.68 lb	200357135		
200357540	3625 PSI	190° F	4.0	1/4" FPT	.68 lb	200357140		
200357545	3625 PSI	190° F	4.5	1/4" FPT	.68 lb	200357145		
200357550	3625 PSI	190° F	5.0	1/4" FPT	.68 lb	200357150		
200357555	3625 PSI	190° F	5.5	1/4" FPT	.68 lb	200357155		
200357560	3625 PSI	190° F	6.0	1/4" FPT	.68 lb	200357160		
200357570	3625 PSI	190° F	7.0	1/4" FPT	.68 lb	200357170		
200357580	3625 PSI	190° F	8.0	1/4" FPT	.68 lb	200357180		
200357590	3625 PSI	190° F	9.0	1/4" FPT	.68 lb	200357190		
200357510	3625 PSI	190° F	10.0	1/4" FPT	.68 lb	200357110		





- The 0° rotation creates a cleaning and tearing action
- Ideal for hard surfaces
- Minimum 1000 PSI
- Ideal for hard surfaces
- Improved materials for a longer life





ALWAYS START TURBO NOZZLE IN A DOWNWARD POSITION. THE USE OF A TURBO STRAINER IS


ST-358 STAINLESS STEEL TURBO NOZZLE

ORDER #	PRESSURE	TEMP.	ORIFICE	INLET	WEIGHT
200358560	4000 PSI	300° F	6.0	1/2" FPT	.61 lb

- Tungsten carbide nozzle and seat for increased performance and extended life
- Ideal for hydro excavating
- Minimum 1000 PSI



ALWAYS START TURBO **NOZZLES IN A** DOWNWARD POSITION THE USE OF A TURBO STRAINER IS RECOMMENDED FOR ALL TURBO NOZZLES

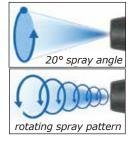


5070 PSI



*Box quantity 25

ALWAYS START TURBO NOZZLES IN A DOWNWARD POSITION THE USE OF A TURBO STRAINER IS RECOMMENDED FOR ALL **TURBO NOZZLES**



ST-456 TURBO NOZZLES

The increased tearing action of the rotating spray is ideal for hard surface applications, such as concrete graffiti cleaning or caked mud.

ORDER #	PRESSURE	TEMP.	ORIFICE	INLET	WEIGHT	REPAIR KIT
200456530	5070 PSI	212° F	3.0	1/4" FPT	.9 lb	200456130
200456535	5070 PSI	212° F	3.5	1/4" FPT	.9 lb	200456135
200456540	5070 PSI	212° F	4.0	1/4" FPT	.9 lb	200456140
200456545	5070 PSI	212° F	4.5	1/4" FPT	.9 lb	200456145
200456550	5070 PSI	212° F	5.0	1/4" FPT	.9 lb	200456150
200456555	5070 PSI	212° F	5.5	1/4" FPT	.9 lb	200456155
200456560	5070 PSI	212° F	6.0	1/4" FPT	.9 lb	200456160
200456570	5070 PSI	212° F	7.0	1/4" FPT	.9 lb	200456170
200456580	5070 PSI	212° F	8.0	1/4" FPT	.9 lb	200456180
200456590	5070 PSI	212° F	9.0	1/4" FPT	.9 lb	200456190
200456510	5070 PSI	212° F	10.0	1/4" FPT	.9 lb	200456110

- Increases cleaning efficiency as much as 200%
- The 0° rotation creates a cleaning and tearing action
- Minimum 1000 PSI
- Improved materials for a longer life



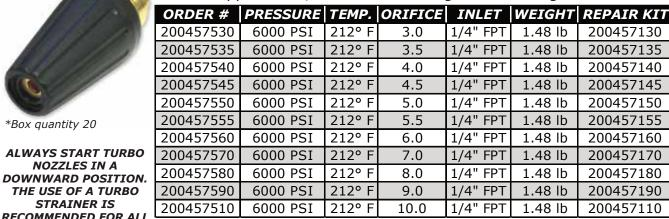


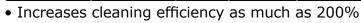


www.youtube.com/watch?v=L9z Vi33WBa4&feature=youtu.be

ST-457 TURBO NOZZLES

The increased tearing action of the rotating spray is ideal for hard surface applications, such as concrete graffiti cleaning or caked mud.





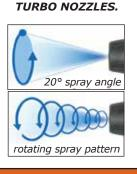
- The 0° rotation creates a cleaning and tearing action
- Minimum 1000 PSI
- Improved materials for a longer life



Scan QR code to watch a short demo



www.youtube.com/watch? v=L9zVj33WBa4&feature= youtu.be



*Box quantity 20

ALWAYS START TURBO

NOZZLES IN A

THE USE OF A TURBO STRAINER IS

6000 PS

ST-457H TURBO NOZZLES

ORDER #	PRESSURE	TEMP.	ORIFICE	INLET	WEIGHT	REPAIR KIT
200457730	6000 PSI	212° F	3.0	1/2" FPT	1.48 lb	200457130
200457735	6000 PSI	212° F	3.5	1/2" FPT	1.48 lb	200457135
200457740	6000 PSI	212° F	4.0	1/2" FPT	1.48 lb	200457140
200457745	6000 PSI	212° F	4.5	1/2" FPT	1.48 lb	200457145
200457750	6000 PSI	212° F	5.0	1/2" FPT	1.48 lb	200457150
200457755	6000 PSI	212° F	5.5	1/2" FPT	1.48 lb	200457155
200457760	6000 PSI	212° F	6.0	1/2" FPT	1.48 lb	200457160
200457770	6000 PSI	212° F	7.0	1/2" FPT	1.48 lb	200457170
200457780	6000 PSI	212° F	8.0	1/2" FPT	1.48 lb	200457180
200457790	6000 PSI	212° F	9.0	1/2" FPT	1.48 lb	200457190
200457710	6000 PSI	212° F	10.0	1/2" FPT	1.48 lb	200457110

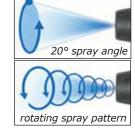


• The 0° rotation creates a cleaning and tearing action

- Ideal for hard surfaces
- Minimum 1000 PSI
- Ideal for hard surfaces
- Improved materials for a longer life
- Ideal for hydro excavating







ALWAYS START TURBO NOZZLES IN A DOWNWARD **POSITION**

*Box quantity 20

1/2" NO COVER TURBO NOZZLES

ORDER #	PRESSURE	TEMP.	ORIFICE	INLET
200457711	6000 PSI	212° F	10.0	1/2" FPT
200458713	6000 PSI	212° F	12.0	1/2" FPT

- Rotating high-pressure zero degree jet
- Ideal for hydro excavating



ALWAYS START TURBO NOZZLES IN A DOWNWARD POSITION. THE USE OF A TURBO STRAINER IS RECOMMENDED FOR ALL TURBO NOZZLES.

TURBO NOZZLE COVERS

Minimum quantities required. Available in different colors for all Turbo Nozzles (excluding the ST-415).

See HACCP section for additional products, pages 163-168



6000 PSI

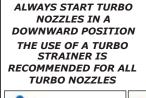
ST-458 TURBO NOZZLES

The increased tearing action of the rotating spray is ideal for hard surface applications, such as concrete graffiti cleaning or caked on mud on heavy equipment.

ORDER #	PRESSURE	TEMP.	ORIFICE	INLET	WEIGHT	REPAIR KIT
200458811	6000 PSI	212° F	11.0	1/4" FPT	1.60 lb	200458311
200458812	6000 PSI	212° F	12.0	1/4" FPT	1.60 lb	200458312
200458815	6000 PSI	212° F	15.0	1/4" FPT	1.60 lb	200458315
200458820	6000 PSI	212° F	20.0	1/4" FPT	1.60 lb	200458320
200458825	6000 PSI	212° F	25.0	1/4" FPT	1.60 lb	200458325
200458830	6000 PSI	212° F	30.0	1/4" FPT	1.60 lb	200458330

- Increases cleaning efficiency as much as 200%
- The 0° rotation creates a cleaning and tearing action
- Minimum 1000 PSI
- Improved materials for a longer life





quantity 25











Special order:

(Orifice size 11.0)







ST-458 HYDRO EXCAVATING TURBO NOZZLES

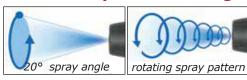
ORDER #	PRESSURE	ТЕМР.	NOZZLE SIZE	INLET	WEIGHT
200458982	6000 PSI	190° F	3.0	1/2" F	1.60 lb
200458983	6000 PSI	190° F	3.5	1/2" F	1.60 lb
200458984	6000 PSI	190° F	4.0	1/2" F	1.60 lb
200458985	6000 PSI	190° F	4.5	1/2" F	1.60 lb
200458986	6000 PSI	190° F	5.0	1/2" F	1.60 lb
200458987	6000 PSI	190° F	5.5	1/2" F	1.60 lb
200458988	6000 PSI	190° F	6.0	1/2" F	1.60 lb
200458990	6000 PSI	190° F	7.0	1/2" F	1.60 lb
200458981	6000 PSI	190° F	8.0	1/2" F	1.60 lb
200458991	6000 PSI	190° F	9.0	1/2" F	1.60 lb
200458992	6000 PSI	190° F	10.0	1/2" F	1.60 lb
200458993	6000 PSI	190° F	12.0	1/2" F	1.60 lb

- Added extension to the outlet to help prevent mud and dirt from damaging the seat and rotor
- Molded and wear resistant poly cover
- Increases the lifetime of the nozzle significantly
- Different colors available per request
- Ideal for hydro excavating

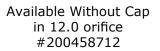
ST-458H TURBO NOZZLES

ORDER #	PRESSURE	TEMP.	ORIFICE	INLET	WEIGHT	REPAIR KIT
200458712	6000 PSI	212° F	12.0	1/2" FPT	1.60 lb	200458312
200458715	6000 PSI	212° F	15.0	1/2" FPT	1.60 lb	200458315
200458720	6000 PSI	212° F	20.0	1/2" FPT	1.60 lb	200458320
200458725	6000 PSI	212° F	25.0	1/2" FPT	1.60 lb	200458325
200458730	6000 PSI	212° F	30.0	1/2" FPT	1.60 lb	200458330

- Increases cleaning efficiency as much as 200%
- The 0° rotation creates a cleaning and tearing action
- Minimum 1000 PSI
- Improved materials for a longer life
- Ideal for hydro excavating











ALWAYS START TURBO NOZZLES IN A DOWNWARD **POSITION**

ST-559 TURBO NOZZLES

(tungsten carbide nozzle & seat)

The increased tearing action of the rotating spray is ideal for hard surface applications, such as concrete graffiti cleaning or caked on mud on heavy equipment.

	/					
ORDER #	PRESSURE	TEMP.	ORIFICE	INLET	WEIGHT	REPAIR KIT
200559620	8700 PSI	190° F	2.0	1/4" FPT	1.32 lb	200559120
200559630	8700 PSI	190° F	3.0	1/4" FPT	1.32 lb	200559130
200559640	8700 PSI	190° F	4.0	1/4" FPT	1.32 lb	200559140
200559650	8700 PSI	190° F	5.0	1/4" FPT	1.32 lb	200559150
200559655	8700 PSI	190° F	5.5	1/4" FPT	1.32 lb	200559155
200559660	8700 PSI	190° F	6.0	1/4" FPT	1.32 lb	200559160

- Increases cleaning efficiency as much as 200%
- The 0° rotation creates a cleaning and tearing action
- Ideal for hard surfaces
- Improved materials for a longer life
- Tungsten carbide nozzle and sealing seat

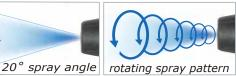
ALSO AVAILABLE:

1/2" inlet (minimum quantities)



ALWAYS START TURBO **NOZZLES IN A** DOWNWARD POSITION THE USE OF A TURBO STRAINER IS RECOMMENDED FOR ALL **TURBO NOZZLES**







STATIC HYDRO EXCAVATION NOZZLES

Hydro-excavation is fast and effective in all geology types, capable of working at greater depths pneumatic systems.



0	

Front view

capable of wor	capable of working at greater acptins pricamatic systems.									
ORDER #	PRESSURE	TEMP.	ORIFICE	INLET	WEIGHT					
200049420045	4000 PSI	212° F	4.5	1/2" FPT	.25 lb					
200049420055	4000 PSI	212° F	5.5	1/2" FPT	.25 lb					
200049420060	4000 PSI	212° F	6.0	1/2" FPT	.25 lb					
200049420080	4000 PSI	212° F	8.0	1/2" FPT	.25 lb					
200049420100	4000 PSI	212° F	10.0	1/2" FPT	.25 lb					
200049420110	4000 PSI	212° F	11.0	1/2" FPT	.25 lb					
200049420120	4000 PSI	212° F	12.0	1/2" FPT	.25 lb					
200049420130	4000 PSI	212° F	13.0	1/2" FPT	.25 lb					
200049420150	4000 PSI	212° F	15.0	1/2" FPT	.25 lb					
200049420200	4000 PSI	212° F	20.0	1/2" FPT	.25 lb					
200049420300	4000 PSI	212° F	30.0	1/2" FPT	.25 lb					
200049420350	4000 PSI	212° F	35.0	1/2" FPT	.25 lb					

- (1) Centric front nozzle and (3) 15° front
- Ideal for areas with access issues
- Safely remove contaminated materials
- Ideal for hydro excavating
- Custom made for customer's machine
- · Hardened stainless steel with durable poly cover



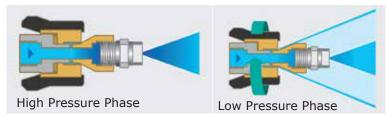
ST-51N ADJUSTABLE NOZZLE

(high and low pressures)

For use when high and low pressures are needed. For example, spraying cleaning agents with low pressure through an injector valve and then cleaning with high pressure.

ORDER #	PRESSURE	TEMP.	FLOW RATE	INLET	OUTLET	WEIGHT
200051530	3600 PSI	212° F	8 GPM	1/4" FPT	1/4" FPT	.36 lb

- Through twisting the plastic housing the high or low pressure operation is continuously adjustable
- Dumps water around nozzle to lower pressure
- The nozzle housing is made of an impact resistant plastic, manufactured or corrosion resistant material



ST-52 PRESSURE REGULATOR

Control pressure and volume by turning the black housing and restricting water flow. No need to switch nozzle sizes to lower pressure.

ORDER #	PRESSURE	TEMP.	FLOW RATE	INLET	OUTLET	WEIGHT
200052500	3600 PSI	300° F	8 GPM	1/2" MPT	1/4" FPT	.36 lb

Reduces pressure down to a 500 PSI



ST-56 ROLL-OVER NOZZLE (switch nozzles easily)

Switch between two nozzles without stopping. Great for applying soap and then cleaning with high pressure. Popular at tunnel car washes.

ORDER #	PRESSURE	TEMP.	FLOW RATE	INLET	OUTLET	WEIGHT
200056500	3600 PSI	300° F	8 GPM	1/4" FPT	1/4" FPT	.51 lb

- Simply turn over the complete assembly or swivel lance and you have access to two different nozzles
- Spray depends on nozzles used
- Water sprays through one nozzle port at a time since a stainless steel ball covers the opposite port



ST-58 CHANGE-OVER VALVE (stainless steel)

ORDER # | PRESSURE | TEMP. | INLET | WEIGHT 200058600 5000 PSI 200° F 1/4" FPT

- Ideal for dual lance applications
- Custom make your dual lance
- Stainless steel
- Replaces roll-over nozzles
- Corrosive resistant



https://youtu.be/4CoQ-0h80x8



ADJUSTABLE WASHJET NOZZLES (0° to 80°)

For use when different spray patterns from 0° solid stream to 80° flat spray are needed. No need to switch out nozzle to achieve different spray patterns.

ORDER #	PRESSURE	TEMP.	ORIFICE	INLET	LENGTH	WEIGHT
239900035	3000 PSI	300° F	3.5	1/4" FPT	1.875 in	.20 lb
239900040	3000 PSI	300° F	4.0	1/4" FPT	1.875 in	.20 lb
239900045	3000 PSI	300° F	4.5	1/4" FPT	1.875 in	.20 lb
239900055	3000 PSI	300° F	5.5	1/4" FPT	1.875 in	.20 lb
239900200	3000 PSI	300° F	20.0	1/4" FPT	1.875 in	.20 lb

- Quick and easy spray pattern adjustment from 0° solid stream to 80° flat spray with a simple twist of the nozzle head
- Internal guide vane visual reference for spray alignment
- Hardened stainless steel orifice for wear resistance and long life
- Outer covering made of nylon for additional protection
- Diameter: 1.1875"







MULTI-REG NOZZLES (other orifice sizes)

For use when high and low pressures are needed and switching between a solid or a flat spray pattern without changing nozzle. Low pressure mode great for introduction of downstream chemicals.

ORDER #	PRESSURE	TEMP.	ORIFICE	INLET	LENGTH	WEIGHT
200059630	3200 PSI	300° F	3.0	1/4" FPT	3.75 in	.34 lb
200059635	3200 PSI	300° F	3.5	1/4" FPT	3.75 in	.34 lb
200059640	3200 PSI	300° F	4.0	1/4" FPT	3.75 in	.34 lb
200059645	3200 PSI	300° F	4.5	1/4" FPT	3.75 in	.34 lb
200059650	3200 PSI	300° F	5.0	1/4" FPT	3.75 in	.34 lb
200059655	3200 PSI	300° F	5.5	1/4" FPT	3.75 in	.34 lb
200059660	3200 PSI	300° F	6.0	1/4" FPT	3.75 in	.34 lb

- Quick and easy spray pattern adjustment from 0° solid stream to 80° flat spray with a simple twist of the nozzle head
- High/low feature allows for fast setting to high or low pressure mode
- Stainless steel fins. Cover made of special heavy-duty glass-filled plastics
- Diameter: 1.25"




MULTI-REG NOZZLES (high-low)

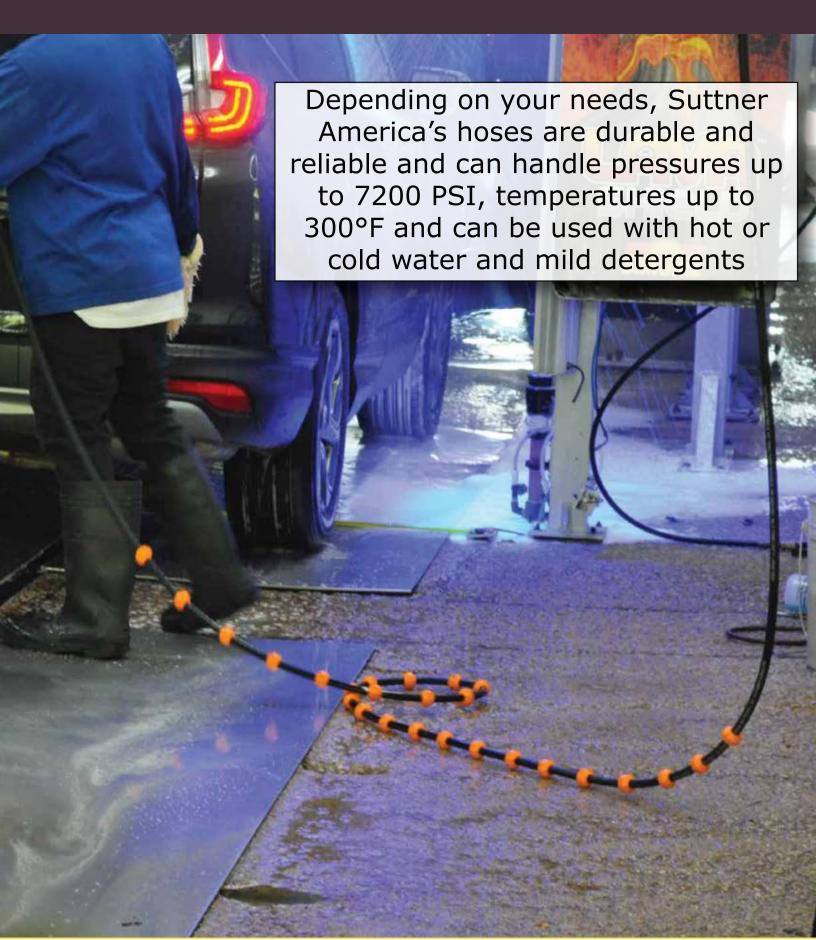
For use when high and low pressures are needed and switching between a solid or a flat spray pattern without changing nozzle. Low pressure mode great for introduction of downstream chemicals.

ORDER #	PRESSURE	TEMP.	ORIFICE	INLET	LENGTH	WEIGHT
200059920	3000 PSI	140° F	2.0	1/4" FPT	4.25 in	.34 lb
200059935	3000 PSI	140° F	3.5	1/4" FPT	4.25 in	.34 lb

- Quick and easy spray pattern adjustment from 0° solid stream to 80° flat spray with a simple twist of the nozzle head
- High/low feature allows for fast setting to high or low pressure mode
- Stainless steel fins. Cover made of special heavy-duty glass-filled plastics
- Diameter: 1.25"



Hoses



Hoses

WATER SUPPLY HOSES

ORDER #	PRESSURE	TEMP.	I.D.	O.D.	FITTINGS	LENGTH		BOX QTY
B3V25050	200 PSI	200° F	5/8"	.88"	3/4 MGHT x 3/4 FGHT	50 ft	12.8 lb	4
B3V25100	200 PSI	200° F	5/8"	.88"	3/4 MGHT x 3/4 FGHT	100 ft	25.3 lb	2
B3V25150	200 PSI	200° F	5/8"	.88"	3/4 MGHT x 3/4 FGHT	150 ft	37.75 lb	1
B3V23050	200 PSI	200° F	3/4"	1.125"	3/4 MGHT x 3/4 FGHT	50 ft	18 lb	3
B3V23100	200 PSI	200° F	3/4"	1.125"	3/4 MGHT x 3/4 FGHT	100 ft	35.8 lb	2
B3V23150	200 PSI	200° F	3/4"	1.125"	3/4 MGHT x 3/4 FGHT	150 ft	54 lb	1





- EPDM tube and cover
- Textile cord reinforced
- Resistant to heat, sunlight, ozone and weathering
- Excellent abrasion resistance
- Crimped on, crush resistant brass garden hose connections
- Designed specifically for supply water to pressure washer inlet

CONSUMER HOSES

Perfect hose for consumer/DIY pressure washers.

ORDER #	PRESSURE	ТЕМР.	I.D.	O.D.	FITTINGS	LENGTH	WEIGHT	BOX QTY
080032008	3200 PSI	140° F	1/4"	.44"	M22 x M22	25 ft	1.64 lb	16
080032010	3000 PSI	140° F	1/4"	.44"	1/4" FBSP Swivel Nut x M22	25 ft	1.64 lb	16
080032012	3000 PSI	140° F	1/4"	.44"	M22 x M22	30 ft	2 lb	14
080032015	3000 PSI	140° F	1/4"	.44"	3/8" M x M22 Screw Coupling	50 ft	3.28 lb	10
080032020	3200 PSI	140° F	1/4"	.44"	M22 x M22	50 ft	3.28 lb	10





3/8" Male x M22



1/4" FBSP Swivel x M22

- Designed for cold water consumer gas and electric pressure washers
- Reinforced with one layer of polyester braid
- · Smooth thermo plastic non-marking cover
- Resistant to cleaning detergents

1/4" SINGLE WIRE 3000 PSI BLUE CARPET SOLUTION HOSES

ORDER #	PRESSURE	ТЕМР.	I.D.	O.D.	FITTINGS	LENGTH		BOX QTY
B3V00201	3000 PSI	-15° F to 250° F	1/4"	.693"	1/4" MPT x M swivel	1 ft	0.15 lb	50
B3V00202	3000 PSI	-15° F to 250° F	1/4"	.693"	1/4" MPT x M swivel	2 ft	0.30 lb	50
B3V00203	3000 PSI	-15° F to 250° F	1/4"	.693"	1/4" MPT x M swivel	3 ft	0.46 lb	50
B3V00204	3000 PSI	-15° F to 250° F	1/4"	.693"	1/4" MPT x M swivel	25 ft	2.8 lb	10
B3V00205	3000 PSI	-15° F to 250° F	1/4"	.693"	1/4" MPT x M swivel	50 ft	5.6 lb	6
B3V00210	3000 PSI	-15° F to 250° F			1/4" MPT x M swivel	100 ft	11 lb	2
B3V00250	3000 PSI	-15° F to 250° F	1/4"	.693"	1/4" MPT x M swivel	150 ft	16.5 lb	1
B3V00300	3000 PSI	-15° F to 250° F	1/4"	.693"	1/4" MPT x M swivel	200 ft	22 lb	1
B3V00301	3000 PSI	-15° F to 250° F	1/4"	.693"	1/4" MPT x M swivel	250 ft	33 lb	1

- Blue non-marking abrasion resistant smooth synthetic rubber cover
- Black bend guards on each end
- Reinforced with one layer of high tensile steel wire
- Heat resistant synthetic rubber inner tube
- Designed as a solution hose for carpet cleaning equipment and high pressure cleaning applications



REPAIR YOUR OWN HOSE (fittings & ferrules) Note: each fitting requires a crimp ferrule

ORDER #	DESCRIPTION	SIZE	WEIGHT	COLOR	BOX QTY
B3R00205	Bulk Hose	500 ft reel	70 lb	Blue	1
899300014	Zinc Crimp Ferrule	12.8 mm - 13.0 mm	1	1	25
898300014	Zinc Fitting	1/4" MPT x Barb	2.6 oz	-	25
898300015	Zinc Fitting	1/4" MPT x Barb Swivel	3.2 oz		25
080030814	Rubber Bend Restrictors	for 1/4" hose	_	Black	25





Hoses

5/16" SINGLE WIRE 4000 PSI HOSES

ORDER #	PRESSURE	TEMP.	I.D.	O.D.	FITTINGS	LENGTH	WEIGHT	BOX QTY
B3V45025	4000 PSI	-15° F to 250° F	5/16"	.65"	3/8" MPT x M swivel	25 ft	4.3 lb	10
B3V45026	4000 PSI	-15° F to 250° F	5/16"	.65"	M22 x 3/8" M swivel	25 ft	5 lb	7
B3V45035	4000 PSI	-15° F to 250° F	5/16"	.65"	M22 x M22	25 ft	4.3 lb	10
B3V45040	4000 PSI	-15° F to 250° F	5/16"	.65"	3/8" QC Socket/Plug	25 ft	5 lb	10
B3V45050	4000 PSI	-15° F to 250° F	5/16"	.65"	3/8" MPT x M swivel	50 ft	8.5 lb	5
B3V45055	4000 PSI	-15° F to 250° F	5/16"	.65"	M22 x M22 swivel	50 ft	9 lb	5
B3V45075	4000 PSI	-15° F to 250° F	5/16"	.65"	M22 x M22	50 ft	8.5 lb	5



. M swivel

• Reinforced with one layer of high tensile steel wire

- Heat resistant synthetic rubber inner tube
- Wrapped abrasion resistant synthetic cover
- Suitable for consumer and commercial pressure washers
- Black bend guards on each end
- Lighter weight wire braided rubber alternative

REPAIR YOUR OWN HOSE (fittings & ferrules)

Note: each fitting requires a crimp ferrule



	Note: each i	itting requires a cri	iip iei i aie		
ORDER #	DESCRIPTION	SIZE	WEIGHT	COLOR	BOX QTY
B3R45050	Bulk Hose	500 ft reel	90 lb	Black	1
899400016	Zinc Crimp Ferrule	16.3 mm ±0.3 mm	_	_	25
898400616	Zinc Fitting	3/8" MPT x Barb	2.8 oz	_	25
898400618	Zinc Fitting	3/8" MPT x Barb Swivel	3.8 oz	ı	25
898400622	Brass/Plated Steel	M22	3.8 oz	1	25
080030816	Rubber Bend Restrictors	For 5/16" Hose	_	Black	25

5/16" DOUBLE WIRE 5800 PSI HOSES

ORDER #	PRESSURE	TEMP.	I.D.	O.D.	FITTINGS	LENGTH	WEIGHT	BOX QTY
B3V45115	5800 PSI	-15° F to 302° F	5/16"	.65"	M22 x M22 swivel	50 ft	15.35 lb	5
B3V45122	5800 PSI	-15° F to 302° F	5/16"	.65"	M22 x M22 swivel	75 ft	23 lb	3
B3V45130	5800 PSI	-15° F to 302° F	5/16"	.65"	M22 x M22 swivel	100 ft	30.7 lb	3
B3V45150	5800 PSI	-15° F to 302° F	5/16"	.65"	M22 x 11mm swivel	50 ft	15 lb	5
B3V45175	5800 PSI	-15° F to 302° F	5/16"	.65"	M22 x 11mm swivel	75 ft	22.5 lb	3
B3V45180	5800 PSI	-15° F to 302° F	5/16"	.65"	M22 x 11mm swivel	100 ft	30 lb	3





M22 x M22 Swivel

- Double wire braided rubber hose
- Hot water replacements
- Heat resistant synthetic rubber inner tube
- Suitable for consumer and commercial pressure washers
- (K) long life replacements







5/16" DOUBLE WIRE 6000 PSI HOSES

ORDER #	PRESSURE	ТЕМР.	I.D.	O.D.	FITTINGS	LENGTH	WEIGHT	BOX QTY
B3V45105	6000 PSI	-15° F to 250° F	5/16"	.672"	3/8" MPT x M Swivel	50 ft	8.83 lb	4
B3V45106	6000 PSI	-15° F to 250° F	5/16"	.672"	M22 x M22	50 ft	11.95 lb	5
B3V45110	6000 PSI	-15° F to 250° F	5/16"	.672"	3/8" MPT x M Swivel	100 ft	17 lb	2

- Double wire braided rubber hose
- Heat resistant synthetic rubber inner tube
- Red bend guards on each end
- Suitable for consumer and commercial pressure washers
- Lighter weight wire braided rubber alternative
- Wrapped abrasion resistant synthetic cover







REPAIR YOUR OWN HOSE (fittings & ferrules) Note: each fitting requires a crimp ferrule

	J I I I				
ORDER #	DESCRIPTION	SIZE	WEIGHT	COLOR	BOX QTY
B3R45105	Bulk Hose	500 ft reel	95 lb	Black	1
B3R45106	Bulk Hose	656 ft reel	95 lb	Gray	1
899600016	Zinc Crimp Ferrule	18.50 mm - 19.00 mm	_	-	25
898400616	Zinc Fitting	3/8" MPT x Barb	2.8 oz	-	25
898400618	Zinc Fitting	3/8" MPT x Barb Swivel	3.8 oz	_	25
898400622	Brass/Plated Steel	M22	3.8 oz		25
080030817	Rubber Bend Restrictors	For 5/16" Hose	_	Red	25

3/8" SINGLE WIRE 3000 PSI HOSES

ORDER #	PRESSURE	TEMP.	I.D.	O.D.	FITTINGS	LENGTH	WEIGHT	BOX QTY
B3V30050	3000 PSI	-15° F to 302° F	3/8"	.689"	M22 x M22 swivel	50 ft	12.15 lb	5
B3V30075	3000 PSI	-15° F to 302° F	3/8"	.689"	M22 x M22 swivel	75 ft	18.25 lb	3
B3V30100	3000 PSI	-15° F to 302° F	3/8"	.689"	M22 x M22 swivel	100 ft	24.3 lb	3

- Reinforced with one layer of high tensile steel wire
- Heat resistant synthetic rubber inner tube
- Suitable for consumer pressure washers
- Hot water replacements
- (K) long life replacements







Hoses

3/8" SINGLE WIRE 4000 PSI HOSES





*See HACCP section for additional products, pages 163-168

<i>3</i>	TIVOL	L MIIVE 40	50 F S	11100	
ORDER #	COLOR	FITTINGS	LENGTH	WEIGHT	BOX QTY
B3V00340	Black	3/8" MPT x M Swivel	25 ft	4.57 lb	6
B3V00341	Gray	3/8" MPT x M Swivel	25 ft	4.57 lb	6
B3V00342	Blue	3/8" MPT x M Swivel	25 ft	4.57 lb	6
B3V00343	Yellow	3/8" MPT x M Swivel	25 ft	4.57 lb	6
B3V00350	Black	3/8" MPT x M Swivel	50 ft	9.15 lb	5
B3V00351	Black	3/8" QC Socket/Plug	50 ft	9.15 lb	5
B3V00352	Gray	3/8" MPT x M Swivel	50 ft	9.15 lb	5
B3V00353	Gray	3/8" QC Socket/Plug	50 ft	9.15 lb	5
B3V00354	Blue	3/8" MPT x M Swivel	50 ft	9.15 lb	5
B3V00355	Yellow	3/8" MPT x M Swivel	50 ft	9.15 lb	5
B3V00375	Black	3/8" MPT x M Swivel	75 ft	13.75 lb	3
B3V00376	Gray	3/8" MPT x M Swivel	75 ft	13.75 lb	3
B3V00377	Blue	3/8" MPT x M Swivel	75 ft	13.75 lb	3
B3V00378	Yellow	3/8" MPT x M Swivel	75 ft	13.75 lb	3
B3V00380	Black	3/8" MPT x M Swivel	100 ft	18.25 lb	3
B3V00381	Black	3/8" QC Socket/Plug	100 ft	18.25 lb	3
B3V00382	Gray	3/8" MPT x M Swivel	100 ft	18.25 lb	3
B3V00383	Gray	3/8" QC Socket/Plug	100 ft	18.25 lb	2
B3V00384	Blue	3/8" MPT x M Swivel	100 ft	18.25 lb	3
B3V00700	Yellow	3/8" MPT x M Swivel	100 ft	18.25 lb	2
B3V00390	Black	3/8" MPT x M Swivel	150 ft	27.4 lb	1
B3V00391	Gray	3/8" MPT x M Swivel	150 ft	27.4 lb	1
B3V00395	Black	3/8" MPT x M Swivel	200 ft	36.5 lb	1
B3V00396	Gray	3/8" MPT x M Swivel	200 ft	36.5 lb	1

PRESSURE	TEMP.	I.D.	O.D.
4000 PSI	-15° F to 250° F	3/8"	.693"

- Synthetic rubber abrasion resistant wrapped cover
- Designed for commercial high pressure cleaning applications
- Single wire braided rubber hose
- Black bend guards on each end
- Heat resistant synthetic rubber inner tube







ORDER #	DESCRIPTION	SIZE	WEIGHT	COLOR	BOX QTY
B3R00351	Bulk Hose	500 ft reel	92 lb	Black	1
B3R00353	Bulk Hose	500 ft reel	92 lb	Gray	1
B3R00354	Bulk Hose	500 ft reel	92 lb	Blue	1
B3R00355	Bulk Hose	500 ft reel	92 lb	Yellow	1
899400038	Zinc Crimp Ferrule	18.9 mm ±0.3 mm	_	_	25
898400738	Zinc Fitting	3/8" MPT x Barb	3.0 oz	_	25
898400739	Zinc Fitting	3/8" MPT x Barb swivel	3.5 oz	_	25
080030838	Rubber Bend Restrictors	For 3/8" Hose	_	Black	25

3/8" SINGLE WIRE 4000 PSI SMOOTH HOSES

ORDER #	COLOR	FITTINGS	LENGTH	WEIGHT	BOX QTY
B3V00302	Blue	3/8" MPT x M swivel	2 ft	0.48 lb	50
B3V00303	Blue	3/8" MPT x M swivel	3 ft	0.72 lb	50
B3V00325	Black	3/8" MPT x M swivel	25 ft	6 lb	6
B3V00326	Blue	3/8" MPT x M swivel	25 ft	6 lb	6
B3V00334	Black	3/8" MPT x M swivel	50 ft	12.5 lb	5
B3V00335	Blue	3/8" MPT x M swivel	50 ft	12.5 lb	4
B3V00424	Black	3/8" MPT x M swivel	75 ft	18 lb	3
B3V00425	Blue	3/8" MPT x M swivel	75 ft	18 lb	3
B3V00534	Black	3/8" MPT x M swivel	100 ft	25 lb	3
B3V00547	Blue	3/8" MPT x M swivel	100 ft	25 lb	3
B3V00536	Black	3/8" MPT x M swivel	150 ft	37.5 lb	1
B3R00420	Blue	3/8" MPT x M swivel	200 ft	50 lb	1
B3R00430	Blue	3/8" MPT x M swivel	300 ft	75 lb	1





PRESSURE I.D. O.D. TEMP. -15° F to 250° F 4000 PSI 3/8" .693"

- Blue non-marking abrasion resistant smooth synthetic rubber cover
- Black bend guards on each end
- Reinforced with one layer of high tensile steel wire
- Heat resistant synthetic rubber inner tube
- Designed as a solution hose for carpet cleaning equipment and high pressure cleaning applications





REPAIR YOUR OWN HOSE (fittings & ferrules) Note: each fitting requires a crimp ferrule

ORDER #	DESCRIPTION	SIZE	WEIGHT	COLOR	BOX QTY
B3R00334	Bulk Hose	500 ft reel	92 lb	Black	1
B3R00436	Bulk Hose	500 ft reel	92 lb	Blue	1
B3R00440	Bulk Hose	500 ft reel	92 lb	Yellow	1
B3R00442	Bulk Hose	500 ft reel	92 lb	Gray	1
899400038	Zinc Crimp Ferrule	18.9 mm ±0.3 mm		_	25
898400738	Zinc Fitting	3/8" MPT x Barb	3.0 oz	-	25
898400739	Zinc Fitting	3/8" MPT x Barb swivel	3.5 oz	_	25
080030838	Rubber Bend Restrictors	For 3/8" Hose	1	Black	25

Hoses

3/8" SINGLE WIRE 4000 PSI "JUMPER" HOSES

ORDER #	PRESSURE	I.D.	O.D.	FITTINGS	LENGTH	WEIGHT	BOX QTY
B3V00018	4000 PSI	3/8"	.693"	3/8" MPT x M swivel	18 in	.5 lb	50
B3V00002	4000 PSI	3/8"	.693"	3/8" MPT x M swivel	2 ft	.6 lb	50
B3V00005	4000 PSI	3/8"	.693"	3/8" MPT x M swivel	2.5 ft	.75 lb	50
B3V00003	4000 PSI	3/8"	.693"	3/8" MPT x M swivel	3 ft	.9 lb	50
B3V00004	4000 PSI	3/8"	.693"	3/8" MPT x M swivel	4 ft	1.2 lb	25
B3V00007	4000 PSI	3/8"	.693"	3/8" MPT x M swivel	5 ft	1.5 lb	25
B3V00006	4000 PSI	3/8"	.693"	3/8" MPT x M swivel	6 ft	1.8 lb	15
B3V00008	4000 PSI	3/8"	.693"	3/8" MPT x M swivel	7 ft	2.1 lb	15
B3V00010	4000 PSI	3/8"	.693"	3/8" MPT x M swivel	10 ft	3 lb	10
B3V00011	4000 PSI	3/8"	.693"	3/8" MPT x M swivel	11 ft	3.3 lb	10
B3V00012	4000 PSI	3/8"	.693"	3/8" MPT x M swivel	12 ft	3.6 lb	10
B3V00318	4000 PSI	3/8"	.693"	3/8" MPT x M swivel	18 ft	3.7 lb	10

TEMP.-15° F to 250° F

- Synthetic rubber abrasion resistant wrapped cover
- Designed for connecting hose reels to pressure washers
- Heat resistant synthetic rubber inner tube
- Commercial grade
- Reinforced with one layer of high tensile steel wire

3/8" SUPER TUFF COVER HOSES

This hose has an additional, more durable coating that makes it more abrasion resistant, non marking and Super Tuff cover that lasts longer than the standard hose.

ORDER #	PRESSURE	I.D.	O.D.	FITTINGS	LENGTH	WEIGHT	BOX QTY
B3V46050	4000 PSI	3/8"	.693"	3/8" MPT x M swivel	50 ft	9.30 lb	5
B3V46100	4000 PSI	3/8"	.693"	3/8" MPT x M swivel	100 ft	18.0 lb	3
B3V47050	6000 PSI	3/8"	.74"	3/8" MPT x M swivel	50 ft	15.25 lb	5
B3V47100	6000 PSI	3/8"	.74"	3/8" MPT x M swivel	100 ft	30.5 lb	2



TEMP.-15° F to 250° F

- Reduce downtime because of a worn out hose
- Reinforced with one layer (4000 PSI) or 2 layers (6000 PSI) of high tensile steel wire
- Designed for high pressure cleaning applications that require exceptional cover wear resistant
- Heat resistant synthetic rubber inner tube
- Red bend guards on each end

3/8" DOUBLE WIRE 6000 PSI "JUMPER" HOSES

ORDER #	PRESSURE	I.D.	O.D.	FITTINGS	LENGTH	WEIGHT	BOX QTY
B3V58018	6000 PSI	3/8"	.77"	3/8" MPT x M swivel	18 in	.5 lb	50
B3V58002	6000 PSI	3/8"	.77"	3/8" MPT x M swivel	2 ft	.6 lb	50
B3V58019	6000 PSI	3/8"	.77"	3/8" MPT x M swivel	2.5 ft	.75 lb	50
B3V58003	6000 PSI	3/8"	.77"	3/8" MPT x M swivel	3 ft	.9 lb	50
B3V58004	6000 PSI	3/8"	.77"	3/8" MPT x M swivel	4 ft	1.2 lb	25
B3V58006	6000 PSI	3/8"	.77"	3/8" MPT x M swivel	6 ft	1.8 lb	15
B3V58010	6000 PSI	3/8"	.77"	3/8" MPT x M swivel	10 ft	3 lb	10
B3V58015	6000 PSI	3/8"	.77"	3/8" MPT x M swivel	15 ft	4.45 lb	10

• Double wire braided rubber hose

• Synthetic rubber abrasion resistant wrapped cover

Designed for connecting hose reels to pressure washers

Reinforced with one layer of high tensile steel wire

- Heat resistant synthetic rubber inner tube
- Commercial grade

-15° F to 250° F

TEMP.

3/8" DOUBLE WIRE 6000 PSI HOSES

ORDER #	PRESSURE	COLOR	I.D.	O.D.	FITTINGS	LENGTH	WEIGHT	BOX QTY
B3V58025	6000 PSI	Black	3/8"	.77"	3/8" MPT x M swivel	25 ft	7.6 lb	6
B3V58050	6000 PSI	Black	3/8"	.77"	3/8" MPT x M swivel	50 ft	15.25 lb	5
B3V58060	6000 PSI	Gray	3/8"	.77"	3/8" MPT x M swivel	50 ft	15.25 lb	5
B3V58075	6000 PSI	Black	3/8"	.77"	3/8" MPT x M swivel	75 ft	22.8 lb	3
B3V58100	6000 PSI	Black	3/8"	.77"	3/8" MPT x M swivel	100 ft	30.5 lb	2
B3V58101	6000 PSI	Gray	3/8"	.77"	3/8" MPT x M swivel	100 ft	30.5 lb	2
B3V58150	6000 PSI	Gray	3/8"	.77"	3/8" MPT x M swivel	150 ft	45.75 lb	1
B3V58200	6000 PSI	Gray	3/8"	.77"	3/8" MPT x M swivel	200 ft	61 lb	1

TEMP. -15° F to 250° F • Bend guards on each end

Heat resistant synthetic rubber inner tube

• Designed for high pressure cleaning applications

Abrasion resistant wrapped synthetic rubber cover

Double wire braided rubber hose

An ideal hose for hot water applications





REPAIR YOUR OWN HOSE (fittings & ferrules) Note: each fitting requires a crimp ferrule

ORDER #	DESCRIPTION	SIZE	WEIGHT	COLOR	BOX QTY
B3R58050	Bulk Hose	500 ft reel	155 lb	Black	1
B3R58060	Bulk Hose	500 ft reel	155 lb	Gray	1
899600038	Zinc Crimp Ferrule	20.6 mm ± 0.3 mm		1	25
898400738	Zinc Fitting	3/8" MPT x Barb	3.0 oz	1	25
898400739	Zinc Fitting	3/8" MPT x Barb swivel	3.5 oz	1	25
898400722	Brass/Plated Steel	M22	3.8 oz	1	25
080030839	Rubber Bend Restrictors	for 3/8" Hose		Red	25

Hoses

3/8" 7200 PSI "ULTRA HIGH" PRESSURE HOSE

ORDER #	TEMP.	PRESSURE	I.D.	O.D.	FITTINGS	LENGTH	WEIGHT	BOX QTY
B3V72003	-15° F to 250° F	7200 PSI	3/8"	.77"	3/8" MPT x MPT	3 ft	1.40 lb	25
B3V72004	-15° F to 250° F	7200 PSI	3/8"	.77"	3/8" MPT x MPT	4 ft	1.75 lb	25
B3V72050	-15° F to 250° F	7200 PSI	3/8"	.77"	3/8" MPT x MPT	50 ft	16.25 lb	4
B3V72100	-15° F to 250° F	7200 PSI	3/8"	.77"	3/8" MPT x MPT	100 ft	31.5 lb	2
B3V72150	-15° F to 250° F	7200 PSI	3/8"	.77"	3/8" MPT x MPT	150 ft	46.75 lb	1



- Designed for commercial high pressure cleaning applications
- An ideal hose for hot water applications
- Red bend guards on each end
- Commercial grade
- Synthetic rubber abrasion resistant wrapped cover

1/2" DOUBLE WIRE 4000 PSI HOSE

ORDER #	TEMP.	PRESSURE	I.D.	O.D.	FITTINGS	LENGTH	WEIGHT	BOX QTY
B3V00750	-15° F to 250° F	4000 PSI	1/2"	.81"	1/2" MPT x M swivel	50 ft	19.15 lb	3
B3V00755	-15° F to 250° F	4000 PSI	1/2"	.81"	1/2" MPT x M swivel	75 ft	27.75 lb	2
B3V00766	-15° F to 250° F	4000 PSI	1/2"	.81"	1/2" MPT x M swivel	100 ft	37.3 lb	2

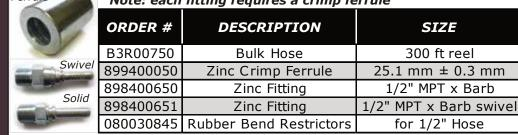
Jumper Hose lengths available from 2 ft to 12 ft per request

Crimp Ferrule

- Heat resistant synthetic rubber inner tube
- Designed for high pressure cleaning applications
- Double wire braided rubber hose
- Red bend guards on each end

REPAIR YOUR OWN HOSE (fittings & ferrules)

Note: each fitting requires a crimp ferrule



1/2" DOUBLE WIRE 6000 PSI HOSE

ORDER #	PRESSURE	I.D.	O.D.	FITTINGS	LENGTH	IWETCHT	BOX QTY
B3R00760	6000 PSI	1/2"	.81"	1/2" MPT x M swivel	350 ft Reel	150 lb	_
B3V00760	6000 PSI	1/2"	.81"	1/2" M swivel x M swivel	50 ft	23.5 lb	3
B3V00765	6000 PSI	1/2"	.81"	1/2" M swivel x M swivel	100 ft	45 lb	2



TEMP.

- -15° F to 250° F Heat resistant synthetic rubber inner tube
 - Designed for high pressure cleaning applications

BOX

QTY

25

25

25

25

COLOR

Black

Red

WEIGHT

125 lb

3.5 oz

- Double wire braided rubber hose
- Red bend guards on each end

SUTTNER SUPERBALLS

ORDER #	DESCRIPTION	COLOR	BOX QTY	BOX WEIGHT
200000505	For 3/8" 4000 PSI hose	Orange	36	1.2 lb
200000515	For 3/8" 6000 PSI hose	Red	36	1.2 lb
200000516	For 1/4" 3000 PSI hose	Blue	36	1.2 lb



- Greatly reduces hose cover wear caused by abrasion
- Helps keep hose clean and water from damming around it
- Easy handling and dragging of hose
- Recommended spacing is 16 inches
- Easy Installation









Scan QR code to watch a short demo

s://youtu.be/si6_qAYcUnE

HOSE BEND PROTECTORS (extends the life of the hose)

ORDER #	FITS HOSE	DESCRIPTION	WEIGHT
080030872	Fits 1/4" Hose	For assembly during manufacturing only	.02 lb
080030871	Fits 3/8" Hose	For assembly during manufacturing only	.14 lb
080030870 (red)	Fits 3/8" Hose	For assembly during manufacturing only	.14 lb

- Special material that is more UV and ozone resistant than rubber
- · Resistant to cleaning detergents





ALSO AVAILABLE: #080030871 in assorted colors: Special order, minimum quantities.







#080030871



Hoses



PROTECTIVE HOSE SLEEVE

ORDER #	FITS HOSE	DESCRIPTION	COLOR	WEIGHT
080030824	Fits 3/8" Hose	24" PVC	Black	.2 lb
080030825	Fits 3/8" Hose	24" PVC	Red	.2 lb

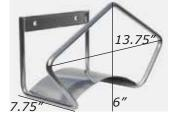
24" durable PVC protective guard attaches to the trigger gun end of a pressure washer hose providing the operator protection against high pressure burst



HOSE HANGER (stainless steel)

ORDER #	MATERIAL	DIMENSION	WEIGHT
11006	Polished Stainless Steel	13.75" x 6" x 7.75"	2 lb

- Polished stainless steel
- Food grade
- Holds 175 ft of 3/8" hose
- Holds 120 ft of 1/2" hose
- Holds 90 ft of 3/4" hose





PRIVATE LABEL HOSE

- Available on all of Suttner's high pressure hose, bulk reels and assemblies, except the SST hose
- Minimum order is 10,000 feet per hose style
 Example: Order (50) of 100 ft. assemblies and
 (100) of 50 ft. assemblies to total 10,000 feet
- · Available in all standard hose colors
- Full line of two piece crimp fittings available
- Designed for commercial pressure washing applications
- Available in 3000, 4000, & 6000 PSI hoses
- Available in 1/4", 3/8", and 1/2" hoses
- Temperature: -15° F to 250° F
- Chemical and heat resistant rubber inner tube
- Synthetic rubber cover

COMPANY NAME

↓ & INFORMATION HERE

SUTTNER (800) 831-0660



Layline Options:

- Colored background with one color text or logo
- One color text or logo

Actual font size on layline: Arial Black, 16 pt.

Foaming Products



Foam Chart

DETERMINE THE FOAM COMPONENTS YOU NEED

- 1 SELECT A FOAM INJECTOR TO FIT YOUR MACHINE & JOB Use the chart below for selection of Components
- 2 SELECT THE SPRAY GUN TO FIT YOUR REQUIREMENTS & MACHINE Spray Gun Chart below NOTE GPM ratings for gun selection
- 3 SELECT THE FOAMER THAT BEST SUITS YOUR CRITERIA

	INJECTORS							
1		Food Grade	# of Chemicals	Flow Rate	By pass Rinse Option	Description / Diagram		
=	ST-160		1	1-18 GPM		page 73		
NEW!	ST-160.3	1	123	1-24 GPM		page 77		
	ST-164		12	1-18 GPM	Disinfectant Rinse Foam	page 78		
	ST-166	41	12	1-18 GPM		page 80		
•	ST-167	4	1	1-18 GPM	Rinse	page 82		
			COMPRESSE		JECTORS			
		Food Grade	# of Chemicals	Flow Rate	By pass Option	Description / Diagram		
- - -	ST-160.2		1	1-18 GPM		page 76		
NEWI	ST- 160.3A	1	123	1-24 GPM		page 77		
1	ST-164A	1	12	1-18 GPM	Disinfectant Rinse Foam	page 79		
•	ST-168	41	1	1-18 GPM	Rinse	page 84		

Foam Chart

2	SPRAY GUNS							
		Food Grade	Below 6 GPM	Above 6 GPM	Relax Action Trigger	Description / Diagram		
0	ST- 2605F					page 94		
	ST- 2620F		\	\	V	page 94		
	ST- 2720F					page 95		
+	ST-3225			\		page 95		
	COMPRESSED AIR SPRAY GUNS							
		Food Grade	Below 6 GPM	Above 6 GPM	Relax Action Trigger	Description / Diagram		
B	ST-2620F w/ Foam Lance				√	page 94		

3	FOAMERS							
		Food Grade	Below 6 GPM	Above 6 GPM	Description / Diagram			
	ST-73		\		page 88			
	ST-73H		_	V	page 88			
	ST-75				page 88			
	ST-75S Food Grade				page 89			
	ST-75 Long Range Foam Nozzle				page 90			
6	ST-76			\	page 91			
- T	ST-72				page 92			
-	ST-72F Food Grade		\		page 92			
	ST-175		√		page 89			
	ST-176			√	page 91			

Foaming Injectors



ORDER #	NOZZLE / ORIFICE
200160499	3.0
200160500	3.5
200160505	4.0
200160510	4.5
200160515	5.5
200160520	6.0
200160525	7.0
200160530	8.0
200160535	8.5
200160540	9.0
200160545	10.0
200160550	11.0
200160555	12.0
200160560	12.5
200160565	14.0
200160570	15.0
200160575	18.0

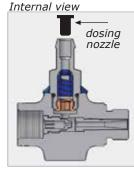
ST-160 CHEMICAL **INJECTOR** (single chemical)

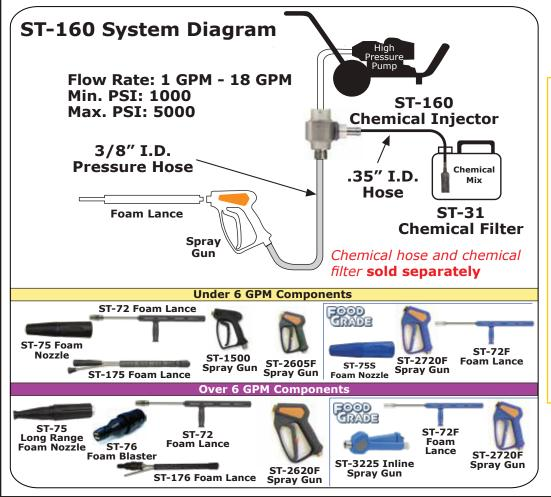
- Durable Stainless Steel housing
- 10 metering/dosing nozzles included (see page 86 for dilution ratios)
- Temperature: 194° F
- Inlet: 3/8" F • Outlet: 3/8" M • Weight .71 lb
- Optimum foam created 130°F or less



Available in all orifice sizes.









ST-160M CHEMICAL INJECTOR (single chemical)

With ST-161 Metering/Dosing Valve



101 Metering/ Dosing		
ORDER #	NOZZLE / ORIFICE	
200160600	3.0	
200160601	3.5	
200160602	4.0	
200160603	4.5	
200160604	5.5	
200160605	6.0	
200160606	7.0	
200160607	8.0	
200160608	8.5	
200160609	9.0	
200160610	10.0	
200160611	11.0	
200160612	12.0	
200160613	12.5	
200160614	14.0	
200160615	15.0	
200160616	18.0	

- Conserves chemicals
- Locks in position for accurate metering
- Multiple metering positions
- Temperature: 194° F

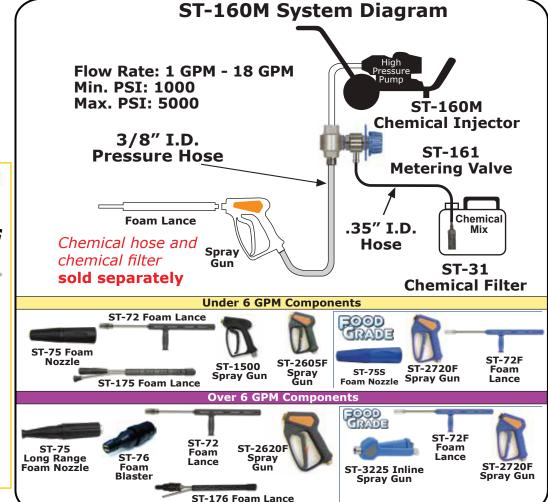
Inlet: 3/8" F
Outlet: 3/8" M
Weight 1.25 lb

• Optimum foam created 130°F or less

* Also available: Extreme chemical injectors for PH Level 2.0 or below

Available in all orifice sizes







UNIVERSAL FOAM INJECTOR KIT

Includes ST-75 Foam nozzle & ST-160 injector

Adapts to any pressure washer

ST-75 Foam Nozzle

ST-75 produces thick foam for an easy and safe application and to save on

chemical usage by reducing splash and drift of chemicals

PRESSURE	INLET	WEIGHT
4000 PSI	1/4"	.31 lb

ST-160 Stainless Steel injector

Durable stainless steel housing and single chemical

PRESSURE	INLET	OUTLET	WEIGHT
5000 PSI	3/8"	3/8"	.71 lb

ORDER #	KIT	ORIFICE
999160751	1	2.0 - 3.5
999160752	2	4.0 - 5.5
999160753	3	6.5 - 7.0


Fits all orifice sizes

*Optimum foam created 130°F or less





https://youtu.be/pl-eZl0aRtM



Foam injector conveniently attaches after the pump/unloader on your pressure washer



Also available with ST-76 Foam Nozzle

For high volume applications over 6 GPM

ORDER #	KIT	ORIFICE
999160764	4	7.5 - 8.5
999160765	5	9.0 - 12.0



ST-160.2 CHEMICAL INJECTOR (single chemical) ST-16U.2 CHEMICAL With ST-161 Metering/Dosing Valve



nternal view	
	如
le	

, ,
NOZZLE/ ORIFICE
5.5
6.0
7.0
8.0
8.5
9.0
10.0
11.0
12.0
12.5
14.0
15.0
18.0

Conserves chemicals

Locks in position for accurate metering

Multiple metering positions

• Temperature: 194° F

• Inlet: 1/2" F • Outlet: 1/2" F Weight: 2.20 lb

• Optimum foam created 130°F or less

* Also available: Extreme chemical injectors for PH Level 2.0 or below

Available in all orifice sizes

MOUNTING **BRACKET:** Included with Injector

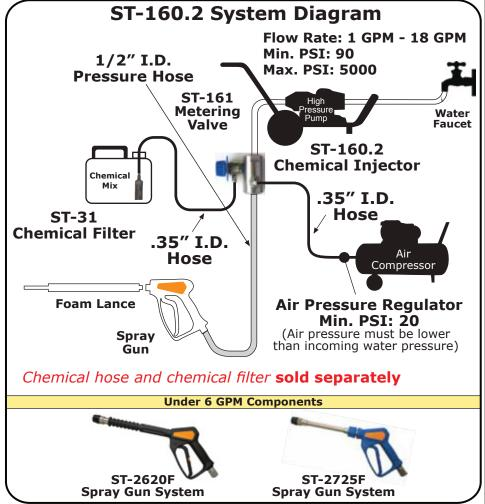


#200168420





The use of compressed air provides energy to propel foam faster and farther during application



ST-160.3 CHEMICAL INJECTOR (high flow)

For large water quantities and high dosing

 Three pairs of injector and nozzle in one housing and can be configured independently

Includes (3) dosing nozzles sets

Multiple metering positions

• Temperature: 194° F

• Inlet: 1/2" F • Outlet: 1/2"

 Flow Rate: 1 GPM - 24 GPM • Pressure: 90 - 5000 PSI

Weight: 3.55 lb

• Optimum foam created 130°F or less

* Also available: Extreme chemical injectors for PH Level 2.0 or below

Available in all orifice sizes



ST-160.3A CHEMICAL INJECTOR (high dosages)

For large water quantities and high dosing

 Three pairs of injector and nozzle in one housing and can be configured independently

Includes (3) dosing nozzles sets

Multiple metering positions

• Temperature: 194° F

• Inlet: 1/2" F • Outlet: 1/2"

Flow Rate: 1 GPM - 24 GPM

Pressure: 90 - 5000 PSI

• Weight: 3.55 lb

Optimum foam created 130°F or less

* Also available: Extreme chemical injectors for PH Level 2.0 or below

Available in all orifice sizes



The use of compressed air provides energy to propel foam faster and farther during application



MOUNTING **BRACKET:** Included with Injector

#200168420



#200168420

GRADE inlet

ST-164 CHEMICAL BYPASS INJECTOR

<u> </u>	U
ORDER #	NOZZLE / ORIFICE
200164499	3.0
200164500	3.5
200164502	4.0
200164503	4.5
200164504	5.5
200164505	6.0
200164506	7.0
200164507	8.0
200164508	8.5
200164509	9.0
200164510	10.0
200164511	11.0
200164512	12.0
200164513	12.5
200164516	18.0

- Durable stainless steel construction
- Food grade quality and specifications
- 20 dosing nozzles included
- Integrated lever that allows you to go from disinfectant to foam to rinse
- Temperature: 212° F

Inlet: 3/8" F Outlet: 1/2" F Weight: 4.80 lb

Optimum foam created 130°F or less

* Also available: Extreme chemical injectors for PH Level 2.0 or below

Available in all orifice sizes

rinse foam air intake dosing nozzle

dosing nozzlę disinfectant

Top view

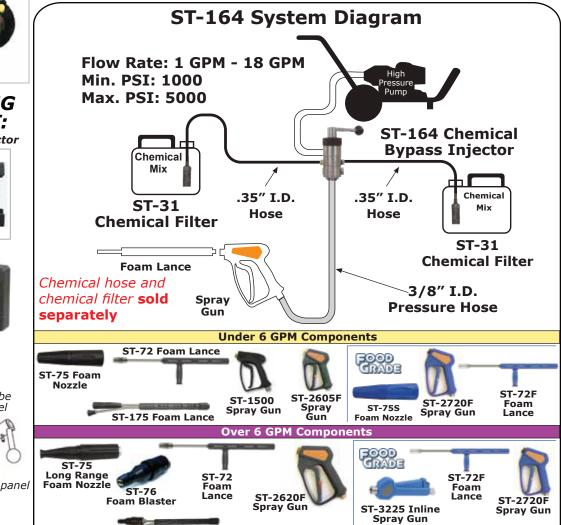
MOUNTING BRACKET:





#200168420

ST-164 can also be mounted to panel



ST-176 Foam Lance

ST-164A CHEMICAL BYPASS INJECTOR (with air intake)

With integrated lever that allows you to go from disinfectant to foam to rinse

NOZZLE / ORDER # **ORIFICE** 200164603 4.5 200164604 5.5 200164605 6.0 200164606 7.0 200164607 8.0 8.5 200164608 200164609 9.0 200164610 10.0 200164611 11.0 200164612 12.0 12.5 200164613 200164616 18.0

- Durable stainless steel construction
- Food grade quality and specifications
- 20 dosing nozzles included
- Integrated lever that allows you to go from disinfectant to foam to rinse
- Temperature: 212° F
- Inlet: 3/8" F • Outlet: 1/2" F Weight: 2.20 lb
- Optimum foam created 130°F or less

* Also available: Extreme chemical injectors for PH Level 2.0 or below

Available in all orifice sizes

The use of compressed air provides energy to propel foam faster and farther during application







MOUNTING **BRACKET:**

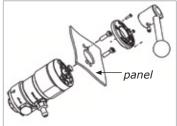
Included with Injector

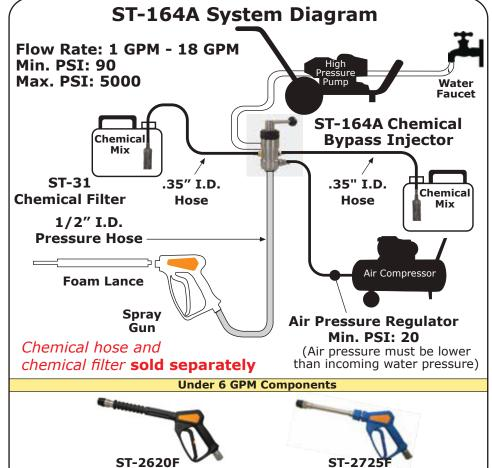


#200168420



ST-164A can also be mounted to panel






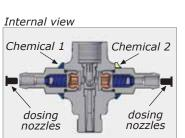
Spray Gun System

Spray Gun System

ST-166 DUAL CHEMICAL INJECTOR (stainless steel)

Use for chemical & foam applications





ORDER #	NOZZLE / ORIFICE
200166515	5.5
200166520	6.0
200166525	7.0
200166530	8.0
200166535	8.5
200166540	9.0
200166545	10.0
200166550	11.0
200166555	12.0
200166560	12.5
200166565	14.0
200166570	15.0
200166580	18.0
·	

- Designed to inject and mix 2 chemicals simultaneously
- Durable stainless steel
- 20 dosing nozzles to control chemical suction included (see page 86 for dilution ratios)

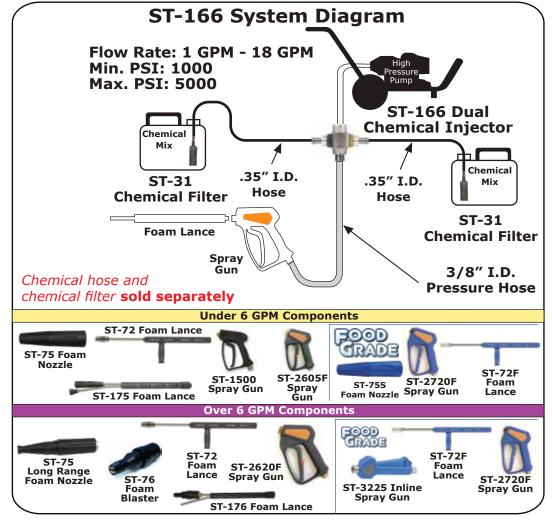
• Temperature: 194° F

Inlet: 3/8" FOutlet: 3/8" MWeight: .75 lb

 Optimum foam created 130°F or less

* Also available: Extreme chemical injectors for PH Level 2.0 or below

Available in all orifice sizes



N E W

ST-166M DUAL CHEMICAL INJECTOR (stainless steel)

with ST-161 metering valves

ORDER #	NOZZLE / ORIFICE
200166600	3.5
200166605	4.0
200166620	6.0
200166625	7.0
200166640	9.0
200166670	15.0

Designed to inject and mix 2 chemicals simultaneously

Durable stainless steel

Multiple metering positions

Temperature: 194° F

• Inlet: 3/8" F • Outlet: 3/8" M

• Weight: 1.35 lb



* Also available: Extreme chemical injectors for PH Level 2.0 or below

Available in all orifice sizes



ST-167 CHEMICAL BYPASS INJECTOR (stainless steel)

With integrated lever that allows you to go from chemical to rinse





ORDER #	NOZZLE / ORIFICE
200167504	5.5
200167505	6.0
200167506	7.0
200167507	8.0
200167508	8.5
200167509	9.0
200167510	10.0
200167511	11.0
200167512	12.0
200167513	12.5
200167514	14.0
200167515	15.0
200167516	18.0

- NOZZLE / Food grade quality and specifications
 - Integrated lever that allows you to go from disinfectant to foam to rinse
 - Durable stainless steel construction
 - 10 dosing nozzles included. (see page 86 for dilution ratios)
 - Temperature: 212° F

Inlet: 3/8" FOutlet: 3/8" FWeight: 2.38 lb

• Optimum foam created 130°F or less

* Also available: Extreme chemical injectors for PH Level 2.0 or below

Available in all orifice sizes

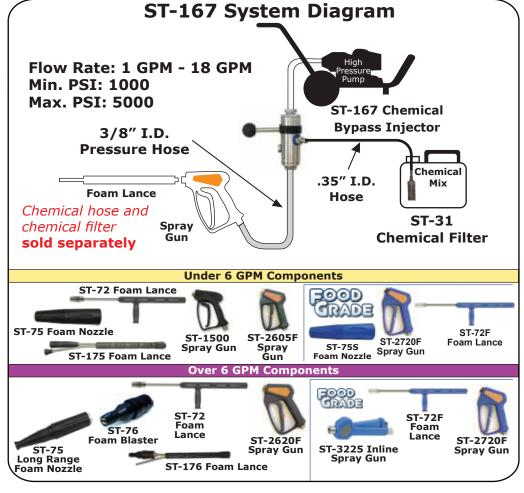
MOUNTING BRACKET:

Included with
__ Injector



#200168420





ST-167M CHEMICAL BYPASS INJECTOR (stainless steel)

W/ ST-161 metering/dosing valve

ORDER #	NOZZLE / ORIFICE
200167604	5.5
200167605	6.0
200167606	7.0
200167607	8.0
200167608	8.5
200167609	9.0
200167610	10.0
200167611	11.0
200167612	12.0
200167613	12.5
200167614	14.0
200167615	15.0
200167616	18.0

Food grade quality and specifications

 Integrated lever that allows you to go from disinfectant to foam to rinse


Multiple metering positions

• Temperature: 212° F

Flow Rate: 1-18 GPM

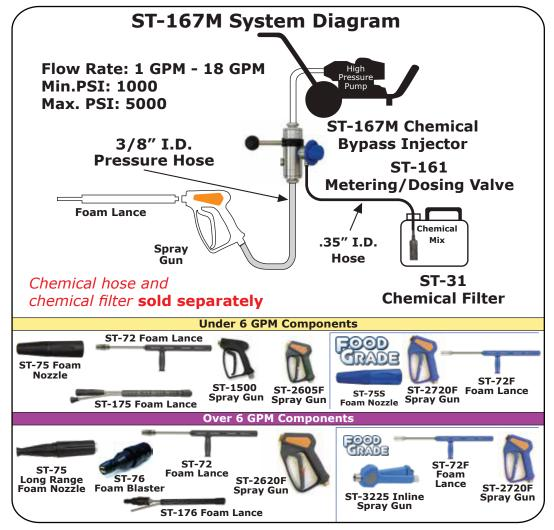
• Inlet: 3/8" F • Outlet: 3/8" F • Weight: 2.7 lb

• Optimum foam created 130°F or less



* Also available: Extreme chemical injectors for PH Level 2.0 or below

Available in all orifice sizes



MOUNTING **BRACKET:**

Included with Injector



#200168420



ST-168 CHEMICAL BYPASS INJECTOR (stainless steel)





ORDER #	NOZZLE / ORIFICE
200168535	5.5
200168545	6.0
200168555	7.0
200168556	8.0
200168558	8.5
200168559	9.0
200168560	10.0
200168561	11.0
200168562	12.0
200168565	12.5
200168564	14.0
200168565	15.0
200168568	18.0
200168565	15.0

- Food grade quality and specifications
- Integrated lever that allows you to go from disinfectant to foam to rinse
- Durable stainless steel construction
- 10 dosing nozzles included (see page 86 for dilution ratios)
- Temperature: 212° F
 Flow Rate: 1-18 GPM
 Inlet: 3/8" F
- Inlet: 3/8" FOutlet: 1/2" FWeight: 2.38 lb
- Optimum foam created 130°F or less
- * Also available: Extreme chemical injectors for PH Level 2.0 or below

Available in all orifice sizes

MOUNTING BRACKET: Included with Injector

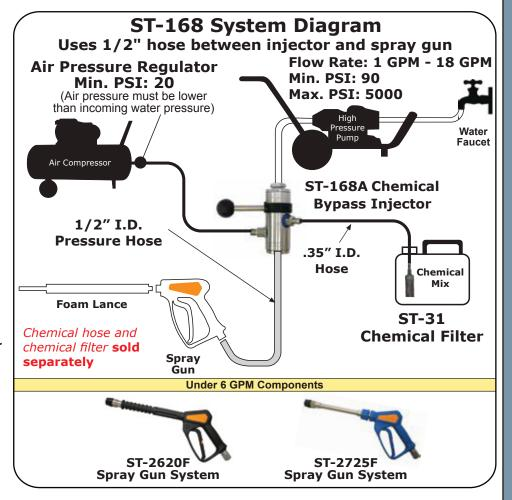


#200168420



The use of compressed air provides energy to propel foam faster and farther during application.





ST-168M CHEMICAL BYPASS INJECTOR (stainless steel)

W/ ST-161 metering/dosing valve & air module.

ORDER #	NOZZLE / ORIFICE
200168604	
200168604	5.5 6.0
200168606	7.0
200168607	8.0
200168608	8.5
200168609	9.0
200168610	10.0
200168612	11.0
200168614	12.0
200168616	12.5
200168617	14.0
200168618	15.0
200168619	18.0

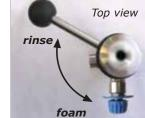
Food grade quality and specifications

 Integrated lever that allows you to go from disinfectant to foam to rinse

- Multiple metering positions
- Uses compressed air
- Temperature: 212° F
- Flow Rate: 1-18 GPM

• Inlet: 3/8" F • Outlet: 1/2" F • Weight: 2.7 lb

Optimum foam created 130°F or less



* Also available: Extreme chemical injectors for PH Level 2.0 or below

Available in all orifice sizes





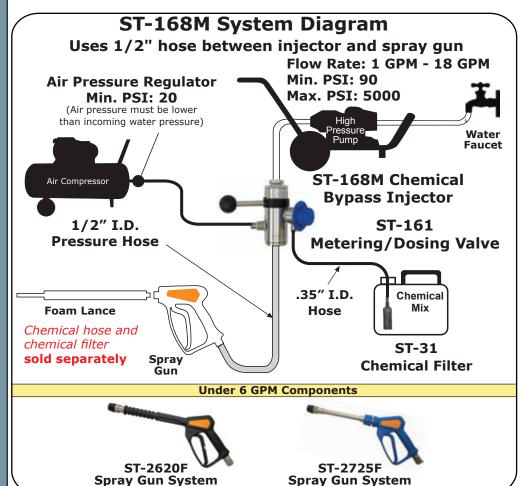


#200168420



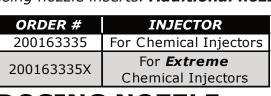
The use of compressed air provides energy to propel foam faster and farther during application.





DOSING NOZZLES (used to control chemical draw)

ST-160 Injector, ST-167 and ST-168 Bypass Injectors come with 10 dosing nozzle inserts. ST-164 & ST-166 Injectors come with 20 dosing nozzle inserts. ST-160.3A injector come with 30 dosing nozzle inserts. **Additional nozzles available.**



DOSING NOZZLE DILUTION RATIOS

The chart below shows dosing nozzle size. The percentage of draw may vary, because of the chemical viscosity.

The size of	
each dosing	
nozzle is	
marked on	
the lip of the individual nozzle	
individual nozzle	



Simply press the dosing nozzle into the barb as illustrated

Dosing Nozzle Size	% Chemical Draw	Ratio
8 0.5	0.5%	200:1
8 0.6	0.8%	125:1
3 0.7	1.0%	100:1
3 1.0	2.5%	40:1
1 .1	3.0%	33:1
3 1.2	4.0%	25:1
1.3	5.0%	20:1
3 1.5	8.0%	12.5:1
1 .7	9.0%	11.25:1
2 .0	10.0%	10:1

Location of dosing nozzles on injectors



ST-164 ST-166

ST-167/ST-168





ST-73 FOAMER

Convenient and portable for more effective foam cleaning for Industrial, Agriculture, Automotive/Fleet and Institutional applications



ORDER #	PRESSURE	TEMP.	FLOW RATE	INLET	BOTTLE SIZE	WEIGHT
200073907	1000 - 4350 PSI	130° F	up to 5 GPM	1/4" F	32 oz	1.10 lb
200073906	1000 - 4350 PSI	130° F	up to 5 GPM	1/4" F	64 oz	1.20 lb

- 5 position metering valve for chemical draw
- Stainless steel non-corrosive injector
- Easy to fill wide mouth bottle with fill markings
- Integrated injector (1.5 mm) (no additional injector required)







	J position metering valve						
POSITION	DILUTION RATE						
1	2 - 2.5%						
2	4 - 4.5%						
3	5 - 5.5%						
4	6.5 - 7%						
5	7.5 - 8%						

5 nosition metering valve

ST-73H FOAMER (high volume)

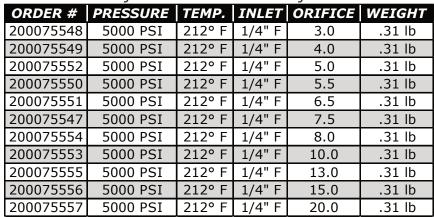
ORDER #	PRESSURE	TEMP.	FLOW RATE	INLET	BOTTLE SIZE	WEIGHT
200073916	1000 - 4350 PSI	130° F	up to 8 GPM	1/4" F	64 oz	1.20 lb

- 5 position metering valve for chemical draw
- Stainless steel non-corrosive injector
- Easy to fill wide mouth bottle with fill markings
- Integrated injector (1.8 mm) (no additional injector required)

Bottle only currently available in 64 oz bottle #020073520

ST-75 FOAM NOZZLE

Produces thick foam for an easy and safe application and to save on chemical usage by reducing splash and drift of chemicals in conjunction with Suttner injectors



- Saves time and money
- Flow Rate: 1 6 GPM Foam injector required





Easily change the spray pattern from vertical to horizontal





https://www.youtube.com/watch? v=KJxLKSWITcw

Optimum foam created 130°F or less

ST-175 FOAM LANCE (stainless steel)

ORDER #	PRESSURE	TEMP.	FLOW RATE	INLET	LENGTH	WEIGHT
200175420	5000 PSI	212° F	1-6 GPM	1/4" F	24 in.	2.7 lb
200175430	5000 PSI	212° F	1-6 GPM	1/4" F	36 in.	3.65 lb

- Stainless steel components
- Vented grip lance
- 1/4" turn for foam to rinse
- Injector nozzle sold separately

https://www.youtube.com/watch? $v=2_sNfU9at0w$

Scan QR code to watch a short demo





Twist for foam or rinse

Internal view



Vented grip handle



#200175430





#200175420



Use double nipple to attach accessories #57040 Brass #57049 S.S. (see page 97

ALSO AVAILABLE: ST-58 Change-Over Valve

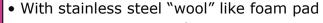
ORDER # | PRESSURE | TEMP. | INLET WEIGHT 200058600 5000 PSI 200° F 1/4" FPT .85 lb

- Stainless steel
- No roll-over nozzle
- Corrosive resistant


ST-75S FOAM NOZZLE (stainless steel)


ST- 75S produces thick foam for an easy and safe application and to save on chemical usage by reducing splash and drift of chemicals

Save on en	ave on enemied usage by reducing splash and arm of en								
ORDER #	PRESSURE	TEMP.	INLET	ORIFICE	WEIGHT				
200075574	4000 PSI	212° F	1/4" F	5.0	.31 lb				
200075572	4000 PSI	212° F	1/4" F	8.0	.31 lb				
200075573	4000 PSI	212° F	1/4" F	10.0	.31 lb				
200075575	4000 PSI	212° F	1/4" F	13.0	.31 lb				
200075576	4000 PSI	212° F	1/4" F	15.0	.31 lb				
200075577	4000 PSI	212° F	1/4" F	20.0	.31 lb				



Foam injector required





ST-75 LONG RANGE FOAM NOZZLE



		-		-		
ORDER #	PRESSURE	TEMP.	FLOW RATE	INLET	ORIFICE	WEIGHT
200075800065	2175 PSI	100° F	up to 7 GPM	1/4" FPT	6.5	.75 lb
200075800070	2175 PSI	100° F	up to 7 GPM	1/4" FPT	7.0	.75 lb
200075800075	2175 PSI	100° F	up to 7 GPM	1/4" FPT	7.5	.75 lb
200075800080	2175 PSI	100° F	up to 7 GPM	1/4" FPT	8.0	.75 lb
200075800100	2175 PSI	100° F	up to 7 GPM	1/4" FPT	10.0	.75 lb
200075800130	2175 PSI	100° F	up to 7 GPM	1/4" FPT	13.0	.75 lb
200075800150	2175 PSI	100° F	up to 7 GPM	1/4" FPT	15.0	.75 lb
200075810130	2175 PSI	100° F	up to 12 GPM	1/4" FPT	13.0	.75 lb
200075810150	2175 PSI	100° F	up to 12 GPM	1/4" FPT	15.0	.75 lb
200075810200	2175 PSI	100° F	up to 12 GPM	1/4" FPT	20.0	.75 lb

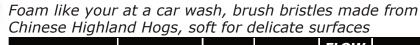
- 1/4" Brass inlet
- Adjustable airflow
- Throws foam 40 feet
- Optimum foam created 130°F or less



Scan QR code to watch a short demo

https://www.youtube.com/ watch?v=9z0tikW2_wg







ORDER #	PRESSURE	TEMP.	INLET	FLOW RATE	ORIFICE	WEIGHT
200023710040	2200 PSI	122° F	1/4" FPT	6 GPM	4.0	1.35 lb
200023710080	2200 PSI	122° F	1/4" FPT	6 GPM	8.0	1.35 lb
200023710100	2200 PSI	122° F	1/4" FPT	6 GPM	10.0	1.35 lb
200023710130	2200 PSI	122° F	1/4" FPT	6 GPM	13.0	1.35 lb

- Increases volume of foam without changing chemical intake
- Reduces chemical intake without changing foam consistency





https://www.youtube.com /watch?v=CUTL-ca6DYE



https://youtu.be /gHXs7VMZ4uk



ST-76 FOAM BLASTER

Use for high volume applications

	· · · · · · · · · · · · · · · · · · ·	J C G. C. C .				
ORDER #	PRESSURE	TEMP.	FLOW RATE	INLET	ORIFICE	WEIGHT
200076609	3625 PSI	194° F	6 - 16 GPM	1/2" F	(3) 3.0	1.15 lb
200076612	3625 PSI	194° F	6 - 16 GPM	1/2" F	(3) 4.0	1.15 lb
200076615	3625 PSI	194° F	6 - 16 GPM	1/2" F	(3) 5.0	1.15 lb
200076616	3625 PSI	194° F	6 - 16 GPM	1/2" F	(3) 5.5	1.15 lb
200076618	3625 PSI	194° F	6 - 16 GPM	1/2" F	(3) 6.5	1.15 lb
200076621	3625 PSI	194° F	6 - 16 GPM	1/2" F	(3) 7.0	1.15 lb
200076600	3625 PSI	194° F	6 - 16 GPM	1/2" F	(3) 7.5	1.15 lb
200076624	3625 PSI	194° F	6 - 16 GPM	1/2" F	(3) 8.0	1.15 lb
200076630	3625 PSI	194° F	6 - 16 GPM	1/2" F	(3) 10.0	1.15 lb
200076633	3625 PSI	194° F	6 - 16 GPM	1/2" F	(3) 11.0	1.15 lb
200076639	3625 PSI	194° F	6 - 16 GPM	1/2" F	(3) 13.0	1.15 lb
200076645	3625 PSI	194° F	6 - 16 GPM	1/2" F	(3) 15.0	1.15 lb



- Stainless steel injector nozzle
- Cover large areas
- 50° x 200 mm orifice
- Throws foam 40 feet
- Wider spray angle
- Foam injector required
- For applications 6 GPM or higher



Scan OR code to watch a short demo

https://www.youtube.com/ watch?v=pCoizFgZakk

ST-176 FOAM LANCE (stainless steel)

ORDER # | PRESSURE | TEMP. | FLOW RATE | INLET | LENGTH 200176410 3625 PSI 212° F 1-6 GPM 1/4" F | 27.5 in.

- Stainless steel components
- Vented grip lance
- 1/4" turn for foam to rinse
- Injector nozzle sold separately

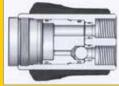


Use double nipple to attach accessories #57040 Brass #57049 S.S. (see page 97)





Twist for foam or rinse



Internal view



Vented grip handle

ALSO AVAILABLE: ST-58 Change-Over Valve

ORDER # | PRESSURE | TEMP. | INLET 200058600 5000 PSI 200° F 1/4" FPT .85 lb

- Stainless steel
- No roll-over nozzle
- Corrosive resistant





ST-72 FOAM LANCE

Air injector nozzle creates pressure

ORDER #	PRESSURE	TEMP.	ORIFICE	INLET	LENGTH	WEIGHT	COLOR
200072500	3625 PSI	130° F	9.5	1/4" M	23.5"	1.95 lb	Green
200072600	3625 PSI	130° F	9.5	1/4" M	47.25"	2.45 lb	Green
200072510	3625 PSI	130° F	13.0	1/4" M	23.5"	1.95 lb	Yellow
200072610	3625 PSI	130° F	13.0	1/4" M	47.25"	2.45 lb	Yellow
200072525	3625 PSI	130° F	22.0	1/4" M	23.5"	1.95 lb	Blue
200072526	3625 PSI	130° F	22.0	1/4" M	47.25"	2.45 lb	Blue
200072520	3625 PSI	130° F	25.0	1/4" M	23.5"	1.95 lb	Red
200072620	3625 PSI	130° F	25.0	1/4" M	47.25"	2.45 lb	Red

- Stainless steel with vented handle grip
- Optimum foam created 130°F or less



Orifice Indicator located on lance



Vented grip handle











ST-72F FOAM LANCE

Air injector nozzle creates pressure.

ORDER #	PRESSURE	TEMP.	ORIFICE	INLET	LENGTH	WEIGHT	COLOR
200072630	3625 PSI	130° F	9.5	1/4" MPT	23.5"	1.50 lb	Green
200072635	3625 PSI	130° F	13.0	1/4" MPT	23.5"	1.50 lb	Yellow
200072641	3625 PSI	130° F	22.0	1/4" MPT	23.5"	1.50 lb	Blue

- Stainless steel with vented handle grip
- Foam injector not required (consult tech support)
- Optimum foam created 130°F or less



Vented grip handle











Orifice Indicator located on lance

Foam Spray Guns



93

Foam Spray Guns



ST-2605F SPRAY GUN

Comfort design trigger system

 ORDER #
 PRESSURE
 TEMP.
 FLOW RATE
 INLET
 OUTLET
 WEIGHT

 202605601
 5000 PSI
 300° F
 12 GPM
 3/8" FPT 1/4" FPT
 1.28 lb

Repair Kit: #202300490

- Easiest opening and holding trigger in it's class
- Proper spray angle for optimal positioning of pressure points
- Orange trigger lock identifies foam spray gun
- Private Label Availability
- Optimum foam created 130°F or less



ST-2620F SPRAY GUN

For high volume, low pressure machines

 ORDER #
 PRESSURE
 TEMP.
 FLOW RATE
 INLET
 OUTLET
 WEIGHT

 202620511
 4000 PSI
 300° F
 18 GPM
 3/8" FPT 1/4" FPT
 1.30 lb

Repair Kit: #202710490

- Relax-Action[™] trigger, German Engineered Technology reduces trigger pulling force up to 40% and holding force up to 90%
- Proper spray angle for optimal positioning of pressure points
- Orange trigger lock identifies foam spray gun
- Private Label Availability
- Optimum foam created 130°F or less



ST-2620F SPRAY GUN w/ FOAM

LANCE (stainless steel)

			FLOW RATE		
202620915	4000 PSI	300° F	18 GPM	1/2" FPT	2.5 lb

Repair Kit: #202710490

- Relax-Action™ trigger, German Engineered Technology reduces trigger pulling force up to 40% and holding force up to 90%
- Forged brass housing for maximum strength
- · Orange trigger lock identifies foam spray gun
- For injectors using compressed air
- 50° x 200 mm orifice
- Optimum foam created 130°F or less

Foam Spray Guns

ST-2720F SPRAY GUN

ORDER # | PRESSURE | TEMP. | FLOW RATE | INLET OUTLET 202720511 4000 PSI 300° F 18 GPM 3/8" FPT 1/4" FPT 1.30 lb

Repair Kit: #202710490

- Relax-Action™ trigger, German Engineered Technology reduces trigger pulling force up to 40% and holding force up to 90%
- Professional model with patented technology
- Orange trigger lock identifies foam spray gun
- Private Label Availability
- Stainless steel housing and valve components
- Chemical Resistant
- Optimum foam created 130°F or less



ST-3225 INLINE SPRAY GUN

The ergonomic design of the ST-3225 helps reduce fatigue. Chemical resistant also makes this gun ideal for the food industry.

ORDER # | PRESSURE | TEMP. | FLOW RATE | INLET | OUTLET | WEIGHT 203225545 870 PSI 212° F 31.5 GPM 1/2" FPT

- LTF "Low Trigger Force" reduces pulling force by 40% and holding force by 90%
- Closed trigger design
- Stainless steel
- Lightweight
- Chemical resistant
- Private label availability
- Optimum foam created 130°F or less







Foam Accessories



From simple connectors and hoses to sophisticated metering valves, Suttner boasts a wide selection of foam accessories to complete your system. All parts are manufactured with the same high quality construction.

FOAM ACCESSOF

ST-3100 COUPLING (stainless steel)

ORDER #	PRESSURE	TEMP.	DESCRIPTION	WEIGHT
203100457	5000 PSI	302° F	1/2" FPT	.35 lb
203100656	5000 PSI	302° F	1/2" MPT	.35 lb

• High pressure couplings

ALSO AVAILABLE: Replacement O-rings

(two o-rings required)

ORDER #	SIZE
050000660	18 x 2
050000670	15.1 x 2.7







#203100656



#203100457

ST-3100 PLUGS (stainless steel)

				- /
ORDER #	PRESSURE	TEMP.	DESCRIPTION	WEIGHT
040005665	5000 PSI	302° F	1/4" FPT Plug	.16 lb
040005661	5000 PSI	302° F	1/2" FPT Plug	.16 lb
040005662	5000 PSI	302° F	1/4" MPT Plug	.16 lb
040005659	5000 PSI	302° F	1/2" MPT Plug	.16 lb

• High pressure plugs





#040005661





#040005662

#040005659

REDUCING BUSHING (stainless steel)

ORDER #	PRESSURE	TEMP.	DESCRIPTION	WEIGHT
57559	5000 PSI	300° F	3/8" F x 1/2" M	.08 lb





DOUBLE NIPPLE (stainless steel)

ORDER #	PRESSURE	TEMP.	DESCRIPTION	WEIGHT
57049	5000 PSI	300° F	1/4" M x 1/4" M	.08 lb





DOUBLE NIPPLE (brass)

ORDER #	PRESSURE	TEMP.	DESCRIPTION	WEIGHT
57040	4000 PSI	300° F	1/4" M x 1/4" M	.08 lb



REDUCING NIPPLE (stainless steel)

ORDER #	PRESSURE	TEMP.	DESCRIPTION	WEIGHT
57549	5000 PSI	300° F	1/2" M x 3/8" F	.08 lb



Foam Accessories



ST-32 CHEMICAL STRAINER (stainless steel)

Soap enters through strainer preventing debris from entering the pump. A durable alternative to lightweight strainers.

ORDER #	HOSE BARB	MATERIAL	WEIGHT
200032600	5/16" or 3/8"	Stainless Steel	.06 lb

- Chemical resistant plastic screen outperforms stainless steel screens
- Straight through design
- 4 ft clear hose available, #900000041



ST-161 METERING VALVE (stainless steel)

ORDER #	TEMP.	HOSE BARB	WEIGHT
200161500	212° F	.35"	1.75 lb

- Fits foam injectors: ST-160, ST-164, ST-166, ST-167 and ST-168
- Eliminates the need for dosing nozzles
- Adjustable



Easy to read dial



ST-161 STOP NUT (stainless steel)





 Preset dosing valve and replace dial with stop nut so it can't be adjusted






TWO COMPONENT INLET (stainless steel)

ORDER # 200164355



- Easily connects to all chemical intake injectors
- Swiveling Inlet
- FEPM seals as standard





disinfectant

NYLON HOSE (reinforced pvc)

ORDER #	TEMP.	I.D.	COLOR
080000004	140° F	.35"	Clear (universal)
080000310	140° F	.35"	Blue (foam)
080000320	140° F	.35"	Yellow (disinfectant)

- Reinforced with (5) layers of PVC
- Price per foot (available in any length)

Sanitizing & Disinfecting



Introducing our new line of sanitizing and disinfecting products. Easily sanitize and disinfect high traffic areas.

Sanitizing & Disinfecting



STAINLESS STEEL FOGGING NOZZLE

ORDER # | TEMP. | INLET | MATERIAL 200078830 302° F 1/4" F Stainless Steel


 Use for disinfection, humidification, cooling, dust suppression, decontamination, odor control in agricultural, food and construction industry, firefighting technology, car washing and detailing

Longcast Stainless Steel Nozzle SOLD SEPARATELY



ORDER #	NOZZLE SIZE
200078412	1.2 mm
200078415	1.5 mm
200078418	1.8 mm
200078420	2.0 mm
200078423	2.3 mm
200078425	2.5 mm
200078430	3.0 mm
200078435	3.5 mm
200078440	4.0 mm
200078445	4.5 mm
200078450	5.0 mm
200078470	7.0 mm





NEW

SANITIZING & DISINFECTING COLD AIR FOGGER (ST-83)

- Easily sanitize and disinfect interiors to remove viruses and bacteria
- Stainless steel components
- Compressed air connection is required
- Perfect tool for cleaning in hotels, public and agricultural areas, vehicles and so much more!
- The mist easily gets in the smallest areas and cracks



Two different fog nozzle inserts are included. Easy change of nozzles by hand screw connection.



Better swirling: Particularly suitable in smaller rooms



Larger throw range: For the treatment of entire rooms or for targeted treatment at the air intake of ventilation systems.






Scan QR code to watch a short demo

https://www.youtube.com/wa tch?v=d0WmJRosSjk&feature =youtu.be

ALSO AVAILABLE: Window Attachment #200083400







1/8" 4800 PSI BLACK SMOOTH HOSE

ORDER #	PRESSURE	ТЕМР.	I.D.	O.D.	FITTINGS	LENGTH	WEIGHT	BOX QTY
894800025	4800 PSI	160° F	.12"	.27"	1/8" MPT x 1/8" MPT	25 ft	2.5 lb	12
894800050	4800 PSI	160° F	.12"	.27"	1/8" MPT x 1/8" MPT	50 ft	4.3 lb	6
894800100	4800 PSI	160° F	.12"	.27"	1/8" MPT x 1/8" MPT	100 ft	7.75 lb	3



- Kevlar braid reinforced
- Seamless nylon inner tube
- 1" bend radius (2.54 cm)
- Black abrasion resistant polyurethane smooth cover
- Maximum flow rate up to 1.5 GPM
- 2.5:1 burst to operating pressure
- Lightweight and highly flexible





REPAIR YOUR OWN HOSE (fittings & ferrules)

Note: each fitting requires a crimp

ORDER #	DESCRIPTION	SIZE	BOX QTY
899480008	Zinc Crimp Ferrule	6.5 mm - OD	25
898480008	Zinc Fitting	1/8" MPT x 1/8" Barb	25

3/16" 4800 PSI BLACK SMOOTH HOSE

ORDER #	PRESSURE	TEMP.	I.D.	O.D.	FITTINGS	LENGTH	WEIGHT	BOX QTY
894803050	4800 PSI	160° F	.19"	.39"	1/8" MPT x 1/8" MPT	50 ft	5.37 lb	6
894803100	4800 PSI	160° F	.19"	.39"	1/8" MPT x 1/8" MPT	100 ft	9.75 lb	3



- Polyester braid reinforced
- Seamless nylon inner tube
- Male NPT zinc plated steel fitting
- Black abrasion resistant polyurethane smooth cover
- Maximum flow rate up to 2.5 GPM
- 2.5:1 burst to operating pressure
- Lightweight and highly flexible
- Ideal for 2"-4" diameter lines
- 1.18" bend radius (3.00 cm)



Note: each fitting requires a crimp

ORDER #	DESCRIPTION	SIZE	BOX QTY
899480016	Zinc Crimp Ferrule	10.5 mm - OD	25
898480016	Zinc Fitting	1/8" MPT x 3/16" Barb	25





WIRE BRAID RUBBER SMOOTH SEWER HOSE

ORDER #	PRESSURE	TEMP.	I.D.	O.D.	FITTINGS	BEND RADIUS	LENGTH	WEIGHT
084290050	2900 PSI	140° F	1/8"	.41"	1/8" MPT x 1/4" MPT	1.5"	50 ft	4.3 lb
084290100	2900 PSI	140° F	1/8"	.41"	1/8" MPT x 1/4" MPT	1.5"	100 ft	8.5 lb
084350054	4350 PSI	212° F	1/4"	.44"	1/4" MPT x 1/4" MPT	2.95"	50 ft	4.3 lb
084350104	4350 PSI	212° F	1/4"	.44"	1/4" MPT x 1/4" MPT	2.95"	100 ft	8.5 lb
084350154	4350 PSI	212° F	1/4"	.44"	1/4" MPT x 1/4" MPT	2.95"	150 ft	13 lb
084350204	4350 PSI	212° F	1/4"	.44"	1/4" MPT x 1/4" MPT	2.95"	200 ft	17.25 lb
084400025	4400 PSI	160° F	1/4"	.47"	1/8" MPT x 1/8" MPT	1.25"	25 ft	1.8 lb
084400026	4400 PSI	160° F	1/4"	.47"	1/8" x 1/8" 25' w/4.5 nozzle & M22 nipple	1.25"	25 ft	1.8 lb

• Durable wire braid rubber construction, flexible and lightweight for cornering around line elbows





comes with 4.5 sewer nozzle & M22 nipple

1/4" TEXTILE BRAID THERMOPLASTIC SMOOTH HOSE

ORDER #	PRESSURE	TEMP.	I.D.	O.D.	FITTINGS	LENGTH	WEIGHT	BOX QTY
894400050	4400 PSI	160° F	.25"	.47"	1/4" MPT x 1/4" MPT Swivel	50 ft	6.75 lb	10
894400075	4400 PSI	160° F	.25"	.47"	1/4" MPT x 1/4" MPT Swivel	75 ft	9.25 lb	5
894400100	4400 PSI	160° F	.25"	.47"	1/4" MPT x 1/4" MPT Swivel	100 ft	12.5 lb	6
894400150	4400 PSI	160° F	.25"	.47"	1/4" MPT x 1/4" MPT Swivel	150 ft	18.25 lb	4
894400200	4400 PSI	160° F	.25"	.47"	1/4" MPT x 1/4" MPT Swivel	200 ft	24 lb	3
894400300	4400 PSI	160° F	.25"	.47"	1/4" MPT x 1/4" MPT Swivel	300 ft	35.5 lb	2

- Polyester braid reinforced
- Seamless thermoplastic inner tube
- Male NPT zinc plated steel fitting
- Black abrasion resistant thermoplastic smooth cover
- Maximum flow rate up to 4.0 GPM
- 2.5:1 burst to operating pressure
- Lightweight and highly flexible
- Ideal for 2"-4" diameter lines
- 1.57 bend radius (3.99 cm)







REPAIR YOUR OWN HOSE (fittings & ferrules)

Note: each fitting requires a crimp

ORDER #	DESCRIPTION	SIZE	BOX QTY
899440014	Zinc Crimp Ferrule	13.5 mm - OD	25
898440014	Zinc Fitting	1/4" MPT x Barb	25
898440015	Zinc Fitting	1/4" MPT x Barb swivel	25



3/8" 4000 PSI BLACK SMOOTH HOSE

ORDER #	PRESSURE	ТЕМР.	I.D.	O.D.	FITTINGS	LENGTH	WEIGHT	BOX QTY
894000050	4000 PSI	160° F	.38"	.63"	3/8" MPT x 3/8" MPT Swivel	50 ft	10.24 lb	6
894000100	4000 PSI	160° F	.38"	.63"	3/8" MPT x 3/8" MPT Swivel	100 ft	19 lb	3
894000150	4000 PSI	160° F	.38"	.63"	3/8" MPT x 3/8" MPT Swivel	150 ft	27.75 lb	2
894000200	4000 PSI	160° F	.38"	.63"	3/8" MPT x 3/8" MPT Swivel	200 ft	46.5 lb	1
894000250	4000 PSI	160° F	.38"	.63"	3/8" MPT x 3/8" MPT Swivel	250 ft	55.25 lb	1
894000300	4000 PSI	160° F	.38"	.63"	3/8" MPT x 3/8" MPT Swivel	300 ft	64 lb	1



- Reinforced with (1) layer of steel wire braid
- Seamless nylon inner tube
- Highly flexible
- Black abrasion resistant polyurethane smooth cover
- Maximum flow rate up to 9.0 GPM
- 2.51 burst to operating pressure
- Ideal for 4"-8" diameter lines
- 3.94" bend radius (10.1 cm)



REPAIR YOUR OWN HOSE (fittings & ferrules)

Note: each fitting requires a crimp

ORDER #	DESCRIPTION	SIZE	BOX QTY
899400045	Zinc Crimp Ferrule	19 mm - OD	25
898400038	Zinc Fitting	3/8" MPT x Barb	25
898400039	Zinc Fitting	3/8" MPT x Barb swivel	25

1/2" 4000 PSI GREEN SMOOTH HOSE

ORDER #	PRESSURE	TEMP.	I.D.	O.D.	FITTINGS	LENGTH	WEIGHT
894012050	4000 PSI	160° F	.50"	.81"	1/2" MPT x 1/2" MPT Swivel	50 ft	23.5 lb
894012100	4000 PSI	160° F	.50"	.81"	1/2" MPT x 1/2" MPT Swivel	100 ft	28.5 lb
894012200	4000 PSI	160° F	.50"	.81"	1/2" MPT x 1/2" MPT Swivel	200 ft	64.5 lb
894012300	4000 PSI	160° F	.50"	.81"	1/2" MPT x 1/2" MPT Swivel	300 ft	91 lb
894012500	4000 PSI	160° F	.50"	.81"	1/2" MPT x 1/2" MPT Swivel	500 ft	143 lb



- Reinforced with (2) layers of steel wire braid
- Seamless nylon inner tube
- Green abrasion resistant polyurethane smooth cover
- Maximum flow rate up to 15 GPM
- Ideal for 6"-12" diameter lines
- 3.94" bend radius (10.1 cm)



REPAIR YOUR OWN HOSE (fittings & ferrules)

Note: each fitting requires a crimp

ORDER #	DESCRIPTION	SIZE	BOX QTY
899400012	Zinc Crimp Ferrule	23 mm - OD	15
898400050	Zinc Fitting	1/2" MPT x Barb	15
898400051	Zinc Fitting	1/2" MPT x Barb swivel	15

NON-ROTATING MINI SEWER NOZZLE

ORDER #	PRESSURE	O.D.	NOZZLE SIZE	REAR JETS		INLET
120000380	7252 PSI	.39"	030	3	_	1/16" F
120001380	7252 PSI	.39"	065	3	_	1/16" F
120373373	7252 PSI	.39"	065	3	3	1/16" F

- (3) rear jets for maximum thrust
- (3) (90°) side jet option for powerful wall coverage
- Ideal for 1/2" 1" diameter lines
- Stainless steel



NON-ROTATING "COMPRESSOR" SEWER NOZZLE

ORDER #	PRESSURE	O.D.	FLOW RATE	NOZZLE SIZE	FRONT JETS	REAR JETS	INLET
120155375	7252 PSI	.59"	4.5 GPM	035	1	3	1/8" F
10120045004	7252 PSI	.59"	4.5 GPM	045	1	4	1/8" F
10120045103	7252 PSI	.59"	4.5 GPM	045	1	3	1/8" F
10120055004	7252 PSI	.59"	4.5 GPM	055	1	4	1/8" F
10120055103	7252 PSI	.59"	4.5 GPM	055	1	3	1/8" F
10120080004	7252 PSI	.59"	4.5 GPM	080		4	1/8" F
10120080103	7252 PSI	.59"	4.5 GPM	080	1	3	1/8" F



- Compact design is ideal for maneuvering through tight elbows
- Front port blasts through roots, solid clogs, scale and ice
- Ideal for 1" 3" diameter lines
- Hardened stainless steel

NON-ROTATING "PREDATOR" SEWER NOZZLE

ORDER #	PRESSURE	O.D.	FLOW RATE	NOZZLE SIZE	FRONT JETS	REAR JETS	INLET
120163390	7252 PSI	.86"	6.6 GPM	045	1	3	1/4" F

- Cone shape design is ideal for maneuvering through tight bends and traps
- Front jets for blasting through clogs
- (3) rear jets for a maximum thrust and cleaning impact
- Hardened stainless steel
- Ideal for 2" 4" diameter lines



NON-ROTATING "ROOT RAM" SEWER NOZZLE



ORDER #	PRESSURE	O.D.	FLOW RATE	NOZZLE SIZE	FRONT JETS	REAR JETS	INLET
120155672	7252 PSI	.86"	7.9 GPM	065	1	6	1/4" F

- (3) rear (30°) jets and (3) rear (45°) for better drive and cleaning coverage
- Ideal for 2" 4" lines
- Hardened stainless steel

NON-ROTATING "GREASE BALL" SEWER NOZZLE



ORDER #	PRESSURE	O.D.	NOZZLE SIZE	REAR JETS	INLET
120000860	7252 PSI	1"	080	8	1/4" F

- Designed for cleaning side wall debris and works well on roots
- · Hardened stainless steel
- Ideal for 2" 4" diameter lines
- Designed for cleaning side wall debris and works well on roots
- Jets are recessed for damage protection

NON-ROTATING "HYDRO MOLE" SEWER NOZZLE



ORDER #	PRESSURE	O.D.	NOZZLE SIZE	FRONT JETS	REAR JETS	INLET
120460385	7250 PSI	.86"	070	4	3	1/4" F

- 4 strong, concentrated forward jets for breaking through most any solid clog, including ice
- Ideal for 2" 4" lines
- Nozzle jets are recessed for protection against physical impact

NON-ROTATING "NEGOTIATOR" SEWER NOZZLE



ORDER #	PRESSURE	O.D.	FLOW RATE	NOZZLE SIZE	FRONT JETS	REAR JETS	INLET
120163391	7252 PSI	.86"	7.9 GPM	050	1	3	1/4" F
120000675	7252 PSI	.86"	7.9 GPM	060		6	1/4" F
120000073	7232 131	.00	7.5 0111	000		3	±/ ⊤ I



- Compact design, ideal for tight elbows
- Hardened stainless steel
- Ideal for 2" 4" diameter lines
- Available with 3 or 6 rear jets
- Also available with or without front jets

NON-ROTATING "BALL TYPE" SEWER NOZZLE

ODDED #	DDESCUDE	0.0	NOZZLE	FRONT	REAR	TNIET
ORDER #	PRESSURE	U.D.	SIZE	JETS	JETS	INLE



1/8" ideal for 1" - 3" lines

122370170	4200 PSI	.59"	055	1	3	1/8" F
122385185	4200 PSI	.59"	060	1	3	1/8" F
122390190	4200 PSI	.59"	065	1	3	1/8" F
122300100	4200 PSI	.59"	075	1	3	1/8" F
122320120	4200 PSI	.59"	100	1	3	1/8" F
900204012	4200 PSI	.59"	120	1	3	1/8" F
121370000	4200 PSI	.75"	035	_	3	1/4" F
121395000	4200 PSI	.75"	040	_	3	1/4" F
121380000	4200 PSI	.75"	045	_	3	1/4" F
121390000	4200 PSI	.75"	050		3	1/4" F
121480000	4200 PSI	.75"	055		4	1/4" F
121300000	4200 PSI	.75"	060	_	3	1/4" F
121312000	4200 PSI	.75"	090	_	3	1/4" F
121880000	4200 PSI	.75"	120	_	8	1/4" F
121360170	4200 PSI	.75"	040	1	3	1/4" F
121370170	4200 PSI	.75"	045	1	3	1/4" F
121375175	4200 PSI	.75"	055	1	3	1/4" F
121470170	4200 PSI	.75"	060	1	4	1/4" F
121390191	4200 PSI	.75"	065	1	3	1/4" F
121480180	4200 PSI	.75"	075	1	4	1/4" F
121395195	4200 PSI	.75"	080	1	3	1/4" F
121310000	4200 PSI	.75"	090	1	3	1/4" F
121320010	4200 PSI	.75"	100	1	3	1/4" F
121500100	4200 PSI	.75"	100	1	5	1/4" F
121320000	4200 PSI	.75"	120	1	3	1/4" F
123065184	4200 PSI	.920"	070	-	4	3/8" F
123065188	4200 PSI	.920"	040	1	3	3/8" F
123065187	4200 PSI	.920"	055	1	3	3/8" F
123065189	4200 PSI	.920"	085	1	4	3/8" F
123065186	4200 PSI	.920"	120	1	4	3/8" F
123065185	4200 PSI	.920"	140	1	4	3/8" F
123065182	4200 PSI	.920"	150	1	4	3/8" F
123065181	4200 PSI	.920"		1	4	3/8" F
- Nozzles u	ith forward	n o uto	blact thus	uah ana	hraali	



1/4" ideal for 2" - 4" lines



3/8" ideal for 4" - 8" lines

- Nozzles with forward ports blast through and break up clogs
- Rear ports thrust nozzle forward and flush debris
- Great cornering ability
- Stainless steel
- Size stamped nozzle

NON-ROTATING "BULLET" SEWER NOZZLE



1/4" ideal for 2" - 4" lines



3/8" ideal for 4" - 8" lines



-KOIAIII	10 00		1 31	VVLK	1102	<u> </u>
ORDER #	PRESSURE	O.D.	NOZZLE SIZE	FRONT JETS	REAR JETS	INLET
649030216040	7252 PSI	.98"	040	None	6	1/4" F
649030216045	7252 PSI	.98"	045	1	6	1/4" F
649030216055	7252 PSI	.98"	055	1	6	1/4" F
649030216060	7252 PSI	.98"	060	1 or None	6	1/4" F
649030216070	7252 PSI	.98"	070	1	6	1/4" F
649030216080	7252 PSI	.98"	080	1 or None	6	1/4" F
649030216081	7252 PSI	.98"	080	1	6	1/4" F
649030216085	7252 PSI	.98"	085	1	6	1/4" F
649030216100	7252 PSI	.98"	100	1	6	1/4" F
649030216120	7252 PSI	.98"	120	1 or None	6	1/4" F
649030216150	7252 PSI	.98"	150	1	6	1/4" F
649030216161	7252 PSI	.98"	160	0	6	1/4" F
649030216180	7252 PSI	.98"	180	1	6	1/4" F
649030216200	7252 PSI	.98"	200	1 or None	6	1/4" F
649030216250	7252 PSI	.98"	250	1	6	1/4" F
649030314045	7252 PSI	1.18"	045	1	4	3/8" F
649030314050	7252 PSI	1.18"	050	1	4	3/8" F
649030314055	7252 PSI	1.18"	055	1	4	3/8" F
649030314060	7252 PSI	1.18"	060	1	4	3/8" F
649030314061	7252 PSI	1.18"	060	0	4	3/8" F
649030314065	7252 PSI	1.18"	065	1	4	3/8" F
649030314080	7252 PSI	1.18"	080	1	4	3/8" F
649030314081	7252 PSI	1.18"	080	0	4	3/8" F
649030314100	7252 PSI	1.18"	100	1	4	3/8" F
649030314101	7252 PSI	1.18"	100	0	4	3/8" F
649030314120	7252 PSI	1.18"	120	1 or None	4	3/8" F
649030314150	7252 PSI	1.18"	150	1	4	3/8" F
649030314200	7252 PSI	1.18"	200	1	4	3/8" F
649030316050	7252 PSI	.98"	050	1	6	3/8" F
649030316060	7252 PSI	.98"	060	1 or None	6	3/8" F
649030316065	7252 PSI	.98"	065	1	6	3/8" F
649030316080	7252 PSI	.98"	080	1 or None	6	3/8" F
649030316081	7252 PSI	.98"	080	0	6	3/8" F
649030316100	7252 PSI	.98"	100	1	6	3/8" F
649030316120	7252 PSI	.98"	120	1 or None	6	3/8" F
649030316121	7252 PSI	.98"	120	0	6	3/8" F
649030316140	7252 PSI	.98"	140	1	6	3/8" F
649030316150	7252 PSI	.98"	150	1	6	3/8" F
649030316200	7252 PSI	.98"	200	1 or None	6	3/8" F
649030316250	7252 PSI	.98"	250	1	6	3/8" F

- Made of wear resistant stainless steel
- Available with or without front jets
- Sturdy wall thickness
- All ports are hardened stainless steel inserts, precisely drilled for efficiency
- Ideal for removing sludge and silt; and blasting through frozen clogs

NON-ROTATING "BULLET" SEWER NOZZLE

ORDER #	PRESSURE	O.D.	NOZZLE SIZE	FRONT JETS	REAR JETS	INLET
649030416041	7252 PSI	1.18"	040	1	6	1/2" F
649030416045	7252 PSI	1.18"	045	1	6	1/2" F
649030416060	7252 PSI	1.18"	060	1 or None	6	1/2" F
649040416075	7252 PSI	1.18"	075	1	6	1/2" F
649030416080	7252 PSI	1.18"	080	1 or None	6	1/2" F
649030416081	7252 PSI	1.18"	080	0	6	1/2" F
649030416100	7252 PSI	1.18"	100	1	6	1/2" F
649030416120	7252 PSI	1.18"	120	1 or None	6	1/2" F
649030416121	7252 PSI	1.18"	120	0	6	1/2" F
649030416140	7252 PSI	1.18"	140	1	6	1/2" F
649030416150	7252 PSI	1.18"	150	1	6	1/2" F
649030416151	7252 PSI	1.18"	150	0	6	1/2" F
649030416180	7252 PSI	1.18"	180	1	6	1/2" F
649030416200	7252 PSI	1.18"	200	1 or None	6	1/2" F
649030416201	7252 PSI	1.18"	200	0	6	1/2" F
649030415280	7252 PSI	1.18"	280	0	6	1/2" F
649030416280	7252 PSI	1.18"	280	1	6	1/2" F
649030416355	7252 PSI	1.18"	355	0	6	1/2" F
649030416615	7252 PSI	1.18"	615	1	6	1/2" F
652200040400	7252 PSI	2.76"	400	0	6	3/4" F
652200040401	7252 PSI	2.76"	400	1	6	3/4" F
652200040450	7252 PSI	2.76"	450	1	6	3/4" F
652200030470	7252 PSI	2.76"	470	1	6	3/4" F
652200040470	7252 PSI	2.76"	470	0	6	3/4" F
652200030615	7252 PSI	2.76"	615	1	6	3/4" F
652200060230	7252 PSI	2.95"	230	1	8	1" F
652200060650	7252 PSI	2.95"	650	1	8	1" F
652200050750	7252 PSI	2.95"	700	0	8	1" F
652200060750	7252 PSI	2.95"	750	1	8	1" F



1/2" ideal for 6"-12" lines



3/4" ideal for 12"-20" lines



1" ideal for 20"-28" lines



- Made of wear resistant stainless steel
- Available with or without front jets
- Sturdy wall thickness
- All ports are hardened stainless steel inserts, precisely drilled for efficiency
- Ideal for removing sludge and silt; and blasting through frozen clogs



- 1/4" ideal for 2" 4" lines3/8" ideal for 4" 8" lines
- 1/2" ideal for 6" 12" lines

WARHEAD RADIAL NOZZLES

ORDER #	PRESSURE	NOZZLE SIZE	FRONT JETS	SIDE JETS	REAR JETS	INLET
649110219065	7250 PSI	065	1	6	3	1/4" F
649110219080	7250 PSI	080	1	6	3	1/4" F
649110219100	7250 PSI	100	1	6	3	1/4" F
649110219120	7250 PSI	120	1	6	3	1/4" F
649110219150	7250 PSI	150	1	6	3	1/4" F
649110219200	7250 PSI	200	1	6	3	1/4" F
649110319065	7250 PSI	065	1	6	3	3/8" F
649110319080	7250 PSI	080	1	6	3	3/8" F
649110319100	7250 PSI	100	1	6	3	3/8" F
649110319120	7250 PSI	120	1	6	3	3/8" F
649110319150	7250 PSI	150	1	6	3	3/8" F
649110319200	7250 PSI	200	1	6	3	3/8" F
649110419080	7250 PSI	080	1	6	3	1/2" F
649110419100	7250 PSI	100	1	6	3	1/2" F
649110419120	7250 PSI	120	1	6	3	1/2" F
649110419150	7250 PSI	150	1	6	3	1/2" F
649110419200	7250 PSI	200	1	6	3	1/2" F
649110419250	7250 PSI	250	1	6	3	1/2" F

- Made of wear resistant hardened stainless steel
- All ports are hardened stainless steel for efficiency
- Improved sidewall cleaning
- Great for sanitary applications
- Ideal for removing hard grease and scale

WARHEAD NOZZLES



- 1/4" ideal for 2" 4" lines
- 3/8" ideal for 4" 8" lines

ORDER #	PRESSURE	NOZZLE SIZE	FRONT JETS	REAR JETS	INLET
649120216065	7250 PSI	065	1	6	1/4" F
649120216080	7250 PSI	080	1	6	1/4" F
649120216100	7250 PSI	100	1	6	1/4" F
649120216120	7250 PSI	120	1	6	1/4" F
649120216150	7250 PSI	150	1	6	1/4" F
649120216200	7250 PSI	200	1	6	1/4" F
649120316040	7250 PSI	040	1	6	3/8" F
649120316065	7250 PSI	065	1	6	3/8" F
649120316080	7250 PSI	080	1	6	3/8" F
649120316100	7250 PSI	100	1	6	3/8" F
649120316120	7250 PSI	120	1	6	3/8" F
649120316150	7250 PSI	150	1	6	3/8" F
649120316200	7250 PSI	200	1	6	3/8" F

- Made of wear resistant hardened stainless steel
- All ports are hardened stainless steel for efficiency
- Great for sanitary applications
- Ideal for removing hard grease and scale

WARHEAD NOZZLES

ORDER #	PRESSURE	NOZZLE SIZE	FRONT JETS	REAR JETS	INLET
649120416080	7250 PSI	080	1	6	1/2" F
649120416100	7250 PSI	100	1	6	1/2" F
649120416120	7250 PSI	120	1	6	1/2" F
649120416150	7250 PSI	150	1	6	1/2" F
649120416200	7250 PSI	200	1	6	1/2" F
649120416250	7250 PSI	250	1	6	1/2" F
649120618100	7250 PSI	100	1	8	1" F

- Made of wear resistant hardened stainless steel
- All ports are hardened stainless steel for efficiency
- Great for sanitary applications
- Ideal for removing hard grease and scale



- 1/2" ideal for 6" 12" lines
- 1" ideal for 20" 28" lines

VIBRATING ROTATING NOZZLE

ORDER #	PRESSURE	O.D.	REAR JETS	SIDE JETS	INLET
200049671xxx	3625 PSI	1.18"	4	3	1/4" F
200049676xxx	3625 PSI	1.18"	4	3	3/8" F
200049681xxx	3625 PSI	1.50"	5	3	1/2" F
200049686xxx	3625 PSI	1.50"	6	3	3/4" F

Stainless steel and brass construction



ST-49 ROTATING SEWER NOZZLE

ORDER #	PRESSURE	O.D.	FLOW RATE	NOZZLE SIZE	REAR JETS		INLET
200049950	7252 PSI	.47"	6.6 GPM	050	2	2	1/8" FBSP
200049970	7252 PSI	.47"	9.2 GPM	070	2	2	1/8" FBSP
200049951	7252 PSI	.47"	6.6 GPM	050	2	2	1/8" FPT
200049971	7252 PSI	.47"	9.2 GPM	070	2	2	1/8" FPT
-							,



- Hardened stainless steel
- Excellent interior cleaning nozzle
- Slower rotor speed for higher cleaning performance
- Ideal for cleaning heat exchange tubes



ST-49 ROTATING SEWER NOZZLE

ORDER #	PRESSURE	O.D.	NOZZLE SIZE	FRONT JETS	REAR JETS	SIDE JETS	INLET
200049825	4000 PSI	.74"	045	None	3	None	1/8" F
200049830	4000 PSI	.74"	050	None	3	None	1/8" F
200049650	4000 PSI	.74"	055	None	3	None	1/8" F
200049840	4000 PSI	.74"	060	None	3	None	1/8" F
200049845	4000 PSI	.74"	070	None	3	None	1/8" F
200049850	4000 PSI	.74"	080	None	3	None	1/8" F
200049794	4000 PSI	.74"	040	None	3	None	1/4" F
200049795	4000 PSI	.74"	045	None	3	None	1/4" F
200049800	4000 PSI	.74"	050	None	3	None	1/4" F
200049600	4000 PSI	.74"	055	None	3	None	1/4" F
200049810	4000 PSI	.74"	060	None	3	None	1/4" F
200049815	4000 PSI	.74"	070	None	3	None	1/4" F
200049610	4000 PSI	.74"	080	None	3	None	1/4" F
200049700	4000 PSI	.74"	055	None	None	2	1/4" F
200065161	4000 PSI	.74"	090	None	3	2	1/4" F
200065162	4000 PSI	.74"	120	3	3	2	1/4" F
200049860	4000 PSI	.94"	040	None	3	None	3/8" F
200049870	4000 PSI	.94"	045	None	3	None	3/8" F
200049880	4000 PSI	.94"	050	None	3	None	3/8" F
200049890	4000 PSI	.94"	060	None	3	None	3/8" F
200049885	4001 PSI	.94"	065	None	3	None	3/8" F
200049891	4000 PSI	.94"	080	None	3	None	3/8" F
200049892	4000 PSI	.94"	100	None	3	None	3/8" F
200049893	4000 PSI	.94"	120	None	3	None	3/8" F
200049894	4000 PSI	.94"	150	None	3	None	3/8" F
200049895	4000 PSI	.94"	200	None	4	None	3/8" F
200049896	4000 PSI	.94"	100	1	3	None	3/8" F
200049897	4000 PSI	.94"	120	1	3	None	3/8" F
200049898	4000 PSI	.94"	150	1	3	None	3/8" F
200049899	4000 PSI	.94"	180	1	3	None	3/8" F

- Brass and stainless construction
- Ideal for cleaning or flushing pipes
- Size stamped on nozzle
- 1/8" ideal for 1"-3" lines
- 1/4" ideal for 2"-4" lines
- 3/8" ideal for 4"-8" lines

NON-ROTATING "MILLING" SEWER NOZZLE

NOTTLE EDONT DEAD

ORDER #	PRESSURE	O.D.	NOZZLE SIZE	FRONT JETS	REAR JETS	INLET
'						
649010244080	5076 PSI	.95"	080	3 or 4	4	1/4" F
649010244081	5076 PSI	.95"	080	3	4	1/4" F
649010244085	5076 PSI	.95"	085	4	4	1/4" F
649010244100	5076 PSI	.95"	100	3 or 4	4	1/4" F
649010244101	5076 PSI	.95"	100	3	4	1/4" F
649010244120	5076 PSI	.95"	120	3 or 4	4	1/4" F
649010244150	5076 PSI	.95"	150	4	4	1/4" F
649010244200	5076 PSI	.95"	200	4	4	1/4" F
649010336055	5076 PSI	1.11"	055	3	6	3/8" F
649010346070	5076 PSI	1.11"	070	3 or 4	6	3/8" F
649010346071	5076 PSI	1.11"	070	3	6	3/8" F
649010346080	5076 PSI	1.11"	080	3 or 4	6	3/8" F
649010346081	5076 PSI	1.11"	080	3	6	3/8" F
649010346085	5076 PSI	1.11"	085	3	6	3/8" F
649010346090	5076 PSI	1.11"	090	4	6	3/8" F
649010346100	5076 PSI	1.11"	100	3 or 4	6	3/8" F
649010346101	5076 PSI	1.11"	100	3	6	3/8" F
649010346120	5076 PSI	1.11"	120	3 or 4	6	3/8" F
649010346150	5076 PSI	1.11"	150	4	6	3/8" F
649010346200	5076 PSI	1.11"	200	3 or 4	6	3/8" F
649010346250	5076 PSI	1.11"	250	4	6	3/8" F
649010346270	5076 PSI	1.11"	270	4	6	3/8" F
649010446075	5076 PSI	1.23"	075	4	6	1/2" F
649010446080	5076 PSI	1.23"	080	4	6	1/2" F
649010446100	5076 PSI	1.23"	100	3 or 4	6	1/2" F
649010446120	5076 PSI	1.23"	120	3 or 4	6	1/2" F
649010446150	5076 PSI	1.23"	150	4	6	1/2" F
649010446180	5076 PSI	1.23"	180	4	6	1/2" F
649010446200	5076 PSI	1.23"	200	4	6	1/2" F
649010446201	5076 PSI	1.23"	200	3	6	1/2" F
649010446250	5076 PSI	1.23"	250	4	6	1/2" F
649010446310	5076 PSI	1.23"	310	4	6	1/2" F
649010446311	5076 PSI	1.23"	310	3	6	1/2" F
649010446495	5076 PSI	1.23"	495	4	6	1/2" F





3/8" ideal for 4" - 8" lines



1/2" ideal for 6" - 12" lines

- Sharp cutting edges and forward tearing jets tear through almost any clog
- Ports are hardened stainless steel insert type with precision port
- Works well for lines with roots
- Hardened stainless steel body

NON-ROTATING "MILLING" SEWER NOZZLE continued



3/4" ideal for 12" - 20" lines

ORDER #	PRESSURE	O.D.	NOZZLE SIZE		REAR JETS	INLET
652300040400	5076 PSI	1.50"	400	3	6	3/4" F
652300040401	5076 PSI	1.50"	400	4	6	3/4" F
652300040450	5076 PSI	1.50"	450	4	6	3/4" F
652300040580	5076 PSI	1.50"	580	4	6	3/4" F
652300040680	5076 PSI	1.50"	680	4	6	3/4" F
652300050750	5076 PSI	1.96"	750	3 or 4	9	1" F

- Sharp cutting edges and forward tearing jets tear through almost any clog
- Ports are hardened stainless steel insert type with precision port
- Works well for lines with roots
- Hardened stainless steel body



1" ideal for 20" - 28" lines

SEWER JETTING TURBO NOZZLE

ORDER #	PRESSURE	TEMP.	ORIFICE	FRONT JETS	REAR JETS	INLET	WEIGHT
200358651	5070 PSI	212° F	5.0	1	5	1/4" F	.61 lb
200358661	5070 PSI	212° F	6.0	1	6	1/4" F	.61 lb
200358681	5070 PSI	212° F	8.0	1	8	1/4" F	.61 lb



#200358681

- Precision drilled rear drive jets
- All stainless steel construction
- Great nozzle for cutting, cleaning and removal



DUAL TURBO NOZZLE DRIVER

ORDER # | PRESSURE | O.D. | OUTLET | INLET 200049410 5076 PSI 3.46" 2 x 1/4" M 3/8" F

- Use with Suttner turbo nozzles
- Brass body with stainless steel male 1/4" connections
- Excellent choice for flushing silt and debris from sewer main lines



shown here with turbo nozzles (not included)

DUAL MEG NOZZLE DRIVER

ORDER # | PRESSURE | O.D. | OUTLET | INLET 010000399 6000 PSI 2.83" 2 x 1/4" FPT 1/2" F

- Use with (2) rear facing fan jet meg nozzles
- Brass body
- Great choice for flushing sewer mainlines



SINGLE TURBO NOZZLE DRIVER

ORDER # | PRESSURE | O.D. | OUTLET | INLET 200049400 | 5800 PSI | 2.0625" | 1/4" M | 1/4" F

- Use with Suttner turbo nozzles
- Hardened stainless steel
- Fine choice for cutting and flushing roots

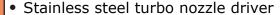




Shown here with Turbo nozzle (not included)

TURBO NOZZLE DRIVERS

						5-661414-115-55
			NOZZLE	REAR		RECOMMENDED
		I				
649081206065	5076 PSI	1.13"	065	6	1/4" F	ST-357 or ST-456
649081206080	5076 PSI	1.13"	080	4	1/4" F	ST-357 or ST-456
649081306065	5076 PSI	1.19"	065	6	3/8" F	ST-357 or ST-456
649081306080	5076 PSI	1.19"	080	4	3/8" F	ST-357 or ST-456
649081306090	5076 PSI	1.19"	090	6	3/8" F	ST-357 or ST-456
649081406010	5076 PSI	1.19"	100	6	3/8" F	ST-357 or ST-456
649081306120	5076 PSI	1.19"	120	6	3/8" F	ST-357 or ST-456
649082306480	6000 PSI	1.19"	480	6	3/8" F	ST-457
649082406065	7252 PSI	1.44"	065	6	1/2" F	ST-457 or ST-559
649082406100	7252 PSI	1.44"	100	6	1/2" F	ST-457 or ST-559
649082406115	6000 PSI	1.44"	115	6	1/2" F	ST-457
649082406120	7252 PSI	1.44"	120	6	1/2" F	ST-457 or ST-559
649082406150	7252 PSI	1.44"	150	6	1/2" F	ST-457 or ST-559
C4000240C170	COOO DCI	1 44"	170	(1 / 2 !!	ST-457 or ST-456
649082406170	6000 PSI	1.44"	170	6	1/2" F	or ST-457
649082406180	6000 PSI	1.44"	180	4	1/2" F	ST-456 or ST-457
649082406200	6000 PSI	1.44"	200	6	1/2" F	ST-457
649082406250	6000 PSI	1.44"	250	6	1/2" F	ST-456 or ST-457
649082406300	6000 PSI	1.44"	300	6	1/2" F	ST-457



- Ideal for thrusting turbo nozzles into sewer lines for root cutting and forward sidewall blasting
- Each part number includes the body and inserts, not the turbo nozzle
 - *Disclaimer: Turbo Nozzle Drivers are NOT sold separately. Must use with Suttner turbo nozzle



included





3/8" and 1/2"



Shown here with turbo nozzle



FOOT ACTUATED VALVE (3000 psi)

Foot controlled valves allow both hands to be free to control the sewer hose pulling hose back and forth to flush pipes.

ORDER #	PRESSURE	TEMP.	INLET	OUTLET	FLOW RATE	WEIGHT
999000012	3000 PSI	320° F	3/8" FPT	1/4" FPT	8 GPM	7 lb

Complete Valve Repair Kit: #200851484

- Inlet and outlet are positioned to help keep hose out of the way
- Heavy gauge steel construction for durability and stability
- Pedal and valve are in protective housing



Valve housing

FOOT ACTUATED VALVE (5000 psi)

Foot controlled valves allow both hands to be free to control the sewer hose pulling hose back and forth to flush pipes.



ORDER #	PRESSURE	TEMP.	INLET	OUTLET	FLOW RATE	WEIGHT
999002305	5000 PSI	300° F	3/8" FPT	1/4" FPT	12 GPM	15 lb
999002700	5000 PSI	300° F	3/8" FPT	1/4" FPT	12 GPM	15 lb

Repair Kits: #202300490

#202700490

- Heavy gauge steel contruction for durability and stability
- Uses the ST-2305 or ST-2700 spray guns as a control valve
- Pedal and valve are in protective housing
- Inlet and outlet are positioned to help keep hose out of the way



ST-550 FOOT ACTUATED VALVE (7300 psi)

Foot controlled valves allow both hands to be free to control the sewer hose pulling hose back and forth to flush pipes.

ı	ORDER #	PRESSURE	TEMP.	INLET	OUTLET	FLOW RATE	WEIGHT
	200550500	7300 PSI	300° F	1/4" FPT	1/4" FPT	10.5 GPM	9 lb

Repair Kit: #203600490

- Inlet and outlet are positioned to help keep hose out of the way
- Stainless steel construction
- Pedal and valve are in protective housing





Suttner America provides a variety of connections from Quick Connect Socket & Plugs, for when frequent exchange components easy just by hand tightening. All made from high quality materials.

ECONOMY Q.C. BRASS SOCKETS (quick change)

ORDER #	PRESSURE	DESCRIPTION	O-RING	BAG QTY	WEIGHT
200045701	5500 PSI	1/4" MPT Socket	Buna	10	.16 lb
200045711	5500 PSI	1/4" FPT Socket	Buna	10	.18 lb
200045721	4200 PSI	3/8" MPT Socket	Buna	10	.24 lb
200045731	4200 PSI	3/8" FPT Socket	Buna	10	.26 lb
200045751	3600 PSI	1/2" FPT Socket	Buna	10	.34 lb
200045751M	3600 PSI	1/2" MPT Socket	Buna	10	.40 lb



- Interchanges easily with Suttner products and other major brands
- Knurling on socket sleeve helps to grip ball lock
- Pedal and valve are in protective housing

Comparable rated components must be used together



ECONOMY Q.C. PLUGS (brass)

ORDER #	PRESSURE	DESCRIPTION	BAG QTY	WEIGHT
1000BR141	5200 PSI	1/4" M Plug	10	.06 lb
1000BR151	5200 PSI	1/4" F Plug	10	.07 lb
1000BR161	2800 PSI	3/8" M Plug	10	.08 lb
1000BR171	2800 PSI	3/8" F Plug	10	.10 lb

Comparable rated components must be used together



ECONOMY Q.C. PLUGS (plated steel)

	ORDER #	PRESSURE	DESCRIPTION	BAG QTY	WEIGHT
	100000141	5500 PSI	1/4" MPT Plug	25	.06 lb
	100000151	5500 PSI	1/4" FPT Plug	25	.06 lb
	100000161	4200 PSI	3/8" MPT Plug	25	.08 lb
	100000171	4200 PSI	3/8" FPT Plug	25	.12 lb
4	100000181	3600 PSI	1/2" M Plug	25	.14 lb
	100000191	3600 PSI	1/2" F Plug	25	.18 lb

Comparable rated components must be used together

ECONOMY Q.C. STAINLESS STEEL SOCKETS



ORDER #	PRESSURE	DESCRIPTION	O-RING	BAG QTY	WEIGHT
20SS45701		1/4" M Socket	Buna	10	.22 lb
20SS45711	7500 PSI	1/4" F Socket	Buna	10	.16 lb
20SS45721	6300 PSI	3/8" M Socket	Buna	10	.22 lb
20SS45731	6300 PSI	3/8" F Socket	Buna	10	.24 lb
20SS45746	3600 PSI	1/2" MPT Socket	Buna	10	.32 lb
20SS45751	3600 PSI	1/2" FPT Socket	Buna	10	.35 lb

Comparable rated components must be used together

ECONOMY O.C. STAINLESS STEEL PLUGS

ORDER #	PRESSURE	DESCRIPTION	BAG QTY	WEIGHT
1000SS14	1 7500 PSI	1/4" M Plug	25	.06 lb
1000SS15	1 7500 PSI	1/4" F Plug	25	.06 lb
1000SS16	1 6300 PSI	3/8" M Plug	25	.08 lb
1000SS17	1 6300 PSI	3/8" F Plug	25	.12 lb
1000SS18	1 3600 PSI	1/2" M Plug	25	.16 lb
1000SS19	1 3600 PSI	1/2" F Plug	25	.18 lb





Q.C. BRASS SOCKETS (quick change)
Couplers are used anywhere high pressure connections are frequently connected and disconnected. Ideal for quick change of quick nozzles and spray guns.

			1		_	
ORDER #	EATON #	PRESSURE	DESCRIPTION	O-RING	BOX QTY	WEIGHT
200045700	2S-15	5500 PSI	1/4" MPT Socket	Buna	200	.16 lb
200045710	2S-16	5500 PSI	1/4" FPT Socket	Buna	200	.16 lb
200045720	2S-20	4200 PSI	3/8" MPT Socket	Buna	125	.24 lb
200045730	2S-21	4200 PSI	3/8" FPT Socket	Buna	125	.26 lb
200045750M	4-S25	3600 PSI	1/2" MPT Socket	Buna	75	.34 lb
200045750	4S-26	3600 PSI	1/2" FPT Socket	Buna	75	.40 lb
200045760	6S-31	2100 PSI	3/4" FPT Socket	Buna	_	.64 lb





- Knurling on socket sleeve helps to grip ball lock
- Eaton guick couplers are the original, invented in 1915 and are still the number one name for quality couplers
- Interchanges easily with Suttner products and other major brands

Comparable rated components must be used together

Q.C. PLUGS (brass)

ORDER #	EATON #	PRESSURE	DESCRIPTION	BOX QTY	WEIGHT	
1000BR140	B2T-15	5200 PSI	1/4" MPT Plug	25	.06 lb	
1000BR150	B2T-16	5200 PSI	1/4" FPT Plug	25	.07 lb	
1000BR160	B3T-20	2800 PSI	3/8" MPT Plug	25	.08 lb	
1000BR170	B3T-21	2800 PSI	3/8" FPT Plug	25	.10 lb	
1000BR200	B6T-30	1700 PSI	3/4" MPT Plug	25	.25 lb	
1000BR210	B6T-31	1700 PSI	3/4" MPT Plug	25	.24 lb	



Comparable rated components must be used together

Q.C. PLUGS (plated steel)

ORDER #	EATON #	PRESSURE	DESCRIPTION	BAG QTY	WEIGHT
100000140	2T-15	5500 PSI	1/4" MPT Plug	25	.06 lb
100000150	2T-16	5500 PSI	1/4" FPT Plug	25	.06 lb
100000160	3T-20	4200 PSI	3/8" MPT Plug	25	.08 lb
100000170	3T-21	4200 PSI	3/8" FPT Plug	25	.12 lb
100000180	4T-25	3600 PSI	1/2" MPT Plug	25	.14 lb
100000190	4T-26	3600 PSI	1/2" FPT Plug	25	.18 lb

Comparable rated components must be used together

Q.C. STAINLESS STEEL SOCKETS (303 stainless steel)

FACI

Couplers are used anywhere high pressure connections are frequently connected and disconnected. Ideal for quick change of quick nozzles and spray guns.



ORDER #	EATON #	PRESSURE	DESCRIPTION	O-RING	BAG QTY	WEIGHT
20SS45700	LL2-S15	7500 PSI	1/4" MPT Socket	Buna	200	.22 lb
20SS45710	LL2-S16	7500 PSI	1/4" FPT Socket	Buna	200	.16 lb
20SS45720	LL3-S20	6300 PSI	3/8" MPT Socket	Buna	125	.22 lb
20SS45730	LL3-S21	6300 PSI	3/8" FPT Socket	Buna	125	.24 lb
20SS45745	LL4-S26	3600 PSI	1/2" MPT Socket	Buna	75	.32 lb
20SS45750	LL4-S25	3600 PSI	1/2" FPT Socket	Buna	75	.35 lb

- Knurling on socket sleeve helps to grip ball lock
- Eaton quick couplers are the original, invented in 1915 and are still the number one name for quality couplers
- Interchanges easily with Suttner products and other major brands Comparable rated components must be used together



Q.C. PLUGS (303 stainless steel)

ORDER #	EATON #	PRESSURE	DESCRIPTION	BAG QTY	WEIGHT
1000SS140	LL2-T15	7500 PSI	1/4" MPT Plug	25	.06 lb
1000SS150	LL2-T16	7500 PSI	1/4" FPT Plug	25	.06 lb
1000SS160	LL3-T20	6300 PSI	3/8" MPT Plug	25	.08 lb
1000SS170	LL4-T20	6300 PSI	3/8" FPT Plug	25	.12 lb
1000SS180	LL4-T25	3600 PSI	1/2" MPT Plug	25	.16 lb
1000SS190	LL4-T26	3600 PSI	1/2" FPT Plug	25	.18 lb

Comparable rated components must be used together



Q.C. PLUGS (416 stainless steel)

ORDER #	EATON #	PRESSURE	DESCRIPTION	BAG QTY	WEIGHT
100SSS160	HL3T-20	6300 PSI	3/8" MPT Plug	25	.08 lb
100SSS170	HL3T-21	6300 PSI	3/8" FPT Plug	25	.10 lb

Comparable rated components must be used together

SOCKET REPLACEMENT O-RINGS

For Standard Equipment	AO	DO
Ideal for Broad Chemical Range	во	ΕO
Best with Steam & High Temperatures	CO	F O

G 🔘

	ORDER #	DESCRIPTION	TEMP.	BAG QTY
Α	900000210	1/4" Buna O-ring	250° F	100
В	900000200	1/4" EPDM O-ring	300° F	100
C	900000202	1/4" Silicon O-ring	400° F	100
D	900000211	3/8" Buna O-ring	250° F	100
E	900000201	3/8" EPDM O-ring	300° F	100
F	900000203	3/8" Silicon O-ring	400° F	100
G	900000212	1/2" Buna O-ring	250° F	100

TWO-WAY CHECK VALVE SOCKETS

(quick change)

	• •					
	ORDER #	EATON #	PRESSURE	DESCRIPTION	MATERIAL	WEIGHT
	20TWBR710	B2H16-192	2700 PSI	1/4" FPT Socket	Brass	.30 lb
	20TWBR730	B3H-21	2200 PSI	3/8" FPT Socket	Brass	.44 lb
	20TWSS710	LL2H16-192	3700 PSI	1/4" FPT Socket	303 Stainless	.28 lb
1	20TWSS730	LL3-H21	3700 PSI	3/8" FPT Socket	303 Stainless	.42 lb

• O-ring: EPDM



stainless steel

TWO-WAY CHECK VALVE PLUGS (quick change)

ORDER #	EATON #	PRESSURE	DESCRIPTION	MATERIAL	WEIGHT
10TWBR150	B2K16-192	2700 PSI	1/4" FPT Plug	Brass	.30 lb
10TWBR170	B3K-21	2200 PSI	3/8" FPT Plug	Brass	.44 lb
10TWSS150	LL2H16-192	3700 PSI	1/4" FPT Plug	303 Stainless	.42 lb
10TWSS170	LL3-K21	3700 PSI	3/8" FPT Plug	303 Stainless	.44 lb



ST-301 SWIVEL COUPLINGS (long life)

Professional spray gun swivel. Redesigned with the addition of a side bearing that increases swivel life by as much as TEN TIMES

ORDER #	PRESSURE	TEMP.	FLOW RATE	INLET	OUTLET	BAG QTY.	WEIGHT
200301006	5070 PSI	300° F	12 GPM	3/8" FPT	1/4" FPT	100	.20 lb
200301025	5070 PSI	300° F	12 GPM	3/8" MPT	3/8" FPT	100	.29 lb
200301030	5070 PSI	300° F	12 GPM	3/8" FPT	3/8" FPT	100	.27 lb



- Nickel plated, stainless steel internal
- Double PTFE slide rings for easy movement
- High performance plastic axial and radial slide bearing
- Bearning material: PTFE/Bronze
- RPM: 30



PTFE bronze bearing



ST-310 SWIVEL COUPLINGS (stainless steel)

Perfect for hose connection to trigger guns, booms, etc. Prevents hose from tangling or twisting.



ORDER #	PRESSURE	TEMP.	FLOW RATE	INLET	OUTLET	BAG QTY.	WEIGHT
200310050	5000 PSI	300° F	12 GPM	3/8" MPT	3/8" FPT	100	.20 lb

- Extends the life of your hose
- Double PTFE slide rings for easy movement
- Axial and radial slide bearing
- Bearning material: PTFE
- RPM: 30

ST-311 SWIVEL COUPLING (stainless steel)

Perfect for hose connection to trigger guns, booms, etc. Prevents hose from tangling or twisting.



ORDER #	PRESSURE	ТЕМР.	FLOW RATE	INLET	OUTLET	BAG QTY.	WEIGHT
200311050	5000 PSI	300° F	12 GPM	3/8" FPT	1/4" FPT	100	.20 lb

- Extends the life of your hose
- Double PTFE slide rings for easy movement
- Axial and radial slide bearing
- Bearning material: PTFE
- RPM: 30

NEWA

ST-320 ELBOW SWIVELS

ORDER #	PRESSURE	ТЕМР.	FLOW RATE	SIZE	BAG QTY.	WEIGHT
200320510	5800 PSI	212° F	12 GPM	3/8" FPT x 3/8" MPT	10	.40 lb
200320555	5800 PSI	212° F	12 GPM	1/4" FPT x 1/4" MPT	10	.40 lb

- Stainless steel
- RPM: 30

ST-321 90° ELBOW SWIVELS (brass & stainless steel)

For car wash booms and hose reels.

ORDER #	PRESSURE	TEMP.	FLOW RATE	SIZE	BOX QTY.	WEIGHT
200321510	5000 PSI	212° F	10 GPM	3/8" FPT x 1/2" FPT	10	.40 lb

• RPM: 30



ST-322 ELBOW SWIVELS (high flow)

High Flow stainless steel elbow swivel for use in hose reels or rotating booms.

ORDER #	PRESSURE	ТЕМР.	FLOW RATE	SIZE	BOX QTY.	WEIGHT
200322550	5800 PSI	212° F	26 GPM	3/8" MPT x 3/8" FPT	10	.90 lb
200322555	4500 PSI	212° F	26 GPM	3/8" MPT x 1/2" FPT	10	.92 lb
200322560	4500 PSI	212° F	26 GPM	1/2" MPT x 1/2" FPT	10	.94 lb



- High end sealing package
- Stainless steel
- RPM: 30

ST-340 SWIVELS (high flow)

1/2" live swivel is perfect for connecting to trigger, booms, etc.

ORDER #	PRESSURE	TEMP.	FLOW RATE	INLET	OUTLET	BOX QTY.	WEIGHT
200340515	3200 PSI	212° F	42 GPM	1/2" MPT	1/2" FPT	30	.25 lb
200340025	3200 PSI	212° F	42 GPM	1/2" MPT	1/2" FPT	30	.25 lb
	·						



• Double PTFE slide rings for easy movement

• Bearing material: PTFE

• RPM: 30





#200340515

EASYWASH SWIVELS

Swivels applicable to high pressure spray guns and hose connections, ceiling booms as well as self-serve car wash.

	· -				
ORDER #	PRESSURE	ТЕМР.	SIZE	BOX QTY.	WEIGHT
562391600	4000 PSI	300° F	1/4" MPT x 1/4" FPT	25	.30 lb
562391605	4000 PSI	300° F	1/4" MPT x 3/8" FPT	25	.30 lb
562391610	4000 PSI	300° F	3/8" MPT x 1/4" FPT	25	.30 lb
562391615	4000 PSI	300° F	3/8" MPT x 3/8" FPT	25	.35 lb
562391620	4000 PSI	300° F	1/4" FPT x 1/4" FPT	25	.40 lb
562391625	4000 PSI	300° F	3/8" FPT x 3/8" FPT	25	.40 lb
562391630	4000 PSI	300° F	1/4" FPT x M18 MPT	25	.40 lb

- Maintenance free
- Nickel plated, stainless steel internal



ST-40 SCREW COUPLINGS (brass/plated steel) Used anywhere high pressure connections are frequently

connected and disconnected. Exchanging different lance, hose and spray gun versions are simple and easy just by hand tightening.

nana cigneening.								
	ORDER #	PRESSURE	ТЕМР.	YORK /I.D.	INLET	OUTLET	WEIGHT	
Α	200040800	5800 PSI	300° F	M14	1/4" FPT	M22	.24 lb	
В	200040810	5800 PSI	300° F	M14	1/4" MPT	M22	.22 lb	
O	200040820	5800 PSI	300° F	M14	3/8" FPT	M22	.22 lb	
D	200040830	5800 PSI	300° F	M14	3/8" MPT	M22	.20 lb	
Ε	200040840	5800 PSI	300° F	M14	1/2" FPT	M22	.24 lb	
F	200040850	5800 PSI	300° F	M14	1/2" MPT	M22	.22 lb	
G	200040310	5800 PSI	300° F	M15	3/8" FPT	M22	.22 lb	
Н	050000120) Replaceme	nt O-rii	ng				

- These couplers allow connection of male or female M22 (European-style) fittings 1/4", 3/8 and 1/2" pipe threads as shown
- Available in M14 and M15 york
- O-ring: Viton

Comparable rated components must be used together







*Bag Qty 200

ST-40 SCREW COUPLINGS (stainless steel)

7250 PSI screw couplings, ideal for connections that have to be changed. Multiple versions to meet all of the connections applications.

		ORDER #	PRESSURE	ТЕМР.	YORK /I.D.	INLET	OUTLET	WEIGHT
ĺ	Α	200040900	7250 PSI	300° F	M14	1/4" FPT	M22	.24 lb
I	В	200040910	7250 PSI	300° F	M14	1/4" MPT	M22	.22 lb
I	C	200040930	7250 PSI	300° F	M14	3/8" MPT	M22	.22 lb
I	D	200040940	7250 PSI	300° F	M14	3/8" FPT	M22	.20 lb

O-ring: #050000120

- Allow connection of male and female M22 fitting and 1/4" and 3/8" pipe thread applications
- Stainless steel construction for chemical and food applications

Comparable rated components must be used together

ST-41 SCREW NIPPLES (brass)

5800 PSI screw nipples, ideal for connections that have to be changed. Multiple versions to meet all of the connections applications.

	ORDER #	PRESSURE	ТЕМР.	YORK /I.D.	INLET	OUTLET	WEIGHT
A	010000561	5800 PSI	300° F	M14	1/4" FPT	M22	.12 lb
В	080056525	5800 PSI	300° F	M14	1/4" FPT	M22	.14 lb
C	010000562	5800 PSI	300° F	M14	1/4" MPT	M22	.10 lb
D	010000563	5800 PSI	300° F	M14	3/8" FPT	M22	.10 lb
Ε	010000564	5800 PSI	300° F	M14	3/8" MPT	M22	.10 lb
F	010000565	5800 PSI	300° F	M14	1/2" FPT	M22	.12 lb
G	010000566	5800 PSI	300° F	M14	1/2" MPT	M22	.12 lb
Н	010000567	5800 PSI	300° F	1	1/4" QC Plug	M22	.10 lb
Ι	010002110	5800 PSI	300° F	M15	1/4" FPT	M22	.10 lb
J	010002120	5800 PSI	300° F	M15	3/8" FPT	M22	.10 lb



Qty 10

ST-41 SCREW NIPPLES (stainless steel)

7250 PSI screw nipples, ideal for connections that have to be changed. Multiple versions to meet all of the connections applications.

	ORDER #	PRESSURE	ТЕМР.	YOKE /I.D.	INLET	OUTLET	WEIGHT
Α	040002300	7250 PSI	300° F	M14	1/4" FPT	M22	.12 lb
В	040002210	7250 PSI	300° F	M14	1/4" MPT	M22	.14 lb
C	040002200	7250 PSI	300° F	M14	3/8" FPT	M22	.10 lb
D	040002190	7250 PSI	300° F	M14	3/8" MPT	M22	.10 lb

- - *Bag Qty 10

- Allow connection of male and female 1/4" and 3/8" pipe thread applications
- Stainless steel construction for chemical and food applications

Comparable rated components must be used together

ST-44 SWIVEL SCREW COUPLINGS

(ball bearing)

Exchanging different lance, hose and spray gun versions are simple and easy just by hand tightening.

ORDER #	PRESSURE	TEMP.	YOKE /I.D.	INLET	OUTLET	BAG QTY	WEIGHT
200044500							
200044520	5800 PSI	300° F	M14	3/8" FPT	M22	100	.40 lb



#200044500

- Combination of screw coupling and swivel
- Live ball bearing swivel
- Axial ball and radial slide bearing

Comparable rated components must be used together

[•] Allow connection of male and female 1/4", 3/8" & 1/2" pipe thread applications Comparable rated components must be used together

10,150 PSI



ST-740 SCREW COUPLINGS

(stainless steel)

Ideal for connections that have to be changed. Multiple versions to meet all of the connections applications.

ORDER #	PRESSURE	TEMP.	YOKE/I.D.	SIZE	WEIGHT
200740501	10,150 PSI	300° F	M15	3/8" MBSP x M24	.35 lb
200740502	10,150 PSI	300° F	M15	3/8" FBSP x M24	.35 lb
200740503	10,150 PSI	300° F	M15	1/2" MBSP x M24	.35 lb
200740504	10,150 PSI	300° F	M15	1/4" MBSP x M24	.35 lb

O-ring: #050000408 **Support ring**: #050000407

- Allows connection of male and female M24 fittings and 1/4", 3/8" and 1/2" pipe thread applications
- Stainless steel construction for chemical and food applications
- O-ring: HNBR

10,150 PSI

ST-741 SCREW NIPPLES (stainless steel)

Ideal for connections that have to be changed. Multiple versions to meet all of the connections applications.



ORDER #	PRESSURE	TEMP.	YOKE/I.D.	SIZE	WEIGHT
200741501	10,150 PSI	300° F	M15	3/8" MBSP x M24	.16 lb
200741502	10,150 PSI	300° F	M15	3/8" FBSP x M24	.16 lb
200741503	10,150 PSI	300° F	M15	1/2" MBSP x M24	.16 lb
200741504	10,150 PSI	300° F	M15	1/4" FBSP x M24	.16 lb

O-ring: #050001000

- Allows connection of male and female M24 fittings and 1/4", 3/8" and 1/2" pipe thread applications
- Stainless steel construction for chemical and food applications
- O-ring: EPDM

BREAK AWAY FITTINGS (brass)



An inexpensive protector for your spray gun and lance. All brass fitting is specifically designed to break before damage can occur to your spray gun or lance.

ORDER #	PRESSURE	THREAD SIZE	BAG QTY	WEIGHT
900000077	5800 PSI	1/4" MPT x 1/4" FPT	10	.10 lb
900000078	5800 PSI	3/8" MPT x 3/8" FPT	10	.10 lb

- Attaches to lance or gun while protecting both
- 3 to 1 safety factor
- All brass design

ADAPTER BUSHINGS

ORDER #	PRESSURE	TEMP.	THREAD	MATERIAL	WEIGHT
010000570	5800 PSI	300° F	1/8" QC Plug x 1/8" MPT	Plated Steel	.08 lb
010000571	5800 PSI	300° F	1/4" MPT x 1/4" MPT	Brass	.08 lb
010000573	5800 PSI	300° F	1/8" QC Plug x 1/4" MPT	Brass	.08 lb
010000574	5800 PSI	300° F	1/4" FPT x 3/8" MPT	Brass	.08 lb
57559	5000 PSI	300° F	3/8" F x 1/2" M	Stainless	.08 lb
57549	5000 PSI	300° F	1/2" M x 3/8" F	Stainless	.08 lb
57060	5000 PSI	300° F	1/2" M x 1/4" M	Brass	.08 lb
57040	5000 PSI	300° F	1/4" M x 1/4" M	Brass	.08 lb
57049	4000 PSI	300° F	1/4" M x 1/4" M	Stainless	.08 lb











#010000570

#010000571

#010000573

#010000574

#57559











BAYONET ADAPTER 1/4" F (K)

ORDER #	PRESSURE	TEMP.	DESCRIPTION	WEIGHT
200000440	2320 PSI	140° F	1/4" F Bayonet x 1/4" F Brass	.20 lb

• Easily allows the user to convert accessories on other manufacturers machines or equipment



BAYONET PLUG 1/4" F (K)

ORDER #	PRESSURE	TEMP.	DESCRIPTION	WEIGHT
200000436	2320 PSI	140° F	1/4" M Bayonet x 1/4" F Brass	.10 lb

• Connection for hobby half lances



shown with connection and adapter together



Flow Switches



Water-flow activated switch to control the burner on and off. Although the most popular application is high pressure washing, the flow switch is suitable for other applications including carpet cleaning equipment, steam boiler and other types of pumping systems.

Flow Switches

ST-5 FLOW SWITCH (brass housing, 4380 psi)

Vertical mounting position and free floating brass magnet configuration.

ORDER #	PRESSURE	TEMP.	FLOW RATE	INLET	OUTLET	WEIGHT
200005542	75 PSI min 4380 PSI max	176° F	1.0 GPM min 8.0 GPM max	3/8" FPT	3/8" FPT	.98 lb

Replacement reed switch: #200005435 Replacement float: #200005519

 Mounts further downstream in pumping system than traditional vacuum switches, thereby minimizing potential leak points that can cause vacuum switches to close

Easy brass reed switch replacement



*Box quantity 25

ST-5 FLOW SWITCH (brass housing, 5075 psi)

Mounts in any position with a free floating magnet configuration.

ORDER #	PRESSURE	TEMP.	FLOW RATE	INLET	OUTLET	WEIGHT
200005601	75 PSI min 5075 PSI max	176° F	1.0 GPM min 7.8 GPM max	3/8" FPT	3/8" FPT	.98 lb

Replacement reed switch: #200005435 Replacement float: #200005519

 Mounts further downstream in pumping system than traditional vacuum switches, thereby minimizing potential leak points that can cause vacuum switches to close

Easy brass reed switch replacement





ST-5 FLOW SWITCH (brass housing, high flow) Mounts in any position with a free floating magnet configuration.

ORDER #	PRESSURE	TEMP.	FLOW RATE	INLET	OUTLET	WEIGHT
200005711	75 PSI min 3046 PSI max	176° F	4 GPM min 16 GPM max	1/2" FPT	1/2" FPT	.98 lb
	e		Danlasan			200005425

Replacement reed switch: #200005435 Replacement float: #200005528

- Mounts further downstream in pumping system than traditional vacuum switches, thereby minimizing potential leak points that can cause vacuum switches to close
- Easy brass reed switch replacement



*Box quantity 25

ST-505 FLOW SWITCH (stainless steel, 8700 psi)

Vertical mounting position and free floating brass magnet configuration.

ORDER #	PRESSURE	ТЕМР.	FLOW RATE	INLET	OUTLET	WEIGHT
200505706	75 PSI min 8700 PSI max	180° F	1.0 GPM min 7.8 GPM max	3/8" FPT	3/8" FPT	.90 lb

Replacement reed switch: #200005435 Replacement float: #200005300

- Mounts further downstream in pumping system than traditional vacuum switches, thereby minimizing potential leak points that can cause vacuum switches to close
- Easy brass reed switch replacement
- 3/8" bonded seal #78888389 is recommended to seal inlet and outlet threads



Flow Switches

wire

ST-6 FLOW SWITCH (brass housing, 4500 psi)

Mounts in any position and spring assisted brass magnet configuration.

ORDER #	PRESSURE	TEMP.	FLOW RATE	INLET	OUTLET	WEIGHT
200006703	75 PSI min 5070 PSI max	176° F	1.0 GPM min 8.0 GPM max	3/8" MPT	3/8" MPT	.80 lb

Replacement reed switch: #200005435 Replacement float: #200006490

- Mounts further downstream in pumping system than traditional vacuum switches, thereby minimizing potential leak points that can cause vacuum switches to close
- Easy brass reed switch replacement
- Can be mounted horizontal or vertical

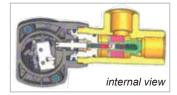
ST-7 FLOW SWITCH (with micro switch)

Mounts in **any position** and spring assisted brass magnet configuration.

	PRESSURE		RATE	SWITCH POINT	INLEI	OUTLET	
200007500	75 PSI min 5000 PSI max	176° F	12 GPM	1.2 GPM	3/8" FPT	3/8" FPT	.80 lb
	7F DCI:			0.3 GPM			

Replacement micro switch: #200007498 #200007500 replacement float: #200007497 #200007510 replacement float: #200007496

- With micro-switch instead of reed switch
- Easy to install
- Resistant against shock and vibration
- IP 65 rated-water and dust proof
- Can be wired normally opened or closed



Pressure Switch



ST-7.1 PRESSURE SWITCH

ORDER #	PRESSURE	ТЕМР.	SWITCH POINT	INLET	COLOR
200007800	4350 PSI	190° F	580 PSI	1/4" MPT	Black
200007801	4350 PSI	190° F	360 PSI	1/4" MPT	Red

- Compact design
- Split piston for water and electrical side
- Easy to install
- IP 65 rated-water and dust proof
- Can be wired normally opened or closed
- Max 10 Amps Rating



Used for adjusting the maximum working pressure and safe guarding the high pressure water pipes. Ideal for steam combination applications. Low pressure limit eliminates need for additional metering devices.

Suttner's Unloader Features:

- Working components constructed of high-grade stainless steel. PTFE and Viton seals for maximum heat and chemical resistance.
- Straight flow-through design minimizes pressure loss through valve
- Adjustable valve allows limit setting on both maximum and minimum pressures
- Internal bypass valve can be easily accessed and repaired without removing unloader from unit

ST-261 UNLOADER VALVE (3625 psi)

ORDER #	PRESSURE	TEMP.	FLOW RATE	INLET	OUTLET	BYPASS	WEIGHT
200261500	500 PSI min 3625 PSI max	176° F	8 GPM	3/8" FPT	3/8" FPT	1/4" FPT	1.34 lb

ST-261C UNLOADER VALVE (1000 psi)

Lower PSI setting. Ideal for carpet cleaners.

ı		3		É				
	ORDER #	PRESSURE	TEMP.	FLOW RATE	INLET	OUTLET	BYPASS	WEIGHT
	200261504	200 PSI min 1000 PSI max	176° F	8 GPM	3/8" FPT	3/8" FPT	1/4" FPT	1.34 lb

Repair Kits: Valve #200261526 Bypass #200261528



ST-261T UNLOADER VALVE

(tamperproof, 3625 psi)

Allows you to preset unloader and glue on cover so it can't be readjusted. **Ideal for rental machines.**

ORDER #	PRESSURE	TEMP.	FLOW RATE	INLET	OUTLET	BYPASS	WEIGHT
200261503	500 PSI min 3625 PSI max	176° F	8 GPM	3/8" FPT	3/8" FPT	1/4" FPT	1.34 lb

· Great for rental machines

Repair Kits: Valve #200261526 Bypass #200261528 Replacement Cap #020000277



ST-261I UNLOADER VALVE

(with chemical injector, 3625 psi)

Built-in exclusive down stream (venturi-type) injector with built in orifice provides more precise siphon rate.

ORDER #	PRESSURE	TEMP. FLOW RATE			INLET	OUTLET		
200261560	500 PSI min 3625 PSI max	176° F	8 (GPM	3/8" FP	T 3/8" FPT		
200261570	500 PSI min 3625 PSI max	176° F	8 (GPM	3/8" FP	T 3/8" FPT		
200261580	500 PSI min 3625 PSI max	176° F	8 (GPM	3/8" FP	T 3/8" FPT		
ORDER #	INJECTOR FLOW RATE	BYPAS	SS	OR.	IFICE	WEIGHT		
200261560	1.50-2.25 GPM	1/4" F	РТ	1.8	3 mm	1.36 lb		
200261570	2.25-3.35 GPM	1/4" FPT		1/4" FPT 2.1		T 2.1 mm		1.36 lb
200261580	3.35-5.00 GPM	1/4" F			4 mm	1.36 lb		

Repair Kits: Valve #200261526

Bypass #200261528 Injector #200060720

Convenient downstream built-in chemical injector

ST-261S UNLOADER VALVE

(with micro-switch, 3625 psi)

ORDER #	PRESSURE	ТЕМР.	FLOW RATE	INLET	OUTLET	BYPASS	WEIGHT
200261550	500 PSI min 3625 PSI max	176° F	8 GPM	3/8" FPT	3/8" FPT	3/8" FPT	3/8" FPT

• Normally open in bypass

Repair Kits: Valve #200261526 Bypass #200261528 Switch Kit #200261527

*Box quantity 25



(with micro-switch & chemical injector, 3625 psi)

ORDER #	PRESSURE	ТЕМР.	FLOW RATE	INLET	OUTLET
200261561	500 PSI min 3625 PSI max	176° F	8 GPM	3/8" FPT	3/8" FPT
200261571	500 PSI min 3625 PSI max	176° F	8 GPM	3/8" FPT	3/8" FPT
200261581	500 PSI min 3625 PSI max	176° F	8 GPM	3/8" FPT	3/8" FPT
	INIECTOR				

					_
ORDER #	INJECTOR FLOW RATE	BYPASS	O	RIFICE	WEIGHT
200261561	1.5-2.25 GPM	1/4" FPT	1	.8 mm	1.34 lb
200261571	2.25-3.35 GPM	1/4" FPT	2	.1 mm	1.34 lb
200261581	3.35-5.00 GPM	1/4" FPT	2	.4 mm	1.34 lb

• Convenient downstream built-in chemical injector

Normally open in bypass



Repair Kits: Valve #200261526 Bypass #200261528 Switch Kit #200261527 Injector #200260720

COMPLETE REPLACEMENT MICRO SWITCH

For ST-261, ST-261I, ST-261S & ST-261SI

ORDER # 200260513

- Can be installed onto the ST-261
- Normally open in bypass

PANEL MOUNT NUT

For ST-261, ST-261I, ST-261S & ST-261SI

ORDER # MATERIAL 010003150 Brass

• Threads onto unloader for mounting to panel



Panel







ST-280 UNLOADER VALVE (4060 psi)

ORDER #	PRESSURE	TEMP.	FLOW RATE	INLET	OUTLET	BYPASS	WEIGHT
200280510	500 PSI min 4060 PSI max	176° F	8 GPM	3/8" FPT	3/8" FPT	1/4" FPT	1.80 lb

Multi gun operational

Repair Kits: #200280646 #200280530

#200280650

*Box quantity 20



ST-280.2 UNLOADER VALVE

(with 2 bypass plugs, 4060 psi)

ORDER #	PRESSURE	TEMP.	FLOW RATE	INLET	OUTLET	BYPASS	WEIGHT
200280511	500 PSI min 4060 PSI max	176° F	8 GPM	3/8" FPT	1/4" FPT	1/4" FPT	1.80 lb

Multi gun operational

Repair Kits: #200280646 #200280530

#200280650

ST-291 UNLOADER VALVE (5070 psi)

ORDER #	PRESSURE	ТЕМР.	FLOW RATE	INLET	OUTLET	BYPASS	WEIGHT
200291500	850 PSI min 5070 PSI max	176° F	8 GPM	3/8" FPT	3/8" FPT	1/2" FPT	2.60 lb

Repair Kits: Seal Seat #200291485 Check Valve #200291490

Piston Rod #200291495

ST-291S UNLOADER VALVE



(with micro-switch, 5070 psi) ORDER # **PRESSURE** TEMP. INLET 850 PSI min

200291550 176° F 8 GPM 3/8" FPT 5070 PSI max

OUTLET BYPASS **AMPS** WEIGHT 125 VAC 5A 1/2 FPT 3/8 FPT 2.75 lb 250 VAC 3A

Repair Kits: Seal Seat #200291485 Check Valve #200291490 Piston Rod #200291495 Switch Only #090000270



From metering valves to thermal relief valves, all are high quality and German engineered.



ST-61 METERING VALVE

(precision chemical mixture)

Allows for precision chemical mixture ratio. Connects to the chemical inlet hose barb of the ST-60, ST-62, ST-64 & ST-261 without special tools.

ORDER #	TEMP.	FLOW RATE	WEIGHT
999061500	300° F	.27 GPM	.60 lb

- Draw Rate: 0 11%
- Connects to chemical inlet barb without any special tools needed
- Made of glass filled poly-material, extremely corrosive resistant
- Hose barb: 1/4"



Shown here with ST-60 Injector, products sold . separately

ST-66 DUAL METERING VALVE (dual precision metering)

Chemical flow can be metered and shut off remotely from the injector.



ORDER # | TEMP. | FLOW RATE | WEIGHT 200066500 140° F .27 GPM .16 lb

- Draw Rate: 0 10%
- Simply turn the knob to the desired side and setting on the easy to read legend plate
- Industry standard for panel mount chemical metering valves



reverse side

ST-230 SAFETY RELIEF VALVE

(stainless steel ball and valve seat)

Ideal in-line regulator for multi-gun pumping units on self-serve car wash systems. Perfect for pressure washer/steam combination applications and carpet cleaning industry.

-		-	
1	15		
	STERE	TN	1
	Stellar		5

#200230501

ORDER #	PRESSURE	TEMP.	FLOW RATE	INLET	OUTLET	O-RING	WEIGHT
200230501	500-3600 PSI	200° F	8 GPM	1/4" FPT	1/4" FPT	EPDM	.84 lb
200230601	500-5070 PSI	200° F	8 GPM	1/4" FPT	1/4" FPT	EPDM	.84 lb
200230520	500-2200 PSI	200° F	8 GPM	1/4" FPT	1/4" FPT	EPDM	.84 lb

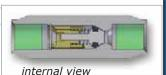
Repair Kit: #200230496

- Adjustable pressure
- Forged brass housing
- Special seals for maximum heat and chemical resistance
- Can be rebuilt without removing from the installation
- Valve member rides on elastomeric cushion, eliminating metal to metal contact, a common cause of regulator failure

ST-264 BSP CHECK VALVES

Can be used in horizontal and vertical positions.

ORDER #	PRESSURE	TEMP.	INLET	OUTLET	MATERIAL	WEIGHT
200264600	5800 PSI	248° F	1/4" FBSP	1/4" FBSP	Stainless	.25 lb
200264610	2170 PSI	248° F	1/4" FBSP	1/4" FBSP	Brass	.30 lb
200264620	5800 PSI	248° F	3/8" FBSP	3/8" FBSP	Stainless	.27 lb
200264630	2170 PSI	248° F	3/8" FBSP	3/8" FBSP	Brass	.32 lb
200264640	5800 PSI	248° F	1/2" FBSP	1/2" FBSP	Stainless	.35 lb



- Opening pressure is 2 PSI
- Viton o-rings

ST-264 NPT CHECK VALVES

Can be used in horizontal and vertical positions. *Minimum quantity order of 100 for NPT threads

				_		_
ORDER#	PRESSURE	TEMP.	INLET	OUTLET	MATERIAL	WEIGHT
200264500	5800 PSI	248° F	1/4" FPT	1/4" FPT	Stainless	.25 lb
200264510	2170 PSI	248° F	1/4" FPT	1/4" FPT	Brass	.30 lb
200264520	5800 PSI	248° F	3/8" FPT	3/8" FPT	Stainless	.27 lb
200264530	2170 PSI	248° F	3/8" FPT	3/8" FPT	Brass	.32 lb
200264540	5800 PSI	248° F	1/2" FPT	1/2" FPT	Stainless	.35 lb



- Opening pressure is 2 PSI
- Viton o-rings

PRESSURE RELIEF VALVE (brass) Protects pressure washers against extreme pressure build-up.

"Pop-off" protection.

ORDER #	PRESSURE	TEMP.	FLOW RATE	INLET	WEIGHT
900000069	1000-4000 PSI	180° F	6 GPM	3/8" FPT	.16 lb
	•				

- End discharge
- Soft seat to eliminate weeping
- Adjustable in the field



THERMAL RELIEF VALVE (stainless steel spring)



Protects pump from overheating while protecting packing and valves from excessive heat

ORDER #	PRESSURE	TEMP.	INLET	O-RING	WEIGHT
900000063	200 PSI	140° F	3/8" MPT	Nitrile	.14 lb

- · Brass body, cap and actuator
- Automatic reset




EASY START VALVES (brass or stainless steel)

Delays pressure increase by pump start

ORDER #	PRESSURE	TEMP.	INLET	OUTLET	MATERIAL	WEIGHT
200232550	5000 PSI	176° F	3/8" MPT	1/4" MPT	Stainless	.15 lb
200232560	5000 PSI	176° F	3/8" MPT	1/4" MPT	Brass	.15 lb

- Stainless steel seat, spring and ball
- Makes "pull start" machines easier to start
- Closes at 1 & 1/2 gallons per minute





Allows pressing the pressing of the pressing pre

EASY START VALVE (brass housing)

Allows for easy start due to lack of compression of head pressure. Reduces amp draw on motor start-up.

	PRESSURE			
900000065	3650 PSI	176° F	3/8" MPT	.18 lb

- Stainless steel seat, spring and ball
- Hose barb outlet
- Makes "pull start" machines easier to start
- Closes at 1 & 1/2 gallons per minute

Strainers & Injectors



Strainers: protect dirt and debris from entering any pressure washer system

Injectors: designed to introduce soap or chemicals into the water system

Strainers & Injectors

ST-31 & ST-31R CHEMICAL STRAINERS

(chemical resistant)

Soap enters through strainer preventing debris from entering the pump. A durable alternative to lightweight soap strainers.

ORDER #	MODEL	HOSE BARB	WEIGHT
200031600	ST-31	1/4" - 1/8"	.04 lb
200031610	ST-3R with check valve	1/4" - 1/8"	.04 lb

- Step down hose barb will attach to either a 1/4" or 1/8" hose
- Internal brass weight keeps soap strainer in the bottom of the soap container
- ST-31R has built in stainless steel and viton check valve to prevent water flow back into the soap solution

200031600 • 4 ft clear hose available, #900000041

ST-32 CHEMICAL STRAINERS (heavy weight)

Soap enters through strainer preventing debris from entering the pump. A durable alternative to lightweight strainers.

ORDER #	HOSE BARB	MATERIAL	WEIGHT
200032800	1/4"	Brass	.06 lb
200032600	5/16" or 3/8"	Stainless Steel	.06 lb

- Chemical resistant plastic screen out performs stainless steel screens
- Straight through design
- 4 ft clear hose available, #900000041



stainless steel

brass

ST-33 INLET WATER STRAINERS

(keeps pump debris free)

Inlet filter replaces the garden hose small filter screen and prevents debris from entering the pump

ORDER #	PRESSURE	INLET	OUTLET	TEMP.	DESCRIPTION	WEIGHT
200033535	145 PSI	1/2" FPT	1/2" MPT	140° F	with 1/4" FPT bypass ports	.16 lb
200033540	145 PSI	1/2" FPT	1/2" MPT	140° F		.16 lb

- Chemical resistant housing
- 80 mesh stainless screen

ST-35 & ST-35R SUCTION **STRAINERS** (high volume)

High volume suction strainer ideal for tank transfer or agricultural markets

ORDER #	MODEL	HOSE BARB	WEIGHT
200035500	ST-35	1/2" - 3/4"	.88 lb
200035510	ST-35R (blue) with check valve	1/2" - 3/4"	.88 lb
200035520	ST-35R (blue) with check valve	3/4" - 1"	.92 lb
200035530	ST-35	3/4" - 1"	.92 lb

- Impact resistant plastic housing
- Stainless steel screen
- Brass weight to hold in place



Strainers & Injectors

ST-60 CHEMICAL INJECTORS (downstream)

The ST-60 is a downstream chemical injector that relies on a pressure drop that is created by using a larger orifice spray nozzle.

ORDER #	PRESSURE	FLOW RATE	INJECTOR NOZZLE	ORIFICE	INLET	OUTLET
200060600	3600 PSI	1.5 - 2.25 GPM	1.8 mm	5.5	3/8" MPT	3/8" FPT
200060610	3600 PSI	2.5 - 3.35 GPM	2.1 mm	7	3/8" MPT	3/8" FPT
200060620	3600 PSI	3.35 - 5.00 GPM	2.4 mm	10	3/8" MPT	3/8" FPT

Repair Kit: #200060720

- Siphon rate approximately 10:1
- Forged brass housing, stainless steel spring and ball
- 4 ft clear hose available, #900000041
- Fixed flow rate for accuracy
- 1/2" hose barb
- Temperature rating of 140° F



ST-62 ADJUSTABLE CHEMICAL INJECTOR (downstream)

Allows for water flow adjustment from the pressure pump. By adjusting the water flow through the ST-62, a restriction causes a vacuum which allows the detergent to be drawn through the hose barb when a large orifice nozzle is used.

ORDER #	PRESSURE	INLET	OUTLET	HOSE BARB	WEIGHT
200062500	3600 PSI	3/8" FPT	3/8" FPT	1/4"	.20 lb

Repair Kit: #200060720

- Siphon rate approximately 10:1
- Forged brass housing, stainless steel spring and ball
- Adjusts to 8 GPM
- Adjustable orifice size
- 4 ft clear hose available, #900000041



ST-64 UPSTREAM CHEMICAL INJECTORS (high pressure soap application)

Designed to introduce detergents into the water system upstream from the pump at a high pressure.

ORDER #	FLOW RATE	INLET	OUTLET	WEIGHT
999000019	1.5 - 4.0 GPM	3/4" F Garden	3/4" M Garden	.78 lb
999000021	4.0 - 7.0 GPM	3/4" F Garden	3/4" M Garden	.78 lb
999000022	1.5 - 4.0 GPM	1/2" FPT	1/2" MPT	.80 lb
999000023	4.0 - 7.0 GPM	1/2" FPT	1/2" MPT	.80 lb

- Includes hose and strainer
- Adjustable chemical flow
- Garden hose connection
- Pressure: 140 PSI
- Temperature rating of 140° F
- 1/4" hose barb
- 4 ft clear hose available, #900000041







Accessories



Suttner America offers a wide variety of accessories to fit your pressure washer needs

Accessories

ST-8 FLOAT VALVE (adjustable float)

Used to regulate the maximum water level in a float tank. When the maximum water level drops the float valve opens.

ORDER # | PRESSURE | TEMP. | FLOW RATE | INLET | WEIGHT 200008520 140 PSI 176° F 5 GPM

 Valve housing and connection are corrosion resistant material, brass and plastics

Repair Kit: #200008495








Replacement Ball: #030000180





ST-10 & ST-11 FLOAT TANK/LID

Complete float tank & lid used in regulating a constant flow of water to the pressure washer.

ORDER #	WEIGHT
999000780	1.38 lb

- 100% polypropylene
- Mount ST-8 float valve anywhere needed



ST-10 FLOAT TANK

ORDER #	HOLD CAPACITY	DIMENSIONS	WEIGHT
020000780	1.8 gallons	13 3/4" L x 5 1/2" W x 6 3/4" H	1.12 lb

- 100% polypropylene
- Mount ST-8 float valve anywhere needed



ST-11 FLOAT TANK LID

ORDER #	WEIGHT
020000800	.26 lb

- 100% polypropylene
- Keeps contaminates out of float tank water



ST-20 ROTATING BRUSHES

Rotating bristles for more effective cleaning. Ideal for car wash applications.

ORDER #	PRESSURE	TEMP.	FLOW RATE	ORIFICE	INLET	BRISTLES	WEIGHT
200020020	725 PSI	122° F	8 GPM	2.8	1/4" MPT	Natural	1.68 lb
200020050	725 PSI	122° F	8 GPM	2.8	1/4" MPT	Nylon	1.68 lb

- Natural horse hair or nylon bristles are available
- Comes with a 2.8MM nozzle
- 7 inch diameter

Replacement Bristles: Natural #020000910 Nylon #020000870





Accessories

ST-21 ADJUSTABLE ROTATING BRUSHES

Rotating bristles for more effective cleaning. Can be adjusted by as much as 180° making it perfect for both vertical and horizontal surfaces. Ideal for car wash applications.

ORDER #	PRESSURE	TEMP.	FLOW RATE	ORIFICE	INLET	BRISTLES	WEIGHT
200021021	725 PSI	122° F	8 GPM	2.8	1/4" FPT	Natural	1.68 lb
200021121	725 PSI	122° F	8 GPM	2.8	1/4" FPT	Nylon	1.68 lb



Replacement bristles: Natural #020000910 Nylon #020000870

- Natural horse hair or nylon bristles are available
- Comes with a 2.8MM nozzle
- #200021121 Knuckle allows angle adjustment of brush
- Nylon Bristles 7 inch diameter

ST-36 SLUDGE PUMP (high output)

Attaches to pressure washer and turns it into a high output pump. Great for flood cleanup, car wash pits, draining pools or chemical spills.

ORDER # 15 ft	ORDER # 25 ft	PRESSURE	FLOW RATE	INLET	ORIFICE	TEMP.
999QC1540	999QC2540	4000 PSI	11:1	1/4" M Q.C.	4.0 (0°)	104° F
999QC1545	999QC2545	4000 PSI	11:1	1/4" M Q.C.	4.5 (0°)	104° F
999QC1550	999QC2550	4000 PSI	11:1	1/4" M Q.C.	5.0 (0°)	104° F
999QC1555	999QC2555	4000 PSI	11:1	1/4" M Q.C.	5.5 (0°)	104° F
999QC1560	999QC2560	4000 PSI	11:1	1/4" M Q.C.	6.0 (0°)	104° F
999001540	999002540	4000 PSI	11:1	M22	4.0 (0°)	104° F
999001545	999002545	4000 PSI	11:1	M22	4.5 (0°)	104° F
999001550	999002550	4000 PSI	11:1	M22	5.0 (0°)	104° F
999001555	999002555	4000 PSI	11:1	M22	5.5 (0°)	104° F
999001560	999002560	4000 PSI	11:1	M22	6.0 (0°)	104° F

Replacement hose: #90000003

- Vacuums up liquids and sludge at a high ratio *Approximate ratio of 11:1 based on clean water. Ratio will vary depending on pressure, flow and viscosity
- Water flowing through the high pressure nozzle creates a powerful venturi suction that vacuums up slurry solutions
- Great for flood clean up, car wash pits, emptying pools or chemical pits
- Debris as large as 3/4" will pass through the casting and out the discharge hose
- Cleans up solutions/mixtures without pump damage
- Acts like a sump or trash pump
- Hose barb 1 1/2"
- Weight of hose is 8-10 lbs (depending on hose length)



Casting assembly w/ hose barb #200036500 (without nipple and nozzle)



https://www.youtube.co m/watch?v=tXsMN9TzVI I&feature=youtu.be





1/4" Q.C. Plug

LANCE HOLDER

ORDER # | LENGTH | DIAMETER | WEIGHT

105630 21.65 in 2.36 in



Stainless steel



LANCE HOLDER MOUNT

ORDER #	DESCRIPTION	(HXWXD)	WEIGHT
040002055	Mounting bracket for spray guns / lances	2.25 x 8.81 x 2.31 inches	.85 lb

- Mounting bracket for spray guns / lances
- Perfect for mounting Suttner's ST-175 foam to rinse lance
- Stainless steel



UNDERBODY LANCE HOLDER

ORDER # DIMENSIONS (H x W x D) WEIGHT 040000321 1.38 x 9.63 x 2.25 inches .55 lb

- Easy storage for the underbody lance
- Pre-drilled holes for mounting
- Stainless steel





ST-55 SANDBLASTING KIT

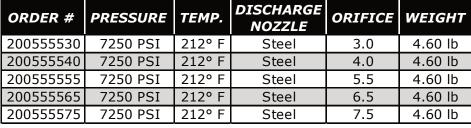
Designed for sandblasting a variety of surfaces and capable of removing most coatings down to white metal. Graffiti clean up, paint surface preparation, etc.



ORDER #	PRESSURE	TEMP.	DISCHARGE NOZZLE	ORIFICE	WEIGHT
200055509	3600 PSI	194° F	Steel	4.0	4.92 lb
200055504	3600 PSI	194° F	Steel	5.0	4.92 lb
200055500	3600 PSI	194° F	Steel	6.0	4.92 lb
200055507	3600 PSI	194° F	Steel	7.0	4.92 lb
200055508	3600 PSI	194° F	Steel	8.0	4.92 lb
200055491	3600 PSI	194° F	None	4.0	4.52 lb
200055494	3600 PSI	194° F	None	5.0	4.52 lb
200055492	3600 PSI	194° F	None	6.0	4.52 lb
200055497	3600 PSI	194° F	None	7.0	4.52 lb
200055493	3600 PSI	194° F	None	8.0	4.52 lb

- Works on venturi principle
- Adjustable sand volume valve
- Available with steel sand nozzle
- Use silica sand for best results
- 13 ft hose

ST-555 SANDBLASTER



- Professional grade
- Stainless steel with adjustable sand flow
- Thres times hardened stainless steel UHP-nozzles
- Suitable for dust free blasting when using grain size ranging from 0.2 mm - 1.5 mm
- Multiple mediums can be used:
 - Glass Beads
 - Glass Powder
 - Slag (fine)
 - Slag (coarse)



- Sand





https://www.youtube.com/watch?v=tX

sMN9TzVII&feature=youtu.be



PLASTIC FEET & RING

ORDER #	MATERIAL	USES
130000130	Plastic Ring	Stabilizes wash stands
130000140	Plastic Foot	Keeps base out of standing water

Stabilizes work stands







The unique design allows you to shorten or extend boom to fit the size of car wash bays, lengthen for longer reach.

ORDER # | PRESSURE | TEMP. | INLET | OUTLET | LENGTH 109765425 3000 PSI 250° F 3/8" 3/8" MPT 42 in - 78 in

• Eliminates the need to stock multiple sizes

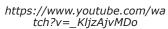
Stainless steel

• Swivels are sealed and lubricated for long life

Ready for installation

• 360° rotation







#400320500

Replacement swivel:



PRESSURE WASHER PARTS DISPLAY

(#P999S26120 or #N999S26120)

This "silent salesperson" accessories display is ready to increase your ticket sales. Simply remove the display from the shipping box and it is ready to sell on your showroom floor.





Clear clam shell to view part easier

Pre-priced & Non-priced racks available

- P = pre-price (#P999S26120)
- N = non-price (#N999S26120)

ORDER #	POSITION	DESCRIPTION	QTY
P999S26120		Complete Parts Display	
P200040800	1 & 2	M22 F x 1/4" FPT Screw Coupling	2 total
P200040810	3	M22 F x 1/4" MPT Screw Coupling	1 total
P200040820	4 & 5	M22 F x 3/8" FPT Screw Coupling	2 total
P200040830	6	M22 F x 3/8" MPT Screw Coupling	1 total
P010000561	7	M22 M x 1/4" FPT Nipple	1 total
P010000562	8 & 9	M22 M x 1/4" MPT Nipple	2 total
P010000563	10	M22 M x 3/8" FPT Nipple	1 total
P010000564	11 & 12	M22 M x 3/8"MPT Nipple	2 total
P200045702	13	Quick Coupler 1/4" M Socket	1 total
P200045712	14 & 15	Quick Coupler 1/4" F Socket	2 total
P200045722	16	Quick Coupler 3/8" M Socket	1 total
P200045732	17 & 18	Quick Coupler 3/8" F Socket	2 total
P100000142	19	Quick Connect 1/4" M Plug	1 total
P100000152	20	Quick Connect 1/4" F Plug	1 total
P100000162	21 & 22	Quick Connect 3/8" M Plug	2 total
P100000172	23 & 24	Quick Connect 3/8" F Plug	2 total
P900004045	25	0° x 4.5 Quick Nozzle RED	1 total
P900001545	26	15° X 4.5 Quick Nozzle YELLOW	1 total
P900002545	27	25° x 4.5 Quick Nozzle GREEN	1 total
P900004045	28	40° x 4.5 Quick Nozzle WHITE	1 total
P839006540	29	65° x 40.0 Quick Nozzle BLACK	1 total
D000E04E00	20	0°, 15°, 25°, 40°	1 4-4-1
P999504500	30	x 4.5 Nozzle & Soap	1 total
P200330500	31	F x F Adjustable Nozzle Holder	1 total
P200301025	32	3/8" M x 3/8" F Swivel	1 total
P99900060	33	Assorted O-rings	1 total
P70000001	34	1/2" x 260" PTFE Thread Tape	1 total
P200060600	35	3/8" M x 3/8" F Injector 1.8 orifice	1 total
P200415505	36	1 /4" F 1750 PSI Turbo Nozzle	1 total
P201500910	37	1/4" F 5000 PSI Spray Gun	1 total
P200059935	38	Multi-Reg Nozzle	1 total
P400357545	39	3000 PSI 4.5 Turbo Nozzle	1 total
P900000009	40	1 /4" QC x 1 /4" M Turbo Filter	1 total
P999000019	41	3/4" F x 3/4" M Soap Injector	1 total
P70000100	42	12 oz Bag of Detergent	1 total
	43 & 44 (side)	36" Molded Grip Lance	2 total
P080032008	45 (side)	1/4" x 25' 3000 PSI Hose	1 total
• Ctocked w		nest commonly nurshaced by	

- Stocked with 45 items most commonly purchased by pressure washer operators
- Delivered fully assembled
- Free standing easel legs or pegboard hooks all for immediate positioning



Suttner's Highest PSI rated components aredesigned for maximum performance and chemical resistance. Spray guns, lances, turbo nozzles, quick couplers, screw couplers, nipples, foot valves and flow switches are among Suttner's extensive high pressure product line.

7300 PSI

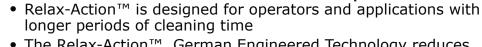
ST-2750 SPRAY GUN (tungsten carbide ball valve)

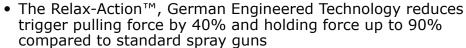
New patented valve kit and tungsten carbide ball with special valve seat. Economical 7300 PSI spray gun with relax action trigger.

SUTTNER EXCLUSIVE
relax-action trigger



Repair Kit: #202750495





- Stainless steel housing and valve components
- Private Label Availability



*Box quantity 50

8700 PSI ST-3600 SPRAY GUN (high pressure, high volume)

Our highest pressure rated industrial spray gun.



ORDER #	PRESSURE	TEMP.	FLOW RATE	INLET	OUTLET	WEIGHT
203600600	8700 PSI	300° F	21 GPM	1/2" FPT	1/2" FPT	2.58 lb
203600610	8700 PSI	300° F	21 GPM	3/8" FPT	1/4" FPT	2.58 lb

Repair Kit: #203600490 **Without Valve Cone:** #203600491

- Forged stainless steel housing, piston and malleable seat
- Special heat and chemical resistant seals
- Private Label Availability

7250 PSI

ST-001 LANCE (stainless steel)

ORDER #	PRESSURE	TEMP.	LENGTH	INLET	OUTLET	WEIGHT	BOX QTY
070009004	7250 PSI	300° F	36 in.	1/4" MPT	1/4" MPT	.80 lb	50

- Threads are rolled on providing consistent sealing and four times the strength than cut threads
- Chemical resistant

ST-002 MOLDED GRIP LANCE (stainless steel)

ORDER #	PRESSURE	TEMP.	LENGTH	INLET	OUTLET	WEIGHT	BOX QTY
070012002		300° F			1/4" MPT	1.88 lb	20

- Comfort technology designed molded grip conforms to the curvature of the hand, allowing to comfortably change positions
- Linear aeration provides continuous air flow between hand and exclusive
- Suttner "star shaped" grip
- Grip is directly molded on the lance providing protection and strength
- Favorite molded grip lance design in the industry
- Threads are rolled on providing consistent sealing and four times the strength than cut threads
- Chemical resistant



ST-3600 LANCES (stainless steel)

This **8700 PSI** rated stainless steel lance is the perfect fit for the ST-3600 spray gun. The stainless steel construction is ideal for chemical applications.

ORDER #	PRESSURE	TEMP.	LENGTH	INLET	OUTLET	WEIGHT
203600400	8700 PSI	300° F	20 in	1/2" MPT	1/4" FPT	2.35 lb
203600402	8700 PSI	300° F	40 in	1/2" MPT	1/4" FPT	3.00 lb

- Threads are rolled on providing consistent sealing and four times the strength than cut threads
- Adjustable handle
- Chemical resistant
- Two different lengths available



ST-154 DUAL LANCES (high psi, stainless steel)

The side handle grip makes an effortless adjustment of the water jet during operation possible. A long casting point jet or a progressive cone like spray jet can be set.

ORDER #	PRESSURE	ТЕМР.	LENGTH	INLET	PRESSURE OUTLET	NOZZLE	WEIGHT
200154500	7250 PSI	300° F	38 in	1/4" MPT	1/4" F x 1/4" Soap	65° x 30.0	2.62 lb
200154550	7250 PSI	300° F	50 in	1/4" MPT	1/4" F x 1/4" Soap	65° x 30.0	3.46 lb

Repair Kits: Handle Assembly #200154400 Complete Valve Kit #200154490

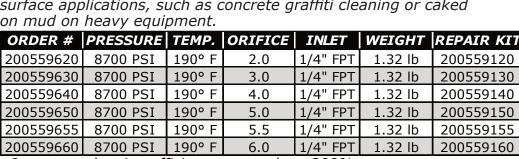
- High or low pressure operation is controlled by twisting the side handle
- Side handle helps manage the lance with ease for longer working periods
- Lance is equipped with a 65° x 30.0 brass soap nozzle
- Threads are rolled on providing consistent sealing and four times the strength than cut threads



ST-559 TURBO NOZZLES

(tungsten carbide nozzle & seat)

The increased tearing action of the rotating spray is ideal for hard surface applications, such as concrete graffiti cleaning or caked on mud on heavy equipment.



- Increases cleaning efficiency as much as 200%
- The 0° rotation creates a cleaning and tearing action
- Ideal for hard surfaces
- Improved materials for a longer life
- Tungsten carbide nozzle and sealing seat



200559120

200559130

200559140

200559150

200559155

200559160



WAYS START TURBO

NOZZLES IN A DOWNWARD POSITION

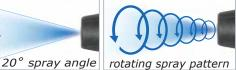
THE USE OF A TURBO

STRAINER IS RECOMMENDED FOR ALL

TURBO NOZZLES

1/2" inlet (minimum quantities)





ST-40 SCREW COUPLINGS (stainless steel)

7250 PSI screw couplings, ideal for connections that have to be changed. Multiple versions to meet all of the connections applications.



*Bag Qty 200

		ORDER #	PRESSURE		YORK /I.D.	INLET	OUTLET	WEIGHT
	Α	200040900	7250 PSI	300° F	M14	1/4" FPT	M22	.24 lb
	В	200040910	7250 PSI	300° F	M14	1/4" MPT	M22	.22 lb
7	C	200040930	7250 PSI	300° F	M14	3/8" MPT	M22	.22 lb
	D	200040940	7250 PSI	300° F	M14	3/8" FPT	M22	.20 lb

O-ring: #050000120

- Allow connection of male and female M22 fitting and 1/4" and 3/8" pipe thread applications
- Stainless steel construction for chemical and food applications Comparable rated components must be used together



ST-41 SCREW NIPPLES (stainless steel)

7250 PSI screw nipples, ideal for connections that have to be changed. Multiple versions to meet all of the connections applications.



*Bag Qty 10

- YOKE ORDER # PRESSURE TEMP. INLET **OUTLET** WEIGHT /I.D. 040002300 7250 PSI 300° F 1/4" FPT .12 lb M14 M22 040002210 7250 PSI 300° F M14 1/4" MPT M22 .14 lb 040002200 7250 PSI 300° F M14 3/8" FPT M22 .10 lb 040002190 7250 PSI 300° F M14 3/8" MPT M22 .10 lb
- Allow connection of male and female 1/4" and 3/8" pipe thread applications
- Stainless steel construction for chemical and food applications Comparable rated components must be used together

ST-740 SCREW COUPLINGS

(stainless steel)

Ideal for connections that have to be changed. Multiple versions

to meet all of the connections applications.

ORDER #	PRESSURE	TEMP.	YOKE/I.D.	SIZE	WEIGHT
200740501	10,150 PSI	300° F	M15	3/8" MBSP x M24	.35 lb
200740502	10,150 PSI	300° F	M15	3/8" FBSP x M24	.35 lb
200740503	10,150 PSI	300° F	M15	1/2" MBSP x M24	.35 lb
200740504	10,150 PSI	300° F	M15	1/4" MBSP x M24	.35 lb

O-ring: #050000408 Support ring: #050000407

 Allows connection of male and female M24 fittings and 1/4", 3/8" and 1/2" pipe thread applications

Stainless steel construction for chemical and food applications

O-ring: HNBR

10,150 PSI 200740501

ST-741 SCREW NIPPLES (stainless steel)

Ideal for connections that have to be changed. Multiple versions to meet all of the connections applications.

ORDER #	PRESSURE	TEMP.	YOKE/I.D.	SIZE	WEIGHT
200741501	10,150 PSI	300° F	M15	3/8" MBSP x M24	.16 lb
200741502	10,150 PSI	300° F	M15	3/8" FBSP x M24	.16 lb
200741503	10,150 PSI	300° F	M15	1/2" MBSP x M24	.16 lb
200741504	10,150 PSI	300° F	M15	1/4" FBSP x M24	.16 lb

O-ring: #050001000 Allows connection of male and female M24 fittings and 1/4", 3/8" and 1/2" pipe thread applications

• Stainless steel construction for chemical and food applications

• O-ring: EPDM

10,150 PSI



200741502

Q.C. PLUGS (303 stainless steel)

ORDER #	EATON #	PRESSURE	DESCRIPTION	BAG QTY	WEIGHT
1000SS140	LL2-T15	7500 PSI	1/4" MPT Plug	25	.06 lb
1000SS150	LL2-T16	7500 PSI	1/4" FPT Plug	25	.06 lb

Comparable rated components must be used together



Q.C. STAINLESS STEEL SOCKETS (303 stainless steel)

7500 PSI

Couplers are used anywhere high pressure connections are frequently connected and disconnected. Ideal for quick change of quick nozzles and spray guns.





ORDER #	EATON #	PRESSURE	DESCRIPTION	O-RING	BAG QTY	WEIGHT
20SS45700	LL2-S15	7500 PSI	1/4" MPT Socket	Buna	200	.22 lb
20SS45710	LL2-S16	7500 PSI	1/4" FPT Socket	Buna	200	.16 lb

- Knurling on socket sleeve helps to grip ball lock
- Eaton quick couplers are the original, invented in 1915 and are still the number one name for quality couplers
- Interchanges easily with Suttner products and other major brands Comparable rated components must be used together

ECONOMY Q.C. STAINLESS STEEL PLUGS



KEW

ORDER #	PRESSURE	DESCRIPTION	BAG QTY	WEIGHT
1000SS141	7500 PSI	1/4" M Plug	25	.06 lb
1000SS151	7500 PSI	1/4" F Plug	25	.06 lb



Comparable rated components must be used together

ECONOMY Q.C. STAINLESS STEEL SOCKETS



 ORDER #
 PRESSURE
 DESCRIPTION
 O-RING
 BAG QTY
 WEIGHT

 20SS45701
 7500 PSI
 1/4" M Socket
 Buna
 10
 .22 lb

 20SS45711
 7500 PSI
 1/4" F Socket
 Buna
 10
 .16 lb



Comparable rated components must be used together

47"

wire

ST-505 FLOW SWITCH (stainless steel, 8700 psi)

Vertical mounting position and free floating brass magnet configuration.

ORDER #	PRESSURE	TEMP.	FLOW RATE	INLET	OUTLET	WEIGHT
200505706	75 PSI min 8700 PSI max	180° F	1.0 GPM min 7.8 GPM max	3/8" FPT	3/8" FPT	.90 lb

Replacement reed switch: #200005435 Replacement float: #200005300

- Mounts further downstream in pumping system than traditional vacuum switches, thereby minimizing potential leak points that can cause vacuum switches to close
- Easy brass reed switch replacement
- 3/8" bonded seal #78888389 is recommended to seal inlet and outlet threads



	O.D.	RATE			SIDE JETS	INLET
252 PSI	.47"	6.6 GPM	050	2	2	1/8" FBSP
252 PSI	.47"	9.2 GPM	070	2	2	1/8" FBSP
252 PSI	.47"	6.6 GPM	050	2	2	1/8" FPT
252 PSI	.47"	9.2 GPM	070	2	2	1/8" FPT
	252 PSI 252 PSI 252 PSI	252 PSI .47" 252 PSI .47" 252 PSI .47"	252 PSI .47" 6.6 GPM 252 PSI .47" 9.2 GPM 252 PSI .47" 6.6 GPM 252 PSI .47" 9.2 GPM	252 PSI .47" 6.6 GPM 050 252 PSI .47" 9.2 GPM 070 252 PSI .47" 6.6 GPM 050	252 PSI .47" 6.6 GPM 050 2 252 PSI .47" 9.2 GPM 070 2 252 PSI .47" 6.6 GPM 050 2 252 PSI .47" 9.2 GPM 070 2	252 PSI .47" 6.6 GPM 050 2 2 252 PSI .47" 9.2 GPM 070 2 2 252 PSI .47" 6.6 GPM 050 2 2 252 PSI .47" 9.2 GPM 070 2 2

ST-49 ROTATING SEWER NOZZLES



- Excellent interior cleaning nozzle
- Slower rotor speed for higher cleaning performance
- Ideal for cleaning heat exchange tubes

200049950

ST-550 FOOT ACTUATED VALVE

Foot controlled valves allow both hands to be free to control the sewer hose pulling hose back and forth to flush pipes.

ORDER #	PRESSURE	TEMP.	INLET	OUTLET	FLOW RATE	WEIGHT
200550500	7300 PSI	300° F	1/4" FPT	1/4" FPT	10.5 GPM	9 lb
	-				Repair Kit:	#203600490

- Inlet and outlet are positioned to help keep hose out of the way
- Stainless steel construction
- Pedal and valve are in protective housing

7300 PSI





German Engineered hydro excavation lances, spray guns, turbo nozzles and much more

SA-3240 INLINE HYDRO EXCAVATION SPRAY GUN

ORDER #	PRESSURE	ТЕМР.	FLOW RATE	INLET	OUTLET	WEIGHT
403240510	3200 PSI	300° F	16 GPM	1/2" FPT	1/2" FPT	1.85 lb

- Impact resistant trigger guard
- Horizontal flow-through design
- Safer than a ball valve



ST-3240 HYDR●	• EX INLINE SPRAY GU	N
OPDED # DDESSUDE TEMP	FLOW PATE INLET OUTLET WEIGHT	2

ORDER #	PRESSURE	TEMP.	FLOW RATE	INLET	OUTLET	WEIGHT
203240510	4500 PSI	212° F	32 GPM	1/2" FPT	1/2" FPT	1.75 lb

- Stainless steel industrial grade
- Comfortable ergonomic hand grip design and reduces fatigue
- LTF "Low Trigger Force" reduces pulling force by 40% and holding force by 90%
- Chemical Resistant
- Private Label Availability

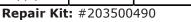


ST-3500 SPRAY GUN (high flow)

ORDER #	PRESSURE	TEMP.	FLOW RATE	INLET	OUTLET	WEIGHT
203500550	5000 PSI	300° F	53 GPM	1/2" Swivel FPT	1/2" FPT	2.58 lb

• Stainless steel components

- Harden stainless steel valve piston
- Private Label Availability





ST-3600 SPRAY GUN (high pressure, high volume)

Our highest pressure rated industrial spray gun.

			, ,	_		
ORDER #	PRESSURE	TEMP.	FLOW RATE	INLET	OUTLET	WEIGHT
203600600	8700 PSI	300° F	21 GPM	1/2" FPT	1/2" FPT	2.58 lb
203600610	8700 PSI	300° F	21 GPM	3/8" FPT	1/4" FPT	2.58 lb

Repair Kit: #203600490 Without Valve Cone: #203600491

- Forged stainless steel housing, piston and malleable seat
- Special heat and chemical resistant seals
- Private Label Availability





1/2" HYDRO EXCAVATION COATED LANCES

ORDER #	PRESSURE	TEMP.	LENGTH	INLET	OUTLET
203600424	8700 PSI	300° F	48 in	1/2" MPT	1/2" MPT
203600421	8700 PSI	300° F	72 in	1/2" MPT	1/2" MPT

- Coated durable stainless steel lance
- 1/2" male threads
- Spark resistant coating
- Resistance to UV, chemical exposure and mechanical stresses, oil, fuels, salts and thinned acids



1/2" HYDRO EXCAVATION LANCES

Aluminum Sch. 80

ORDER #	PRESSURE	TEMP.	LENGTH	INLET	OUTLET				
071220003	4000 PSI	300° F	36 in	1/2" MPT	1/2" MPT				
071220004	4000 PSI	300° F	48 in	1/2" MPT	1/2" MPT				
071220005	4000 PSI	300° F	60 in	1/2" MPT	1/2" MPT				
071220006	4000 PSI	300° F	72 in	1/2" MPT	1/2" MPT				

Plated Steel Sch. 40

ORDER #	PRESSURE	TEMP.	LENGTH	INLET	OUTLET
071210003	4000 PSI	300° F	36 in	1/2" MPT	1/2" MPT
071210004	4000 PSI	300° F	48 in	1/2" MPT	1/2" MPT
071210005	4000 PSI	300° F	60 in	1/2" MPT	1/2" MPT
071210006	4000 PSI	300° F	72 in	1/2" MPT	1/2" MPT

*ALSO AVAILABLE: 1/2" LANCE SIDE HANDLE





• For 1/2" Hydro Excavation Lances



TEMPERATURE GAUGE

- Mounts easily to any spray lance
- Available for 1/4" (200097425) & 1/2" (200097420) Lances
- Simple way to monitor water temperature
- Great tool for service technicians



Shown on 1/4" Lance as an example. Assembly not included.



1/2" TURBO NOZZLE STRAINER (stainless steel)

ORDER # | PRESSURE | TEMP. | FLOW RATE | INLET | OUTLET 200033870 5000 PSI 300° F 16 GPM

Replacement screen: #710100005

- Perfect for 1/2" turbo nozzles
- 1/2" M x F connection
- Protect your turbo nozzle investment





1/2" NO COVER TURBO NOZZLE

ORDER #	PRESSURE	TEMP.	ORIFICE	INLET
200457711	6000 PSI	212° F	10.0	1/2" FPT
200458713	6000 PSI	212° F	12.0	1/2" FPT

- Rotating high-pressure zero degree jet
- Ideal for hydro excavating



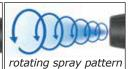
ALWAYS START TURBO NOZZLES IN A DOWNWARD POSITION. THE USE OF A TURBO STRAINER IS RECOMMENDED FOR ALL TURBO NOZZLES.

ST-358 STAINLESS STEEL TURBO NOZZLE

ORDER # | PRESSURE | TEMP. | ORIFICE | INLET | WEIGHT 200358560 4000 PSI 300° F 6.0 1/2" FPT .61 lb

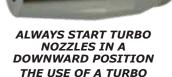
- Tungsten carbide nozzle and seat for increased performance and extended life
- Ideal for hydro excavating
- Minimum 1000 PSI





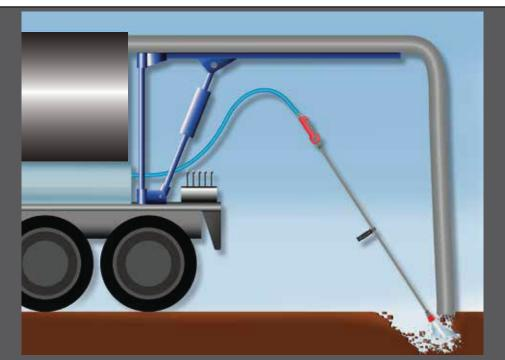
Tungsten Carbide





STRAINER IS RECOMMENDED

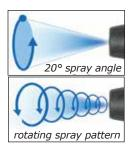
FOR ALL TURBO NOZZLES



6000 PSI



ALWAYS START TURBO NOZZLES IN A DOWNWARD POSITION



ST-457H TURBO NOZZLES

ORDER #	PRESSURE	TEMP.	ORIFICE	INLET	WEIGHT	REPAIR KIT
200457730	6000 PSI	212° F	3.0	1/2" FPT	1.48 lb	200457130
200457735	6000 PSI	212° F	3.5	1/2" FPT	1.48 lb	200457135
200457740	6000 PSI	212° F	4.0	1/2" FPT	1.48 lb	200457140
200457745	6000 PSI	212° F	4.5	1/2" FPT	1.48 lb	200457145
200457750	6000 PSI	212° F	5.0	1/2" FPT	1.48 lb	200457150
200457755	6000 PSI	212° F	5.5	1/2" FPT	1.48 lb	200457155
200457760	6000 PSI	212° F	6.0	1/2" FPT	1.48 lb	200457160
200457770	6000 PSI	212° F	7.0	1/2" FPT	1.48 lb	200457170
200457780	6000 PSI	212° F	8.0	1/2" FPT	1.48 lb	200457180
200457790	6000 PSI	212° F	9.0	1/2" FPT	1.48 lb	200457190
200457710	6000 PSI	212° F	10.0	1/2" FPT	1.48 lb	200457110

- Increases cleaning efficiency as much as 200%
- The 0° rotation creates a cleaning and tearing action
- Ideal for hard surfaces
- Minimum 1000 PSI
- Ideal for hard surfaces
- Improved materials for a longer life
- Ideal for hydro excavating





1/2" inlet



ST-458 HYDRO EXCAVATING TURBO NOZZLES

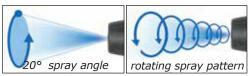
ORDER #	PRESSURE	TEMP.	NOZZLE SIZE	INLET	WEIGHT
200458982	6000 PSI	190° F	3.0	1/2" F	1.60 lb
200458983	6000 PSI	190° F	3.5	1/2" F	1.60 lb
200458984	6000 PSI	190° F	4.0	1/2" F	1.60 lb
200458985	6000 PSI	190° F	4.5	1/2" F	1.60 lb
200458986	6000 PSI	190° F	5.0	1/2" F	1.60 lb
200458987	6000 PSI	190° F	5.5	1/2" F	1.60 lb
200458988	6000 PSI	190° F	6.0	1/2" F	1.60 lb
200458990	6000 PSI	190° F	7.0	1/2" F	1.60 lb
200458981	6000 PSI	190° F	8.0	1/2" F	1.60 lb
200458991	6000 PSI	190° F	9.0	1/2" F	1.60 lb
200458992	6000 PSI	190° F	10.0	1/2" F	1.60 lb
200458993	6000 PSI	190° F	12.0	1/2" F	1.60 lb

- Added extension to the outlet to help prevent mud and dirt from damaging the seat and rotor
- Molded and wear resistant poly cover
- Increases the lifetime of the nozzle significantly
- Different colors available per request
- Ideal for hydro excavating

ST-458H TURBO NOZZLES

ORDER #	PRESSURE	TEMP.	ORIFICE	INLET	WEIGHT	REPAIR KIT
200458712	6000 PSI	212° F	12.0	1/2" FPT	1.60 lb	200458312
200458715	6000 PSI	212° F	15.0	1/2" FPT	1.60 lb	200458315
200458720	6000 PSI	212° F	20.0	1/2" FPT	1.60 lb	200458320
200458725	6000 PSI	212° F	25.0	1/2" FPT	1.60 lb	200458325
200458730	6000 PSI	212° F	30.0	1/2" FPT	1.60 lb	200458330

- Increases cleaning efficiency as much as 200%
- The 0° rotation creates a cleaning and tearing action
- Minimum 1000 PSI
- Improved materials for a longer life
- Ideal for hydro excavating









*Box quantity 25

ALWAYS START TURBO NOZZLES IN A **DOWNWARD POSITION**

Available Without Cap in 12.0 orifice #200458712

STATIC HYDRO EXCAVATION NOZZLE

Hydro-excavation is fast and effective in all geology types, capable of working at greater depths pneumatic systems.

ORDER #	PRESSURE	TEMP.	ORIFICE	INLET	WEIGHT
200049420045	4000 PSI	212° F	4.5	1/2" FPT	.25 lb
200049420055	4000 PSI	212° F	5.5	1/2" FPT	.25 lb
200049420060	4000 PSI	212° F	6.0	1/2" FPT	.25 lb
200049420080	4000 PSI	212° F	8.0	1/2" FPT	.25 lb
200049420100	4000 PSI	212° F	10.0	1/2" FPT	.25 lb
200049420110	4000 PSI	212° F	11.0	1/2" FPT	.25 lb
200049420120	4000 PSI	212° F	12.0	1/2" FPT	.25 lb
200049420130	4000 PSI	212° F	13.0	1/2" FPT	.25 lb
200049420150	4000 PSI	212° F	15.0	1/2" FPT	.25 lb
200049420200	4000 PSI	212° F	20.0	1/2" FPT	.25 lb
200049420300	4000 PSI	212° F	30.0	1/2" FPT	.25 lb
200049420350	4000 PSI	212° F	35.0	1/2" FPT	.25 lb

- (1) Centric front nozzle and (3) 15° front
- Ideal for areas with access issues
- Safely remove contaminated materials
- Ideal for hydro excavating
- Custom made for customer's machine
- Hardened stainless steel with durable poly cover





Front view

1/2" DOUBLE WIRE 4000 PSI HOSE

ORDER #	TEMP.	PRESSURE	I.D.	O.D.	FITTINGS	LENGTH	WEIGHT	BOX QTY
B3V00750	-15° F to 250° F	4000 PSI	1/2"	.81"	1/2" MPT x M swivel	50 ft	19.15 lb	3
B3V00755	-15° F to 250° F	4000 PSI	1/2"	.81"	1/2" MPT x M swivel	75 ft	27.75 lb	2
B3V00766	-15° F to 250° F	4000 PSI	1/2"	.81"	1/2" MPT x M swivel	100 ft	37.3 lb	2

Jumper Hose lengths available from 2 ft to 12 ft per request

- Heat resistant synthetic rubber inner tube
- Designed for high pressure cleaning applications
- Double wire braided rubber hose
- Red bend guards on each end

REPAIR YOUR OWN HOSE (fittings & ferrules)

Note: each fitting requires a crimp ferrule

	ORDER #	DESCRIPTION	SIZE	WEIGHT	COLOR	BOX QTY
	B3R00750	Bulk Hose	300 ft reel	125 lb	Black	1
/	899400050	Zinc Crimp Ferrule	$25.1 \text{ mm} \pm 0.3 \text{ mm}$	1	1	25
	898400650	Zinc Fitting	1/2" MPT x Barb	-	_	25
	898400651	Zinc Fitting	1/2" MPT x Barb swivel	3.5 oz	1	25
	080030845	Rubber Bend Restrictors	for 1/2" Hose	_	Red	25

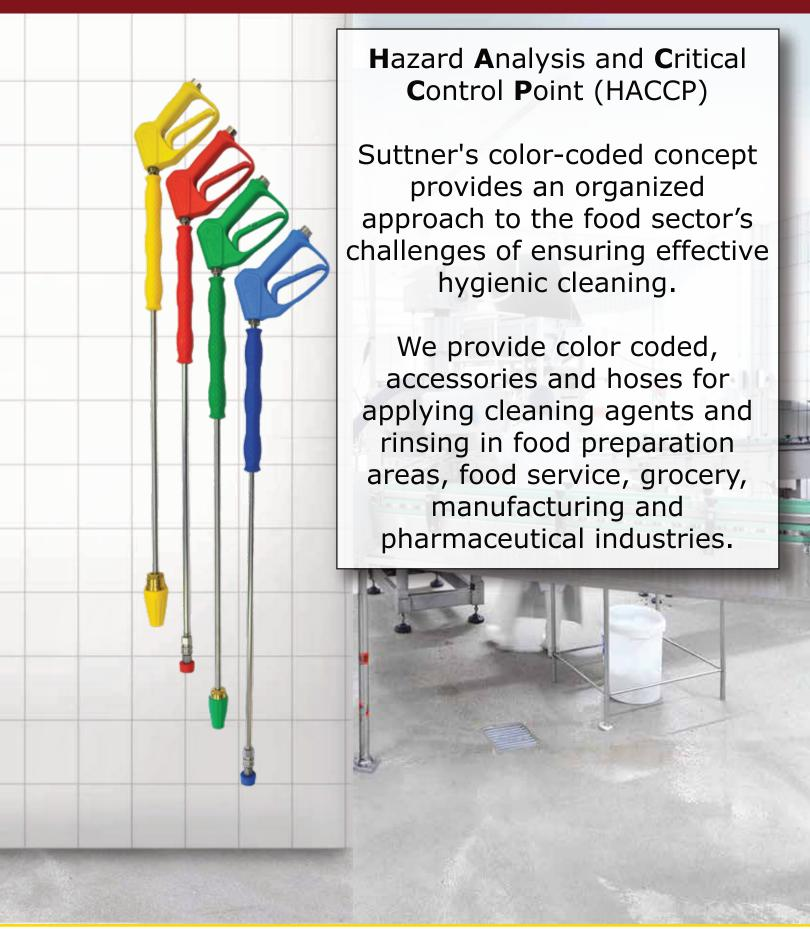
1/2" DOUBLE WIRE 6000 PSI HOSE

ORDER #	PRESSURE	I.D.	O.D.	FITTINGS	LENGTH	WETGHT	BOX QTY
B3R00760	6000 PSI	1/2"	.81"	1/2" MPT x M swivel	350 ft Reel	150 lb	_
B3V00760	6000 PSI	1/2"	.81"	1/2" M swivel x M swivel	50 ft	23.5 lb	3
B3V00765	6000 PSI	1/2"	.81"	1/2" M swivel x M swivel	100 ft	45 lb	2



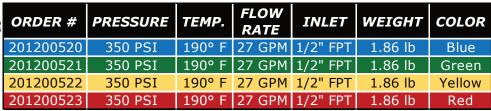
- Heat resistant synthetic rubber inner tube
- Designed for high pressure cleaning applications
- Double wire braided rubber hose
- Red bend guards on each end

Crimp



YIEWI

ST-1200S WASH DOWN GUN (stainless steel)



Comes with trigger guard

*Box quantity 10

- Stainless steel housing
- Fixing clamp holds back trigger allowing comfort and steady spray
- Durable spray gun with rubber sheathing protests against cold, heat and impact
- High volume
- Adjusting screw retains desired spray pattern







ST-2305 SPRAY GUN

Comfort technology designed "Easy-Pull Trigger" and comfortable grip provide ease when working long hours. If you have extreme abuse applications, the ST-2305 is up for the challenge with it's handle constructed of impact resistant plastic.



ORDER #	PRESSURE	IEMP.		INLEI			
202305660	5000 PSI	300° F	12 GPM	3/8" FPT	1/4" FPT	1.22 lb.	Blue
202305661	5000 PSI	300° F	12 GPM	3/8" FPT	1/4" FPT	1.22 lb.	Yellow
202305662	5000 PSI	300° F	12 GPM	3/8" FPT	1/4" FPT	1.22 lb.	Red
202305663	5000 PSI	300° F	12 GPM	3/8" FPT	1/4" FPT	1.22 lb.	Green

Repair Kit: #202300490

- Relax-Action[™], is designed for operators and applications with longer periods of cleaning time
- Stainless steel components
- 304 Stainless steel housing
- The Relax-Action[™], German Engineered Technology reduces trigger pulling force by 40% and holding force up to 90% compared to standard spray guns
- Easiest opening and holding trigger in its class
- Private Label Availability



ST-2700 SPRAY GUN

Stainless steel components create a durable long lasting trigger gun, especially suitable when using alkaline. Comfort technology designed trigger system actually helps the operator keep the trigger open. Fatigue is reduced, allowing longer work periods.



ORDER #	PRESSURE	ТЕМР.	FLOW RATE	INLET	OUTLET	WEIGHT	COLOR
202700621	5000 PSI	300° F	12 GPM	3/8" FPT	1/4" FPT	1.24 lb.	Yellow
202700622	5000 PSI	300° F	12 GPM	3/8" FPT	1/4" FPT	1.24 lb.	Blue
202700623	5000 PSI	300° F	12 GPM	3/8" FPT	1/4" FPT	1.24 lb.	Green
202700624	5000 PSI	300° F	12 GPM	3/8" FPT	1/4" FPT	1.24 lb.	Red

Repair Kit: #202700490

- Relax-Action™, is designed for operators and applications with longer periods of cleaning time
- Stainless steel components
- 304 Stainless steel housing
- The Relax-Action™, German Engineered Technology reduces trigger pulling force by 40% and holding force up to 90% compared to standard spray guns
- Easiest opening and holding trigger in its class
- Private Label Availability



*Box quantity 50

ST-29 MOLDED GRIP LANCES (stainless steel)

ORDER #	PRESSURE	TEMP.	LENGTH	INLET	OUTLET	WEIGHT	COLOR
200029315	6000 PSI	300° F	36 in.	1/4" FPT	1/4" FPT	1.10 lb.	Blue
200029316	6000 PSI	300° F	36 in.	1/4" FPT	1/4" FPT	1.10 lb.	Yellow
200029317	6000 PSI	300° F	36 in.	1/4" FPT	1/4" FPT	1.10 lb.	Green
200029318	6000 PSI	300° F	36 in.	1/4" FPT	1/4" FPT	1.10 lb.	Red

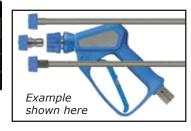
- Comfortable grip
- Ergonomic shape
- Heat-proof insulation
- Chemical resistant



NOZZLE PROTECTOR ST-11

ORDER #	TEMP.	WEIGHT	COLOR
020001123		0.2 lb	Yellow
020001149	300° F	0.2 lb	Blue
020001122	300° F	0.2 lb	Green
020001121	300° F	0.2 lb	Red

•The nozzle protector ST-11 is suitable for nozzles 1/4" M







TURBO NOZZLE COVERS

Minimum quantities required. Available in different colors for all Turbo Nozzles (excluding the ST-415).

Q.C. STAINLESS STEEL SOCKETS (303 stainless steel)

FATON

Couplers are used anywhere high pressure connections are frequently connected and disconnected. Ideal for quick change of quick nozzles and spray guns.



	ORDER #	EATON #	PRESSURE	DESCRIPTION	O-RING	BAG QTY	WEIGHT
	20SS45700	LL2-S15	7500 PSI	1/4" MPT Socket	Buna	200	.22 lb
ì	20SS45710	LL2-S16	7500 PSI	1/4" FPT Socket	Buna	200	.16 lb
ľ	20SS45720	LL3-S20	6300 PSI	3/8" MPT Socket	Buna	125	.22 lb
	20SS45730	LL3-S21	6300 PSI	3/8" FPT Socket	Buna	125	.24 lb
	20SS45745	LL4-S26	3600 PSI	1/2" MPT Socket	Buna	75	.32 lb
	20SS45750	LL4-S25	3600 PSI	1/2" FPT Socket	Buna	75	.35 lb

- Knurling on socket sleeve helps to grip ball lock
- Eaton quick couplers are the original, invented in 1915 and are still the number one name for quality couplers
- Interchanges easily with Suttner products and other major brands Comparable rated components must be used together



Q.C. PLUGS (303 stainless steel)

ORDER #		PRESSURE	DESCRIPTION	BAG QTY	WEIGHT
1000SS140	LL2-T15	7500 PSI	1/4" MPT Plug	25	.06 lb
1000SS150	LL2-T16	7500 PSI	1/4" FPT Plug	25	.06 lb
1000SS160	LL3-T20	6300 PSI	3/8" MPT Plug	25	.08 lb
1000SS170	LL4-T20	6300 PSI	3/8" FPT Plug	25	.12 lb
1000SS180	LL4-T25	3600 PSI	1/2" MPT Plug	25	.16 lb
1000SS190	LL4-T26	3600 PSI	1/2" FPT Plug	25	.18 lb

Comparable rated components must be used together

1/4" MPT NOZZLES (hardened 404 stainless steel)

Ideal for one nozzle applications and quick exchange is not needed

- Spray angles range from high impact solid stream 0° to 65° flat spray
- Produce an uniform distribution of small to medium sized drops

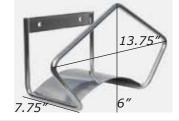


ORIFICE SIZE	o °	5°	15°	25°	40°	50°	65°
1.0	1	1	1	820202501	820204010	1	_
1.5	_	-	_	820202515	_	1	_
2.0	820200020		820201520	820202520	820204020		820206502
3.0	820200003	-	820201530	820202530	820204030	1	820306530
3.5	820200035	_	820201535	820202535	820204035		_
4.0	820300004	820300504	820301540	820302540	820304040	1	820306540
4.5	820400045		820401545	820402545	820404045	ı	820406545
5.0	820500005		820501550	820502550	820504050	I	820506550
5.5	820600055		820601555	820602555	820604055	1	820606555
6.0	820700006		820701560	820702560	820704060	820705060	820706560
6.5	820700065		820701565	820702565	820704065	ı	_
7.0	820800007		820801570	820802570	820804070	ı	_
7.5	1		820801575				_
8.0	820900008		820901580	820902580	820904080	ı	820906508
9.0	-		820901509		820904090	820905090	820906509
10.0	821000010	1	821001510	821002510	821004010	ı	821006510
11.0	1		821001511				_
12.0	821000012	821500512	821001512	821002512	821004012	ı	_
15.0	821000015	821500515	821001515	821002515	821504015	ı	821006515
20.0	821000020	821500520	821501520	821002520	821504020	821500020	821006520
25.0	821500025		821501525	821502525	821004025		_
30.0	821000030	821500530	821601530	821002530	821604030	ı	821006530
35.0	821000035		821001535		_	_	_
40.0	821000040		_	821002540	821004040	_	_
50.0	821000050	_	_	_	821004050	_	
60.0	821000060	821500560	_	821002560	_	_	_

HOSE HANGER (stainless steel)

ORDER #	MATERIAL	DIMENSIONS	WEIGHT
11006	Polished Stainless Steel	13.75" x 6" x 7.75"	2 lb

- Polished stainless steel
- Food grade
- Holds 175 ft of 3/8" hose
- Holds 120 ft of 1/2" hose
- Holds 90 ft of 3/4" hose













ORDER #	COLOR	FITTINGS	LENGTH	WEIGHT
B3V00342	Blue	3/8" MPT x M Swivel	25 ft	4.57 lb
B3V00343	Yellow	3/8" MPT x M Swivel	25 ft	4.57 lb
B3V00348	Green	3/8" MPT x M Swivel	25 ft	4.57 lb
B3V00349	Red	3/8" MPT x M Swivel	25 ft	4.57 lb
B3V00354	Blue	3/8" MPT x M Swivel	50 ft	9.15 lb
B3V00355	Yellow	3/8" MPT x M Swivel	25 ft	9.15 lb
B3V00356	Green	3/8" MPT x M Swivel	50 ft	9.15 lb
B3V00357	Red	3/8" MPT x M Swivel	25 ft	9.15 lb
B3V00377	Blue	3/8" MPT x M Swivel	75 ft	13.75 lb
B3V00378	Yellow	3/8" MPT x M Swivel	75 ft	13.75 lb
B3V00372	Green	3/8" MPT x M Swivel	75 ft	13.75 lb
B3V00373	Red	3/8" MPT x M Swivel	75 ft	13.75 lb
B3V00384	Blue	3/8" MPT x M Swivel	100 ft	18.25 lb
B3V00700	Yellow	3/8" MPT x M Swivel	100 ft	18.25 lb
B3V00387	Green	3/8" MPT x M Swivel	100 ft	18.25 lb
B3V00389	Red	3/8" MPT x M Swivel	100 ft	18.25 lb

 PRESSURE
 TEMP.
 I.D.
 O.D.

 4000 PSI
 -15° F to 250° F
 3/8"
 .693"

- Synthetic rubber abrasion resistant wrapped cover
- Designed for commercial high pressure cleaning applications
- Single wire braided rubber hose
- Black bend guards on each end
- Heat resistant synthetic rubber inner tube

Notes

ST-Index

ST-001 Lances	ST-2 Lance Insulator32
ST-002 Molded Grip Lances 28 & 151	ST-20 Rotating Brushes141
ST-003 Lances	ST-21 Adjustable Rotating Brushes144
ST-004 Nozzle Protectors45	ST-29 Molded Grip Lances30 & 165
ST-007 Molded Grip Lances	'
ST-009 Lance Handles32	ST-230 Safety Relief Valve136
ST-009L Vented Grip Lances 30	ST-261 Unloader Valve132
•	ST-261C Unloader Valve132
ST-10 Nozzle Protectors46	ST-261T Unloader Valve132
ST-10 Float Tank 143	ST-261I Unloader Valves132
ST-11 Float Tank Lid 143	ST-261S Unloader Valve131
ST-11 Nozzle Protector 46 & 165	ST-261SI Unloader Valves131
	ST-264 High Pressure Check Valves137
ST-129 Molded Grip Lances 30	ST-280 Unloader Valve134
ST-154 Dual Lances	ST-280.2 Unloader Valve134
ST-160 Chemical Injector71	ST-291 Unloader Valve134
ST-160M Chemical Injector74	ST-291S Unloader Valve134
ST-160.2 Chemical Injector76	
ST-160.3 Chemical Injector77	ST-2000 Spray Gun17
ST-160.3A Chemical Injector77	ST-2012 Spray Gun17
ST-161 Metering Valve 98	ST-2300 Weep Spray Gun17
ST-161 Metering Valve 98 ST-161 Stop Nut98	ST-2305 Spray Gun18 & 164
ST-164 Chemical Bypass Injector78	ST-2305 Kew Coupler Spray Gun18
ST-164A Chemical Bypass Injector79	ST-2315 Spray Gun19
ST-166 Dual Chemical Injector 80	ST-2605 Spray Gun19
ST-166M Dual Chemical Injector81	ST-2605F Spray Gun19 & 94
ST-167 Chemical Bypass Injector82	ST-2620 Spray Gun20
ST-167M Chemical Bypass Injector83	ST-2620F Spray Gun20 & 94
ST-168 Chemical Bypass Injector84	ST-2620F Spray Gun w/ Lance94
ST-168M Chemical Bypass Injector85	ST-2635 Industrial Spray Gun20
ST-175 Foam Lance 89	ST-2700 Spray Gun21 & 165
ST-176 Foam Lance 91	ST-2715 Spray Gun21
	ST-2720 Spray Gun22
ST-1100 Spray Gun 14	ST-2720F Spray Gun22 & 95
ST-1100 Weep Spray Gun15	ST-2750 Spray Gun22 & 150
ST-1200B Wash Down Spray Gun15	
ST-1200S Wash Down Gun15 & 164	ST-31 & ST-31R Chemical Strainers140
	ST-32 Chemical Strainer98 & 140
ST-1500 Spray Gun15	ST-33 Inlet Water Strainers140
ST-1500C Spray Gun16	ST-35 & ST-35R Suction Strainers 140
ST-1500H Spray Gun16	ST-36 Sludge Pump144
ST-1500 Stainless Steel Spray Gun16	
ST-1500 Weep Spray Gun 16	

ST-Index

ST-301 Swivel Couplings121	ST-505 Flow Switch 129 & 155
ST-310 Swivel Couplings122	ST-510 Soft Wash Spray Gun 24
ST-311 Swivel Coupling122	ST-550 Foot Actuated Valve 155
ST-320 Elbow Swivels122	ST-555 Sandblaster 146
ST-321 90° Elbow Swivels123	ST-559 Turbo Nozzle 53 & 152
ST-322 Elbow Swivels123	
ST-330 Adjustable Nozzle Holders 46	ST-6 Flow Switch 130
ST-340 Swivels123	ST-60 Chemical Injectors 141
	ST-61 Metering Valve
ST-357 Turbo Nozzle	ST-62 Adjustable Chemical Injector141
ST-357 Twin Turbo Nozzle Lances 34	ST-64 Upstream Chem. Injectors 142
ST-358 SS Turbo Nozzle 49 & 159	ST-66 Dual Metering Valve
51 550 55 Tarbo Nozzie 15 & 155	31 00 Dual Metering valve 130
ST-3100 Coupling & Plugs 97	ST-601 Spray Gun 13
ST-3225 Inline Spray Gun21 & 95	ST-601C Spray Gun 13
ST-3240 Hydro-Ex Spray Gun23 & 157	ST-601 Weep Spray Gun13
ST-3300 Spray Gun 23	
ST-3500 Spray Gun 23 & 157	ST-7 Flow Switch 130
ST-3600 Lances 31 & 151	ST-7.1 Pressure Switch 130
ST-3600 Spray Gun21, 150 & 157	ST-72 Foam Lance 92
	ST-72F Foam Lance
ST-40 Screw Couplings 124 & 152	ST-73 Foamer88
ST-41 Screw Nipples 125 & 152	ST-73H Foamer88
ST-44 Swivel Screw Couplings125	ST-75 Foam Nozzle88
ST-49 Rotating Sewer Nozzles .111 & 155	ST-75S Foam Nozzle89
ST-415 Turbo Nozzle 47	ST-75 Long Range Foam Nozzle90
ST-4000 Steam Gun	ST-76 Foam Blaster91
ST-456 Turbo Nozzle 50	ST-78 Fogging Nozzle100
ST-456 Twin Turbo Nozzle Lances 35	
ST-457 Turbo Nozzle	ST-740 Screw Couplings126 & 153
ST-457H Turbo Nozzle51 & 160	ST-741 Screw Nipples126 & 153
ST-457 Twin Turbo Nozzle Lances 35	ST-8 Float Valve143
ST-458 Turbo Nozzle 52	ST-83 Fogger100
ST-458 Hydro-Ex Turbo Noz 52 & 160	ST-85 Push/Pull Lances34
ST-458H Turbo Nozzle 53 & 161	ST-810 Spray Gun14
3. 133.1 14.133 113221311111111111113 6 1231	ST-810 P.O.M. Spray Gun14
ST-5 Flow Switches129	ST-810 Weep Spray Gun14
ST-51N Adjustable Nozzle54	ST-860D Steam Gun25
ST-52 Pressure Regulator 55	ST-9 & ST-9H Vented Lance Grips 31
ST-53 Dual Lances	51 5 & 51 511 vented Lance Onps 51
ST-53.2 Dual Lance	
ST-54 Dual Lances	
ST-54.2 Dual Lance	
ST-55 Sandblasting Kit146	
JI JJ Janubiasung Nit140	



ST-56 Roll-Over Nozzle......55 ST-58 Change-Over Valve.....55



With over 55 years of experience, Suttner America is one of the worldwide leading manufacturers of high quality products for the cleaning industry.

Address:

14864 West Ridge Ln. Dubuque, IA 52003

Phone:

(563) 556.3212 (800) 831.0660

Fax:

(563) 556.3038 (800) 821.0660

Email:

sales@suttner.com

Web:

www.suttner.com

Version #7002021